

ATTACHMENTS

Ordinary Council Meeting – 23 November 2022

7.1(1)	Minutes Ordinary Council Meeting – 26 October 2022
8.1(1)	Minutes Bushfire Advisory Committee Meeting – 10 November 2022
9.1.1(1)	Location Map Land List 939
9.1.1(2)	Officer Response to DPLH and Lost 9369
9.2.1(1)	Schedule of Accounts Paid
9.2.2(1)	Monthly Financial Report – October 2022



MINUTES OF ORDINARY MEETING OF COUNCIL

held on

Wednesday 26 October 2022

Commencing at 5.00pm

Shire of Donnybrook Balingup Council Chamber, Donnybrook

Ben Rose

Chief Executive Officer

4 November 2022

TABLE OF CONTENTS

1	DECL	_ARATION OF OPENING / ANNOUNCEMENT OF VISITORS	4
2	ATTEN	NDANCE	4
	2.1	APOLOGIES	5
	2.2	APPROVED LEAVE OF ABSENCE	5
	2.3	APPLICATION FOR A LEAVE OF ABSENCE	5
3	ANNO	UNCEMENTS FROM PRESIDING MEMBER	5
4	DECL	ARATION OF INTEREST	5
5	PUBLI	IC QUESTION TIME	7
	5.1	RESPONSES TO PREVIOUS PUBLIC QUESTIONS TAKEN ON NOTICE	CE.7
	5.2	PUBLIC QUESTION TIME	9
6	PRES	ENTATIONS	13
	6.1	PETITIONS	13
	6.2	PRESENTATIONS	13
	6.3	DEPUTATIONS	13
7	CONF	TRMATION OF MINUTES	14
	7.1	ORDINARY MEETING OF COUNCIL – 28 SEPTEMBER 2022	14
8	REPO	RTS OF COMMITTEES	15
9	REPO	RTS OF OFFICERS	16
	9.1	DIRECTOR OPERATIONS	16
		9.1.1 APPLICATION FOR DEVELOPMENT APPROVAL - PROPO	SED
		PUBLIC ARTWORK INSTALLATION - DONNYBROOK TO	NWC
		CENTRE ABLUTIONS	16
	9.2	DIRECTOR CORPORATE AND COMMUNITY	26
		9.2.1 ACCOUNTS FOR PAYMENT	26
		9.2.2 MONTHLY FINANCIAL REPORT – AUGUST 2022	26
		9.2.3 MONTHLY FINANCIAL REPORT – SEPTEMBER 2022	26
		9.2.4 BUDGET AMENDMENT REQUESTS - BUDGET 2022/2023	27
	9.3	CHIEF EXECUTIVE OFFICER	36
10	ELEC	TED MEMBER MOTIONS OF WHICH PREVIOUS NOTICE HAS BEEN	
	GIVEN	V	36
11	NEW E	BUSINESS OF AN URGENT NATURE INTRODUCED BY DECISION OF	:
	THE M	MEETING	36
12	MEET	INGS CLOSED TO THE PUBLIC	36

36	SED	V RE CLO	TING MA	CH THE M	R WHIC	MATTERS	12 1	
							12.1	
BITUMINOUS	OF	SUPPLY	ITIAL -	CONFID	293 –	12.1.1 RFQ		
36)22-23	JCTS 20	PROD		
ROCUREMENT	CT PF	RK PROJE	HELL PA	L-VCMI	DENTIA	12.1.2 CONF		
						36		
E PUBLIC37	MAD	AT MAY BE	ONS THA	FRESOLU	DING OF	PUBLIC REA	12.2	
38						JRE	CLOS	13

SHIRE OF DONNYBROOK BALINGUP MINUTES OF ORDINARY COUNCIL MEETING

Held at the Council Chambers Wednesday, 26 October 2022 at 5.00pm

1 DECLARATION OF OPENING / ANNOUNCEMENT OF VISITORS

Shire President - Acknowledgment of Country

The Shire President acknowledged the traditional custodians of the land, the Wardandi People of the Noongar Nation, paying respects to Elders, past, present and emerging.

The Shire President declared the meeting open at 5:00 pm and welcomed the public gallery.

The Shire President advised that the meeting is being live streamed and recorded in accordance with Council Policy EM/CP-2. The Shire President further stated the following:

"This meeting is being livestreamed and digitally recorded in accordance with Council Policy."

"Members of the public are reminded that no other visual or audio recording of this meeting by any other means is allowed without the permission of the chairperson."

"Whilst every endeavour has been made to only record those who are actively participating in the meeting, loud comments or noises from the gallery may be picked up on the recording."

2 ATTENDANCE

MEMBERS PRESENT

COUNCILLORS	STAFF
Cr Leanne Wringe (President)	Ben Rose – Chief Executive Officer
Cr Lisa Glover (Deputy President)	Steve Potter – Director Operations
Cr Shane Atherton	Kim Dolzadelli – Director Corporate and Community
Cr Peter Gubler	Archana Arun – Admin Officer Executive Services
Cr Phil Jones	Shawn Lombard – Principal Project Manager
Cr Fred Mills	
Cr Chaz Newman	
Cr Chris Smith	

PUBLIC GALLERY

Three members of the public were in attendance.

2.1 APOLOGIES

Cr Massey.

2.2 APPROVED LEAVE OF ABSENCE

Nil.

2.3 APPLICATION FOR A LEAVE OF ABSENCE

Nil.

3 ANNOUNCEMENTS FROM PRESIDING MEMBER

PRESIDENT'S DIARY - OCTOBER 2022 OCM

29 September 2022	2022/23 Budget Presentation (hosted by DBCCI)
02 October 2022	WALGA Conference
03 October 2022	WALGA Conference
04 October 2022	WALGA Conference
05 October 2022	Meeting - Balingup Progress Association
10 October 2022	Meeting – Resident, J. Small
12 October 2022	National Economic Development Conference
13 October 2022	National Economic Development Conference
14 October 2022	National Economic Development Conference
17 October 2022	Meeting – Shire of Blayney
18 October 2022	Meeting – Shire of Cowra
18 October 2022	Meeting – Shire of Weddin
25 October 2022	DWER – Online information session.
26 October 2022	Mentornet training
26 October 2022	Citizenship Ceremony
26 October 2022	Ordinary Council Meeting

4 DECLARATION OF INTEREST

Division 6: Sub-Division 1 of the *Local Government Act 1995*. Care should be taken by all Councillors to ensure that a financial/impartiality interest is declared and that they refrain from voting on any matter, which is considered to come within the ambit of the Act.

Cr Wringe has declared an Impartiality Interest in item 9.1.1 Application for Development Approval – Proposed Public Artwork Installation – Donnybrook Town Centre Ablutions as she is a member of the Donnybrook Town Team.

Cr Gubler has declared an Impartiality Interest in item 12.1.2 Confidential – VC Mitchell Park Project Procurement as his business has done some work with members of the Donnybrook Football Club.

Cr Glover has declared a Proximity Interest in item 12.1.2 Confidential – VC Mitchell Park Project Procurement as she is a part owner of a property adjoining the VC Mitchell Park site (Emerald Street).

Cr Glover has declared a Financial Interest in item 12.1.2 Confidential – VC Mitchell Park Project Procurement as the above mentioned property is an investment property.

Cr Glover has declared an Indirect Financial Interest in item 12.1.2 Confidential – VC Mitchell Park Project Procurement as her partner is a joint owner of the above-mentioned property.

Cr Glover has declared an Impartiality interest in item 12.1.2 Confidential – VC Mitchell Park Project Procurement as she is a Member of the Tennis Club.

Cr Glover has declared an Impartiality Interest in item 12.1.2 Confidential – VC Mitchell Park Project Procurement t as family members are members of the Donnybrook Tennis Club.

Cr Glover has declared an Impartiality Interest in item 12.1.2 Confidential – VC Mitchell Park Project Procurement as she is a Member of the Ladies Hockey Club.

Cr Glover has declared an Impartiality Interest in item 12.1.2 Confidential – VC Mitchell Park Project Procurement as a family member is a member of the Preston Thunder Football Club.

Cr Glover has declared an Impartiality Interest in item 12.1.2 Confidential – VC Mitchell Park Project Procurement as she is a Volunteer (processing Kidsport Applications) for Donnybrook Football Club.

Cr Glover has declared an Impartiality Interest in item 12.1.2 Confidential – VC Mitchell Park Project Procurement as a family member is a member of the Donnybrook Netball Association.

Cr Glover has declared an Impartiality Interest in item 12.1.2 Confidential – VC Mitchell Park Project Procurement as a family member is a member of the Donnybrook Basketball Association.

Cr Shane Atherton has declared an Impartiality Interest in item 12.1.2 Confidential – VC Mitchell Park Project Procurement as he is a life member of the Donnybrook Football Club.

5 PUBLIC QUESTION TIME

5.1 RESPONSES TO PREVIOUS PUBLIC QUESTIONS TAKEN ON NOTICE

Question: Simon McInnes

Does the CEO have the contact details of all the individuals who downloaded the EOI as required by policy FINCP-4-PURCHASING?

Response

Policy FIN/CP-4 Purchasing did not apply to the EOI process.

Question: Simon McInnes

How were any non-compliant tenders for the VC Mitchell Park Project recorded and are they available for public viewing?

Response

They were recorded in the Shire's recording keeping system. Full tender documentation (for any tender) is not available for public viewing as it includes commercial-in-confidence information from third parties (i.e. private businesses who lodge the tender).

Question: Simon McInnes

Could you please clarify what date tenders were received for the VC Mitchell Park project and also clarify the time the expression of interest was received?

Response

One EOI was lodged in the Shire's tender portal, by mistake by the submitter, at 12.35pm on 12 July 2022. The 'tender opening' time and date was 3pm on 13 July 2022. EOI 1 was received at 7.27am on 13 July 2022 and EOI 2 was received at 3.21pm on 13 July 2022.

Question: Simon McInnes

Is the VC Mitchell Park project EOI bound by Shire Policy FINCP-4-PURCHASING?

Response

No.

Question: Simon McInnes

Please list all the current project team members for the VC Mitchell Park project and their role on the project team?

Response

The Project Team, currently, is made up of Shire staff and one Project Management Consultancy (Shape Management).

Question: Simon McInnes

Could you please explain the processes for consultation and due diligence regarding the proposed contract with Perkins Builders for the VC Mitchell Park project. How will the Shire and Perkins avoid a conflict of interest? What checks and balances are in place? Will the minutes of all meetings between the Shire and Perkins be available on the web site?

Response

Processes (including consultation, due diligence and 'checks and balances') regarding the potential contract between the Shire and Perkins builders are principally guided by the Local Government (Functions and General) Regulations, supplemented with advice from WALGA, the Department of Local Government, Sport and Culture (the Department), professional project management input, and advice and assistance from nearby (much larger) local governments.

Conflicts of interest are managed through conflict disclosure obligations and processes under the Local Government Act.

Meeting minutes / notes between the Shire and Perkins Builders will not be published on the Shire's website (or elsewhere).

Question: Simon McInnes

Why is the condition of the roads being kept secret from the rate payers?

Response

The condition of the Shire's roads is not a 'secret'. Regarding access to asset condition reports undertaken by a third party, the Shire is seeking advice as to the ability to make those reports publicly accessible.

Question: Simon McInnes

When will the results of the internal audit be published and will it be available to the public?

Response

This will be a matter for the Audit and Risk Management Committee to provide a recommendation to the Council.

Question: Simon McInnes

The reduction of capital works is \$225,821. This is a very specific amount. Where will these cuts to the maintenance be made on top of the \$500,000 that already hasn't been spent in this from last year?

Response

On the presumption that the question relates to the recommended capital expenditure reduction in the Long Term Financial Plan – then any budgeted reduction (or increase) as compared to the Long Term Financial Plan will be considered as part of the budget deliberation and decision making for each future financial year Annual Budget.

5.2 PUBLIC QUESTION TIME

Question: Mr Shane Sercombe

What are the remaining steps for the VC Mitchell project?

CEO Response

The Council will need to consider contract documentation with its preferred development partner, Perkins Builders. Once that decision is made, likely in the next month or so, contract documentation will be finalised and then works can commence.

Question: Mr Shane Sercombe

Has the Shire's requests to raise a \$3 million loan been approved by WA Treasury?

CEO Response

The Shire hasn't made an application in the 2022-23 financial year.

Question: Mr Simon McInnes

Can you please explain why my name was recorded in the Minutes as asking certain questions last month, when I advised I was asking those questions on behalf of another organisation?

CEO Response

The Shire's Meeting Procedures Local Law and the Local Government (Administration) Regulations provide guidance on Meeting Minutes and public question time procedures. In accordance with this legislation, it is most appropriate that the person who asked the question at the meeting is recorded in the Minutes as the person who asked the question (not the person/organisation who asked another person to ask the question).

Question: Mr Simon McInnes

Well then, I would have asked those questions on behalf of DBRAA then. Is that correct?

CEO Response

Whether a person asks a question on behalf of another person or organisation is not really of any relevance – the actual question is what is important.

Question: Mr Simon McInnes

Is there a lease fee for the Goods Shed (Park Café) payable this year?

CEO Response

Question taken on notice.

Question: Mr John Bailey

The asset renewal is at half a percent of total, which you've got down to \$28,542. The word provisional is temporary. Now that asset renewal should be a lot higher than that. When will Council give the true figures to other people?

CEO Response

You have asked this question previously and, again, I have responded to you on email earlier today.

Question: Mr John Bailey

Will the Shire President and Council provide the community with accurate figures, costs and how these costs will be met so that the community can make a final decision before the Council make a final decision? Will these features be given to the community before this Council makes the final decision?

CEO Response

I have responded to you via email earlier today on this question.

Question: Mr Shane Sercombe

Has the Shire entered a financial assistance agreement with the State Government for the \$5.75 million remaining from the \$6 million VC Mitchell Park grant?

CEO Response

No.

Question: Mr Shane Sercombe

I am just seeking clarity if the \$3 million loan has been secured yet?

Shire President Response

There has not been an application for the \$3 million loan in the 2022-23 year.

Question: Mr Shane Sercombe

Under the Local Government Act, is the Council able to approve a contract over \$9 million without a tender process?

CEO Response

No.

Question: Mr Simon McInnes

I have noticed that the Shire pays electricity bills for various buildings/sites (e.g. Park Café) – can you explain if these costs are reimbursed?

CEO Response

Yes, they are reimbursed.

Question: Mr Simon McInnes

Does the Shire pay GST on the electricity bill?

Director Corporate and Community Response

Yes. The net impact on the Shire is \$0.

Question: Mr John Bailey

Have or will Council release all relevant facts on the VC Mitchell Park development prior to the community prior to this Council making a final decision?

CEO Response

Neither the Shire President or I can answer that question on behalf of the Council – there would have to be a resolution of the Council first.

Question: Mr John Bailey

Madame President, will you release the relevant facts?

Shire President Response

We have undertaken community consultation. The long term financial plan contains the information that you are after. It will come to Council as a decision to be made and all the facts will actually be through the Council.

Question: Mr Shane Sercombe

Regarding the \$6 million VC Mitchell Park grant - has the Department of Local Government, Sport and Culture ever indicated that the current project scope may no longer meet their requirements for final funding approval?

Shire President Response

No.

Question: Mr Shane Sercombe

Based on the most current information, what is the likelihood of the project going ahead in its current form?

Shire President Response

Likely.

Question: Mr Shane Sercombe

Has the Office of Auditor General's interim audit report for the 21-22 financial year been received yet?

Shire President Response

I believe that's coming to the Audit and Risk Management Committee Meeting at our next meeting.

Question: Mr Shane Sercombe

Why has the Audit and Risk Committee not met for nearly nine months when the Council policy requires it meet every three months?

CEO Response

There hasn't been a need for the Committee to meet. The point of bringing a Committee together (with external members and Councillors) for the sake of having a meeting with no agenda items is a fairly futile exercise.

Question: Mr Shane Sercombe

Why would the Policy state that you need quarterly audit meetings in that case?

CEO Response

The Terms of Reference are not an exacting guide to what absolutely must be done. I don't see any benefit in bringing together a group of people to have a meeting to tick a box when there's no agenda items to actually consider.

Question: Mr Shane Sercombe

How many views did last month's OCM live stream get on YouTube?

CEO Response

Question taken on notice.

Question: Mr Simon McInnes

I believe there should be an item on the internal audit program to go to the Audit and Risk Management Committee - so when will the Audit and Risk Management Committee be meeting?

CEO Response

The Audit Risk Management Committee meeting will meet when the Chair of that Committee convenes the meeting.

Question: Mr Simon McInnes

About 10 years ago, there was a debate in the Council about whether Councillors should remove their ties for the December meeting. I was just wondering about the dress code for Councillors?

CEO Response

Councillor's professional standards are covered in the Code of Conduct.

6 PRESENTATIONS 6.1 PETITIONS Nil. 6.2 PRESENTATIONS Nil. 6.3 DEPUTATIONS

PROPOSED MOTION

Nil.

That item 7.1 – Confirmation of Minutes Ordinary Meeting of Council 28 September 2022 be removed from En-Bloc.

COUNCIL RESOLUTION 132/22

Moved: Cr Glover Seconded: Cr Gubler

That item 7.1 – Confirmation of Minutes Ordinary Meeting of Council 28 September 2022 be removed from En-Bloc.

CARRIED 8/0

For: Cr Wringe, Cr Glover, Cr Atherton, Cr Gubler, Cr Jones, Cr Mills, Cr Newman

and Cr Smith

Against: Nil

ADOPTION BY EXCEPTION

COUNCIL RESOLUTION 133/22

Moved: Cr Jones Seconded: Cr Mills

That the following items be adopted 'en bloc':

9.2.2 Monthly Financial Report – August 2022

9.2.3 Monthly Financial Report - September 2022

CARRIED 8/0

For: Cr Wringe, Cr Glover, Cr Atherton, Cr Gubler, Cr Jones, Cr Mills, Cr Newman

and Cr Smith

Against: Nil

7 CONFIRMATION OF MINUTES

7.1 ORDINARY MEETING OF COUNCIL – 28 SEPTEMBER 2022

Minutes of the Ordinary Meeting of Council held 28 September 2022 are attached (attachment 7.1(1)).

EXECUTIVE RECOMMENDATION

That the Minutes from the Ordinary Meeting of Council held 28 September 2022 be confirmed as a true and accurate record.

Moved: Cr Glover Seconded: Cr Gubler

That the Minutes from the Ordinary Meeting of Council held 28 September 2022 be confirmed as a true and accurate record.

Foreshadowed/Alternate motion: Cr Glover

Moved Cr Glover Seconded Cr Gubler

That the Minutes from the Ordinary Meeting of Council held 28 September 2022 be confirmed as a true and accurate record, subject to the questions from Mr McInnes

asked on behalf of the Donnybrook Balingup Residents and Ratepayers Association being recognised as asked by Mr McInnes on behalf of that Association.

LOST 4/5 (CASTING VOTE APPLIED)

For: Cr Glover, Cr Gubler, Cr Jones, Cr Mills,

Against: Cr Wringe, Cr Atherton Cr Newman and Cr Smith

COUNCIL RESOLUTION 134/22

Moved: Cr Glover Seconded: Cr Gubler

That the Minutes from the Ordinary Meeting of Council held 28 September 2022 be confirmed as a true and accurate record.

CARRIED 5/3

For: Cr Wringe, Cr Atherton, Cr Jones, Cr Newman and Cr Smith

Against: Cr Glover, Cr Mills, Cr Gubler

8 REPORTS OF COMMITTEES

Nil.

9 REPORTS OF OFFICERS

9.1 DIRECTOR OPERATIONS

9.1.1 APPLICATION FOR DEVELOPMENT APPROVAL – PROPOSED PUBLIC ARTWORK INSTALLATION - DONNYBROOK TOWN CENTRE ABLUTIONS

Location	South Western Highway, Donnybrook (Donnybrook Main	
	Street)	
Applicant	Community Resource Centre / Donnybrook Town Team	
File Reference	A4013	
Author	Kira Strange – Principal Planner	
Responsible Officer	Steve Potter – Director Operations	
Attachments	9.1.1(1) - Location Plan 9.1.1(2) - Elevation 9.1.1(3) - Artwork Technical Drawings 9.1.1(4) - Sponsor Signage 9.1.1(5) - Accompanying Information 9.1.1(6) - Support Letter from RAC 9.1.1(7) - Applicant Consultation Results 9.1.1(8) - Heritage Advice from DPLH	
Voting Requirements	Simple majority	

Recommendation

That Council:

1. Pursuant to Schedule 2, Part 9, Clause 68 of the *Planning and Development* (Local Planning Schemes) Regulations 2015, approves the Application for Development Approval for the installation of artwork on the Donnybrook main street ablutions subject to the following:

Conditions:

- a) The layout and size, design and location of the works permitted must generally accord with the endorsed plan(s) as per Attachments 9.1.1(1) to 9.1.1(5), including any notations, and must not be altered or modified without the further written consent of the Shire;
- b) The method of fixing artwork to the building is to be approved by the Shire prior to installation and installed to the satisfaction of the Chief Executive Officer.
- c) The applicant is to liaise with the Shire to ensure suitable safety and operational measures are put in place during the time of installation

including (but not limited to) signage, fencing and public notification of potential temporary closure of toilets.

d) The Shire and the Community Resource Centre, are to enter into a Memorandum of Understanding within 90 days of this approval, outlining responsibilities with regard to future public artwork installations including but not limited to: governance, insurance, maintenance requirements and other relevant measures.

Advice Notes:

- a) If the development the subject of this approval is not substantially commenced within a period of 2 years, the approval will lapse and be of no further effect.
- b) Where an approval has so lapsed, no development must be carried out without the further approval of the local government having first been sought or obtained.
- c) If an applicant or owner is aggrieved by this determination there is a right of review by the State Administrative Tribunal in accordance with Part 14 of the *Planning and Development Act 2005*. An application must be made within 28 days of the determination.
- Authorises the Chief Executive Officer to liaise with the CRC to prepare and execute a Memorandum of Understanding in accordance with Point 1(d) of this resolution; and
- 3. Instructs the Chief Executive Officer to advise the Heritage Council of Council's resolution and the determination of the development application.

STRATEGIC ALIGNMENT

The following outcome from the Council Plan relate to this proposal:

Outcome 6.3 Create vibrant, attractive and welcoming towns.

Priority Project 6.3.2 Support community groups to design and implement

townscape works in Donnybrook, Balingup and Kirup.

EXECUTIVE SUMMARY

The Shire has received an Application for Development Approval from the Donnybrook Community Resource Centre (CRC), on behalf of the Donnybrook Town Team (DTT), to install a multi-panelled public art piece on the ablution facility within the Donnybrook Railway Precinct in the Donnybrook town centre.

The installation will form part of an overall art trail within the townsite referred to as the 'ArtBeat Trail', that is being developed by the Donnybrook Town Team.

It is recommended that Council approves the proposal, subject to conditions.

BACKGROUND

The Shire has received an Application for Development Approval for the installation of a multi-panelled art piece on the external walls of the existing ablution facility located on the main street of the Donnybrook townsite.



Figure 1 – Location of proposed art installation depicted in red.

The ablution facility is located within Reserve 47815 which is identified as a local reserve for public purposes under the *Shire of Donnybrook Balingup Local Planning Scheme No.* 7 (LPS7). Reserve 47815 is Crown land with a management order issued to the Shire for the purposes of 'Tourism'.

The ablution facility is within the 'Donnybrook Railway Precinct' which is a registered place on the State Heritage Register and is listed on the Shire's *Municipal Heritage Inventory 2013*.

The proposed art installation measures approximately 2.25 metres high by 9.5 metres wide, over four panels. In addition, two A1 sponsor signs will be placed at each of the two entrances to the ablutions. The artwork will be painted on panels which will be fixed to

the north-eastern exterior walls of ablution facility. The DTT has engaged a Perth based arts educator to provide guidance and direction for the proposed "community inspired, community created" artwork.

The DTT has advised the proposed concept has involved the input of approximately 250 residents in response to the question: "What do you love about living in Donnybrook?"

This resulted in a 'mood board' being created and the identification of 'key themes' for the artwork including:

- Flora
- Fauna
- Landscape
- River
- Great Community Spirit
- Country life
- Friendly
- Rail Heritage

FINANCIAL IMPLICATIONS

Council will need to consider any financial implications associated with the preparation of a Memorandum of Understanding (MOU) and any associated insurance and ongoing maintenance requirements, however these are expected to be relatively minor.

POLICY COMPLIANCE

The proposed development has been assessed against the relevant provisions of:

- 1. Local Planning Policy 9.19: Memorial and Public Art (LPP 9.19);
- 2. State Planning Policy 3.5: Historic Heritage Conservation (SPP 3.5).

Local Planning Policy 9.19: Memorial and Public Art

LPP 9.19 provides general guidelines for development of memorials and public art which have been assessed below:

LPP 9.19 Requirement	Proposal	Officer Comment
Cl. 6.1 Location		
The location of the artwork must be justified, must be consistent with Council plans and must not jeopardise the existing use of the site.	Multi-panelled art piece fixed to the north-east exterior wall of the public ablution facility on the main street of Donnybrook.	Complies. The art installation is proposed by a community group and will not jeopardise use of the ablution facility.
Cl. 6.2 Type		

The proposal must represent broad community interest and be mindful of future generations. Public art is to be at the discretion of Council or a delegated Committee / Officer.	DTT have advised that the artwork fundamentally is "from the community, for the community, by the community".	Complies. The DTT have demonstrated that the proposal has community support. The proposal considers broad themes of the Donnybrook town and has regard to future generations.
Cl. 6.3 Design		
The proposal must be of significance to present and future generations, should be complementary to the surrounding area and should contribute to the public domain.	The proposed artwork broadly reflects the physical layout of Donnybrook.	Complies. The themes within the artwork are consistent with the history of Donnybrook such as the rail and the native flora and fauna.

State Planning Policy 3.5: Historic Heritage Conservation

SPP 3.5 sets out the principles of sound and responsible planning for conservation and protection of WA's historic heritage. The relevant provisions of SPP 3.5 have been assessed accordingly:

SPP 3.5 Requirement	Proposal	Officer Comment
Cl. 6.6. Development	The proposed artwork	Complies.
control principles	represents a number of	The proposal will not
Development within a	historical Donnybrook items	negatively impact the
heritage area should	and loosely represents the	Railway Precinct. The
respect and complement	layout of the town.	artwork refers to the
the heritage significance of		heritage values of the area
the area.		(rail) whilst also connecting
		the area to present
		considerations including the
		layout of the townsite.

STATUTORY COMPLIANCE

The proposed development has been assessed against the relevant provisions of LPS7, the *Planning and Development (Local Planning Schemes) Regulations 2015* (LPS Regs) and the requirements of the *Heritage Act 2018*.

Local Planning Scheme No. 7

Part 2 – Reserves

Clause 2.4 of LPS7 outlines that a person must not use, commence or carry out development on a Local Reserve without first having obtained development approval

which is to be assessed against the matters in clause 67 of the *Planning and Development* (Local Planning Schemes) Regulations 2015 (LPS Regs). In addition, development should be consistent with the intended purpose of the Reserve. The art installation is considered consistent with the intent of the reserve for public purposes, and therefore complies with Part 2 of LPS7.

Part 4 – General Development Requirements

The relevant general development requirements of LPS7 have been assessed accordingly and summarised in the below table.

LPS7 Requirement	Proposal	Officer Comment
Cl. 4.17 General	Multi-panelled art piece	Complies.
appearance of buildings	fixed to the north-east	The proposed scale,
and preservation of	exterior wall of the public	dimensions and materials,
amenity	ablution facility on the main	when appropriately
	street of Donnybrook.	maintained, will have a
		positive impact on the
		amenity of the area.
Cl. 4.42 Bushfire hazard	The proposal is located	Not applicable.
and fire management	within a designated	The proposal is not
plans	bushfire prone area.	considered applicable to
		the provisions of bushfire
		management as it does not
		change the existing
		bushfire status.

Planning and Development (Local Planning Schemes) Regulations 2015

Schedule 2, Part 9, Clause 67: Consideration of application by local government

Schedule 2, Part 9, Clause 67 (2) outlines the matters to be considered by a local government when assessing an Application for Development Approval. The relevant matters have been assessed as follows:

LPS Regs Requirement	Proposal	Officer Comment
Cl. (I) the effect of the proposal on the cultural heritage significance of the area in which the development is located	The proposal is within a State Registered Place – the Donnybrook Railway Precinct	Complies. The proposed artwork as installed on the ablution facility will not negatively impact the heritage significance of the area. The draft artwork has been created taking into consideration the heritage significance of the area as well as the current features of the town.
Cl. (n)(iii) social impacts of the development	The proposed artwork is being coordinated by the	Complies.

LPS Regs Requirement	Proposal	Officer Comment
	Donnybrook Town Team and will be created by community members with the assistance of an artist.	The creation of this artwork will hold its own social benefits due to the significant input from the community.
Cl. (zb) any other planning consideration the local government considers appropriate	The ablution facility where the art will be installed is a Shire facility.	Complies in part. Consideration needs to be given to the technical elements of the proposal including the installation, ongoing maintenance, insurance and liability requirements. An MOU will need to be developed to clarify this.

Heritage Act 2018

The proposed development is also located within the 'Donnybrook Railway Precinct' which is within the Shire's *Municipal Heritage Inventory 2013* and listed on the *State Register of Heritage Places*.

As outlined in the Register of Heritage Places – Permanent Entry documentation, the 'Donnybrook Railway Precinct' is a historic precinct which became the catalyst for the development of the Donnybrook township and district as a major centre in the apple industry in the South West. The place is a good example of a collection of railway buildings that form part of the significant townscape.

The ablutions facility was constructed in the early 2000s in the style of the heritage buildings of the railway precinct, however does not have any heritage significance in isolation. Notwithstanding this, as required under the *Heritage Act 2018*, the proposal has been referred to the Department of Planning, Lands and Heritage (DPLH) for comment on behalf of the Heritage Council of Western Australia, due to location of the proposed development with a State Registered precinct.

DPLH supported the proposal and has provided the following comments:

- The place is a good example of a collection of railway buildings that forms part of a significant townscape, which includes the Donnybrook Hotel and the Post Office.
- Although the WC block sits within the registered curtilage, it is a contemporary structure and of no heritage significance.
- The mural is related to the railway theme of the precinct, is fully reversible and will benefit the community.

CONSULTATION

As outlined above, the application was referred to the DPLH which indicated its support for the proposal. Under the *Heritage Act 2018*, the Shire is required to advise the DPLH / Heritage Council of the outcome of the development application.

In addition, under LPP 9.19, advertising of community artwork proposals is to be undertaken to gauge the level of support from the community. The applicant has conducted two separate consultation processes with substantial input being received from the community (Attachment 9.1.1(7)). The vast majority of the responses received were in support. Shire officers consider the extensive level of consultation undertaken by the DTT adequately satisfies the consultation requirement under the policy and therefore no additional advertising / consultation has been undertaken by the Shire.

OFFICER COMMENT/CONCLUSION

Shire officers are in support of the proposal and commend the CRC/DTT for being proactive in activating the Donnybrook town centre through the proposed art installation.

Whilst there are few details that may need to be worked out to plan for the installation process, it is considered that these matters can be addressed through ongoing collaboration and cooperation between the DTT and the Shire.

Longer term, it is considered that the Shire and the DTT/CRC would both benefit from the development of a Memorandum of Understanding (MoU) to clarify roles and responsibilities with regards to future public artworks including the proposed piece. It is understood that this proposal is the first of a number of public art pieces that the group is proposing for the Donnybrook townsite and a MoU will ensure all issues regarding insurances, liability, responsibility, care and maintenance are appropriately delineated and managed.

In reviewing the application for the community art installation, Shire Officers have determined that the technical elements of the proposal comply with the relevant Planning framework subject to appropriate conditions of approval being imposed.

It is noted that in considering the nature of the artwork itself, this is ultimately a subjective judgement that is unique to each individual. Notwithstanding, officers consider that the DTT has demonstrated strong community input and support in the artwork's design. The process undertaken has brought the community together and has resulted in a piece which is locally relevant and has significant meaning, whilst beautifying a facility in the centre of Donnybrook. It is therefore recommended that Council support the proposed art installation as per the Officers' recommendation.

COUNCIL RESOLUTION 135/22

Moved: Cr Mills Seconded: Cr Jones

That Council:

1. Pursuant to Schedule 2, Part 9, Clause 68 of the *Planning and Development* (Local Planning Schemes) Regulations 2015, approves the Application for Development Approval for the installation of artwork on the Donnybrook main street ablutions subject to the following:

Conditions:

- a) The layout and size, design and location of the works permitted must generally accord with the endorsed plan(s) as per Attachments 9.1.1(1) to 9.1.1(5), including any notations, and must not be altered or modified without the further written consent of the Shire;
- b) The method of fixing artwork to the building is to be approved by the Shire prior to installation and installed to the satisfaction of the Chief Executive Officer.
- c) The applicant is to liaise with the Shire to ensure suitable safety and operational measures are put in place during the time of installation including (but not limited to) signage, fencing and public notification of potential temporary closure of toilets.
- d) The Shire and the Community Resource Centre, are to enter into a Memorandum of Understanding within 90 days of this approval, outlining responsibilities with regard to future public artwork installations including but not limited to: governance, insurance, maintenance requirements and other relevant measures.

Advice Notes:

- a) If the development the subject of this approval is not substantially commenced within a period of 2 years, the approval will lapse and be of no further effect.
- b) Where an approval has so lapsed, no development must be carried out without the further approval of the local government having first been sought or obtained.
- c) If an applicant or owner is aggrieved by this determination there is a right of review by the State Administrative Tribunal in accordance with

Part 14 of the *Planning and Development Act 2005*. An application must be made within 28 days of the determination.

- 2. Authorises the Chief Executive Officer to liaise with the CRC to prepare and execute a Memorandum of Understanding in accordance with Point 1(d) of this resolution; and
- 3. Instructs the Chief Executive Officer to advise the Heritage Council of Council's resolution and the determination of the development application.

CARRIED 8/0

For: Cr Wringe, Cr Glover, Cr Atherton, Cr Gubler, Cr Jones, Cr Mills, Cr Newman

and Cr Smith

Against: Nil

9.2 DIRECTOR CORPORATE AND COMMUNITY

9.2.1 ACCOUNTS FOR PAYMENT

The Schedule of Accounts Paid under Delegation (No 3.1) is presented for public information (attachment 9.2.1(1)).

9.2.2 MONTHLY FINANCIAL REPORT - AUGUST 2022

The Monthly Financial Report for August 2022 is attached (attachment 9.2.2(1)).

EXECUTIVE RECOMMENDATION

That the monthly financial report for the period ended August 2022 be received.

COUNCIL RESOLUTION 136/22

Moved: Cr Jones Seconded: Cr Mills

That the monthly financial report for the period ended August 2022 be received.

CARRIED 8/0 by En bloc Resolution

For: Cr Wringe, Cr Glover, Cr Atherton, Cr Gubler, Cr Jones, Cr Mills, Cr Newman

and Cr Smith

Against: Nil

9.2.3 MONTHLY FINANCIAL REPORT – SEPTEMBER 2022

The Monthly Financial Report for September 2022 is attached (attachment 9.2.3(1)).

EXECUTIVE RECOMMENDATION

That the monthly financial report for the period ended September 2022 be received.

COUNCIL RESOLUTION 137/22

Moved: Cr Jones Seconded: Cr Mills

That the monthly financial report for the period ended September 2022 be received.

CARRIED 8/0 by En bloc Resolution

For: Cr Wringe, Cr Glover, Cr Atherton, Cr Gubler, Cr Jones, Cr Mills, Cr Newman

and Cr Smith

Against: Nil

9.2.4 BUDGET AMENDMENT REQUESTS - BUDGET 2022/2023

Location	Shire of Donnybrook Balingup
Applicant	Shire of Donnybrook Balingup
File Reference	FNC 04/1
Author	Kim Dolzadelli, Director Corporate and Community
Responsible Manager	Kim Dolzadelli, Director Corporate and Community
Attachments	Nil
Voting Requirements	Absolute Majority

Recommendation

That Council approves the following Budget amendments resulting in a projected closing surplus position of \$60,495:

COA	Job	Description	Account Type	Current Budget	Decrease	Increase	Amended Budget
0584	FE002	REPLACE PHOTOCOPIERS X 3	CAPITAL	\$19,000	-\$7,492		\$11,508
6022	NA	FURNITURE & EQUIPMENT UNDER THRESHOLD	OPERATING	\$13,520	\$0	\$7,492	\$21,012

\$32,520 **-\$7,492** \$7,492 \$32,520

Net Impact

\$0

COA	Job	Description	Account Type	Current Budget	Decrease	Increase	Amended Budget
0272	NA	SALARIES (ADMIN)	OPERATING	\$848,910	-\$36,000		\$812,910
0282	NA	SUPERANNUATION (ADMIN)	OPERATING	\$83,521	-\$5,000		\$78,521
0584	FE001	LIVE STREAMING & IT UPGRADES - COUNCIL CHAMBER	CAPITAL	\$20,000	-\$4,301		\$15,699
0584	FE004	REPLACEMENT OF SERVER AND NETWORK INFRASTRUCTURE	CAPITAL	\$22,000	\$0	\$45,301	\$67,301

31 -\$45,301

Net Impact

\$974,431

\$0

\$974,431

\$45,301

COA	Job	Description	Account Type	Current Budget	Decrease	Increase	Amended Budget
0384	B326	ARGYLE/IRISHTOWN BFB - BUILDING	CAPITAL	\$1,337,221	- \$1,337,221		\$0
0765	NA	GRANTS (CAPITAL) - VBFB ESL ASSETS	NON- OPERATING GRANT	- \$1,146,785	\$1,146,785		\$0
4791	NA	TRANSFER FROM BUILDINGS RESERVE	RESERVE TRANSFER	-\$190,436	\$190,436		\$0
				\$0	\$0	\$0	\$0

Net Impact

\$0

COA	Job	Description	Account Type	Current Budget	Decrease	Increase	Amended Budget
0275	NA	PROCEEDS FROM SALE OF LOTS 3 & 4 BRIDGE STREET, DONNYBROOK	CAPITAL	\$0		\$100,000	\$100,000
NEW	NA	LOAN – VC MITCHELL PARK PRECINCT	LOAN	\$3,000,000	-\$100,000		\$2,900,000

\$3,000,000 **-\$100,000** \$100,000 \$3,000,000

Net Impact

\$0

COA	Job	Description	Account Type	Current Budget	Decrease	Increase	Amended Budget
1031	NA	GRANTS - LGGC LOCAL ROAD GRANT	OPERATING	-\$179,263		-\$504	-\$179,767
0091	NA	GRANTS - LGGC FINANCIAL ASSISTANCE GRANTS	OPERATING	-\$332,660		-\$59,991	-\$392,651

<u>-\$511,923</u> \$0 <u>-\$60,495</u> <u>-\$572,418</u>

Net Impact

\$60,495

ABSOLUTE MAJORITY VOTE REQUIRED

STRATEGIC ALIGNMENT

The following outcomes from the Council Plan relate to this proposal:

Outcome	11	Strong, visionary leadership
Objective	11.1	Provide strategically focused, open and accountable governance
Outcome	12	A well respected, professionally run organisation
Objective	11.1	Deliver effective and efficient operations and service provision

EXECUTIVE SUMMARY

A number of Budget amendments are recommended to recognise changes required to the 2022/23 Annual Budget.

BACKGROUND

Council adopted its 2022/23 Annual Budget on 24 August 2022 with a balanced budget position showing a zero surplus.

The following Budget amendments are recommended based upon advice since received, decisions of Council and/or further investigation with respect to capital requirements:

Amendment 1:

Background

The cost to replace three Photocopiers is contained within the current budget; this amendment simply seeks to reallocate funds between Capital and Operating expense accounts as two of the photocopiers do not meet the capitalisation freehold (\$5,000).

Financial impact

There is no net financial impact resulting from the following amendment sought.

COA	Job	Description	Account Type	Current Budget	Decrease	Increase	Amended Budget
0584	FE002	REPLACE PHOTOCOPIERS X 3	CAPITAL	\$19,000	-\$7,492		\$11,508
		FURNITURE & EQUIPMENT UNDER					,
6022	NA	THRESHOLD	OPERATING	\$13,520	\$0	\$7,492	\$21,012
				\$32,520	-\$7,492	\$7,492	\$32,520

Net Impact \$0

Proposed Outcome

Reclassification of Budgeted funds.

Amendment 2:

Background

A comprehensive review has been undertaken with respect to key information technology improvements. Through this review, it has become clear that additional funds are required for the full infrastructure requirements to be met. Due to there being projected surplus funds in the salaries budget as a result of several positions being vacant, it is proposed to transfer funds from the salaries budget to meet these costs.

Financial Impact

There is no net financial impact resulting from the following amendments sought.

COA	Job	Description	Account Type	Current Budget	Decrease	Increase	Amended Budget
0272	NA	SALARIES (ADMIN)	OPERATING	\$848,910	-\$36,000		\$812,910
0282	NA	SUPERANNUATION (ADMIN) LIVE STREAMING &	OPEERATING	\$83,521	-\$5,000		\$78,521
0584	FE001	IT UPGRADES - COUNCIL CHAMBER	CAPITAL	\$20,000	-\$4,301		\$15,699
0584	FE004	REPLACEMENT OF SERVER AND NETWORK INFRASTRUCTURE	CAPITAL	\$22,000	\$0	\$45,301	\$67,301
				\$974,431	-\$45,301	\$45,301	\$974,431

Net Impact

\$0

Proposed Outcome

Proposed improvements will increase work output, security, and the level of disaster recovery. It will also replace infrastructure which is considered to be end of life.

Amendment 3:

Background

The current Budget contains the following expenditure, income, and transfer of funds from reserve to undertake the planned Argyle/Irishtown Bush Fire Brigade building.

Since Budget adoption, the Department of Fire and Emergency has formally advised that the Shire's grant application was unsuccessful, in fact, no grant applications for new building were approved for the 2022/2023 year within the state.

Financial Impact

There is no net financial impact resulting from the following amendments sought.

COA	Job	Description	Account Type	Current Budget	Decrease	Increase	Amended Budget
0384	B326	ARGYLE/IRISHTOWN BFB - BUILDING	CAPITAL	\$1,337,221	- \$1,337,221		\$0
0765	NA	GRANTS (CAPITAL) - VBFB ESL ASSETS	NON- OPERATING GRANT	- \$1,146,785	\$1,146,785		\$0
4791	NA	TRANSFER FROM BUILDINGS RESERVE	RESERVE TRANSFER	-\$190,436	\$190,436		\$0
				\$0	\$0	\$0	\$0

Net Impact

\$0

Proposed Outcome

Amendments sought will remove all associated items of expenditure and funding sources for the project for the 2022/2023 financial year.

Amendment 4:

Background

At the Ordinary Council meeting held 28 September 2022 the following resolution of Council was made:

"COUNCIL RESOLUTION 131/22

Moved Cr Smith

Seconded Cr Jones

That Council:

- 1. Accepts the Water Corporation's offer to purchase Lots 3 and 4 Bridge Street, Donnybrook for a combined total of \$100,000.
- 2. Authorises the Chief Executive Officer to undertake all actions to enact the sale of the properties in accordance with Point 1, subject to the sale price being not less than \$100,000.
- 3. Allocates all proceeds from the sale of Lots 3 and 4 Bridge Street to the VC Mitchell Park Project, and reduce the budgeted loan by the corresponding value.
- Requests the Chief Executive Officer to prepare a budget amendment report for Council to recognize the proceeds of the sale and the corresponding reduction of the loan amount associated with the VC Mitchell Park Project.
- 5. Acknowledges receipt of the letter from residents of Kelly Street opposing the sale to Water Corporation because of the proposed development.
- Acknowledges reticulated sewer is a requirement for current and future urban land development.
- 7. Acknowledges Water Corporation have considered various locations in this process.
- 8. Instruct the Chief Executive Officer to request Water Corporation to consider reducing visual, noise and other impacts to neighbouring and nearby residents.

CARRIED 6/0

Financial Impact

There is no net financial impact resulting from the following amendments sought.

COA	Job	Description	Account Type	Current Budget	Decrease	Increase	Amended Budget
		PROCEEDS FROM					
		SALE OF LOT 3 & 4					
		BRIDGE STREET,					
0275	NA	DONNYBROOK	CAPITAL	\$0		\$100,000	\$100,000
		LOAN – VC MITCHELL					
New	NA	PARK PRECINCT	LOAN	\$3,000,000	-\$100,000		\$2,900,000

\$3,000,000 -\$100,000 \$100,000 \$3,000,000

Net Impact

\$0

Proposed Outcome

The proposed amendment gives effect to the financial implications of Council Resolution 131/22.

Amendment 5:

Background

As previously advised the Shire received a pre-payment of Financial Assistance Grants in 2021/22 for the 2022/2023 financial year.

No advice had been received as to the balance of Grant funding that would be forthcoming in the 2022/2023 year at the time of budget adoption. The Shire has since received formal advice of the remaining Grant allocation. It is apparent that the most recent Census has resulted in a positive outcome for the Shire with the increases shown below.

Financial Impact

There is a positive Budget impact of \$60,495 with respect to increased funding via the grants.

COA	Job	Description	Account Type	Current Budget	Decrease	Increase	Amended Budget
1031	NA	GRANTS - LGGC LOCAL ROAD GRANT	OPERATING	-\$179,263		-\$504	-\$179,767
0091	NA	GRANTS - LGGC FINANCIAL ASSISTANCE GRANTS	OPERATING	-\$332,660		-\$59,991	-\$392,651
				-\$511,923	\$0	-\$60,495	-\$572,418

\$0 **Net Impact**

\$60,495

Proposed Outcome

The proposed amendment recognises the advice received.

FINANCIAL IMPLICATIONS

Council adopted its 2022/23 Annual Budget on 24 August 2022 with a balanced budget position showing a zero surplus. Should Council adopt the recommend amendments it would see the projected Closing Surplus position increase to \$60,495.

It is recommended to retain this amount given the fact that it is still the first quarter of the Budget year.

POLICY COMPLIANCE

Not applicable.

STATUTORY COMPLIANCE

Section 6.8 of the *Local Government Act* refers to expenditure from the municipal fund that is not included in the annual budget. In the context of this report, where no budget allocation exists, expenditure is not to be incurred until such time as it is authorised in advance, by an absolute majority decision of the Council.

CONSULTATION

Not Applicable

OFFICER CONCLUSION

It is recommended that Council supports the proposed amendments as outlined in the Executive Recommendation.

COUNCIL RESOLUTION 138/22

Moved: Cr Atherton Seconded: Cr Smith

Recommendation

That Council approves the following Budget amendments resulting in a projected closing surplus position of \$60,495:

COA	Job	Description	Account Type	Current Budget	Decrease	Increase	Amended Budget
0584	FE002	REPLACE PHOTOCOPIERS X 3	CAPITAL	\$19,000	-\$7,492		\$11,508
6022	NA	FURNITURE & EQUIPMENT UNDER THRESHOLD	OPERATING	\$13,520	\$0	\$7,492	\$21,012

\$32,520 **-\$7,492** \$7,492 \$32,520

Net Impact \$0

COA	Job	Description	Account Type	Current Budget	Decrease	Increase	Amended Budget
0272	NA	SALARIES (ADMIN)	OPERATING	\$848,910	-\$36,000		\$812,910
0282	NA	SUPERANNUATION (ADMIN)	OPERATING	\$83,521	-\$5,000		\$78,521
0584	FE001	LIVE STREAMING & IT UPGRADES - COUNCIL CHAMBER	CAPITAL	\$20,000	-\$4,301		\$15,699
0584	FE004	REPLACEMENT OF SERVER AND NETWORK INFRASTRUCTURE	CAPITAL	\$22,000	\$0	\$45,301	\$67,301
				\$974,431	-\$45,301	\$45,301	\$974,431
				Net Impact			

COA	Job	Description	Account Type	Current Budget	Decrease	Increase	Amended Budget
0384	B326	ARGYLE/IRISHTOWN BFB - BUILDING	CAPITAL	\$1,337,221	- \$1,337,221		\$0
0765	NA	GRANTS (CAPITAL) - VBFB ESL ASSETS	NON- OPERATING GRANT	- \$1,146,785	\$1,146,785		\$0
4791	NA	TRANSFER FROM BUILDINGS RESERVE	RESERVE TRANSFER	-\$190,436	\$190,436		\$0

\$0 \$0 \$0 \$0 Net Impact \$0

Current Budget Amended Budget Account COA Job Description Decrease Increase Type PROCEEDS FROM SALE OF LOTS 3 & 4 BRIDGE STREET, DONNYBROOK \$100,000 \$100,000 0275 NA **CAPITAL** \$0 LOAN - VC MITCHELL NEW NA LOAN \$3,000,000 -\$100,000 \$2,900,000 PARK PRECINCT

\$3,000,000 **-\$100,000** \$100,000 \$3,000,000

Net Impact \$0

COA	Job	Description	Account Type	Current Budget	Decrease	Increase	Amended Budget
1031	NA	GRANTS - LGGC LOCAL ROAD GRANT	OPERATING	-\$179,263		-\$504	-\$179,767
0091	NA	GRANTS - LGGC FINANCIAL ASSISTANCE GRANTS	OPERATING	-\$332,660		-\$59,991	-\$392,651

-\$511,923 \$0 -\$60,495 -\$572,418

Net Impact \$60,495

CARRIED 8/0

ABSOLUTE MAJORITY ACHIEVED

For: Cr Wringe, Cr Glover, Cr Atherton, Cr Gubler, Cr Jones, Cr Mills, Cr Newman

and Cr Smith

Against: Nil

9.3 CHIEF EXECUTIVE OFFICER

Nil.

10 ELECTED MEMBER MOTIONS OF WHICH PREVIOUS NOTICE HAS BEEN GIVEN

Nil.

11 NEW BUSINESS OF AN URGENT NATURE INTRODUCED BY DECISION OF THE MEETING

12 MEETINGS CLOSED TO THE PUBLIC

12.1 MATTERS FOR WHICH THE MEETING MAY BE CLOSED

12.1.1 RFQ 293 – CONFIDENTIAL - SUPPLY OF BITUMINOUS PRODUCTS 2022-23

This report is confidential in accordance with Section 5.23 (2) (c) of the Local Government Act 1995, which permits the meeting to be closed to the public.

(c) a contract entered into, or which may be entered into, by the local government and which relates to a matter to be discussed at the meeting;

12.1.2 CONFIDENTIAL – VC MITCHELL PARK PROJECT PROCUREMENT

This report is confidential in accordance with Section 5.23 (2) (c) of the Local Government Act 1995, which permits the meeting to be closed to the public.

(c) a contract entered into, or which may be entered into, by the local government and which relates to a matter to be discussed at the meeting;

RECOMMENDATION

That the meeting be closed in accordance with section 5.23(2) of the Local Government Act 1995 to discuss the following confidential item:

- 12.1.1 RFQ 293 CONFIDENTIAL SUPPLY OF BITUMINOUS PRODUCTS 2022-23
- 12.1.2 CONFIDENTIAL VC MITCHELL PARK PROJECT PROCUREMENT

COUNCIL RESOLUTION 139/22

Moved: Cr Atherton Seconded: Cr Newman

That the meeting be closed in accordance with section 5.23(2) of the Local Government Act 1995 to discuss the following confidential item:

- 12.1.1 RFQ 293 CONFIDENTIAL SUPPLY OF BITUMINOUS PRODUCTS 2022-23
- 12.1.2 CONFIDENTIAL VC MITCHELL PARK PROJECT PROCUREMENT

CARRIED 7/1

For: Cr Wringe, Cr Atherton, Cr Gubler, Cr Jones, Cr Mills, Cr Newman and Cr

Smith

Against: Cr Glover

The meeting was closed to the public at 6:08pm

COUNCIL RESOLUTION 143/22

Moved: Cr Atherton Seconded: Cr Newman

That the meeting be re-opened to the public.

CARRIED 8/0

For: Cr Wringe, Cr Glover, Cr Atherton, Cr Gubler, Cr Jones, Cr Mills, Cr

Newman and Cr Smith

Against: Nil

The meeting was re-opened to the public at 6:16pm.

12.2 PUBLIC READING OF RESOLUTIONS THAT MAY BE MADE PUBLIC

COUNCIL RESOLUTION 141/22

That Council:

- 1. Award the contract for RFQ 293 Supply of Bituminous Products 2022-23 to Fulton Hogan Industries Pty Ltd in accordance with their submitted offer.
- 2. Release this resolution in the Minutes.

COUNCIL RESOLUTION 142/22


That Council:

- 1. Receive the procurement update within this report to Council;
- 2. Acknowledge that a Councillor workshop on the proposed contract documentation will be held in late October / early November 2022;
- 3. Acknowledge that contract documentation will be presented for Council consideration at an Ordinary or Special Meeting of Council in November 2022.
- 4. Release this resolution in the Minutes.

13 CLOSURE

The Shire President to advise that the next Ordinary Council Meeting will be held on 23 November 2022 commencing at 5.00pm in the Balingup Hall.

The Shire President declared the meeting closed at 6:19 pm.



Bush Fire Advisory Committee Meeting

Thursday, 10 November 2022

At the Donnybrook Incident Control Centre SES Headquarters 80 Bentley St, Donnybrook WA 6239

Ben Rose Chief Executive Officer

14 November 2022

Disclaimer

The advice and information contained herein is given by and to the Council without liability or responsibility for its accuracy. Before placing any reliance on this advice or information, a written inquiry should be made to the Council giving entire reasons for seeking the advice or information and how it is proposed to be used.



TABLE OF CONTENTS

1	DECLARATION OF OPENING / ANNOUNCEMENT OF VISITORS3
2	ATTENDANCE3
2.1	COMMITTEE MEMBERS3
2.2	APOLOGIES3
3	DECLARATION OF FINANCIAL/IMPARTIALITY INTEREST4
4	CONFIRMATION OF MINUTES OF PREVIOUS MEETING4
5	REPORTS4
5.1	COMMITTEE MEMBERS4
5.2	STAFF5
5.3	GUESTS5
7	GENERAL BUSINESS5
8	BUSINESS ARISING FROM PREVIOUS MEETINGS5
9	SHIRE OF DONNYBROOK BALINGUP - BUSH FIRE BRIGADES OPERATIONAL
	PROCEDURES5
10	MUMBALLUP BUSHFIRE BRIGADE - FIRE CONTROL OFFICER10
11	CLOSURE OF MEETING

SHIRE OF DONNYBROOK BALINGUP BUSHFIRE ADVISORY COMMITTEE MEETING

Donnybrook Incident Control Centre SES Headquarters 80 Bentley St, Donnybrook WA 6239

1 DECLARATION OF OPENING / ANNOUNCEMENT OF VISITORS

The Chairperson acknowledged the traditional custodians of the land, the Wardandi People of the Noongar Nation, paying respects to Elders past, present and emerging.

The Chairperson declared the meeting open at 6.05pm, welcomed the public gallery and advised them of the meeting procedures.

2 ATTENDANCE

2.1 COMMITTEE MEMBERS

MEMBERS PRESENT

Fire Control Officer	Brigade	Guests	Staff
B Dix (Chair)	Upper Capel	D Peachey (DBCA)	L Edward
M Walker	CBFCO/ Ferndale-Stirling Park	L Pearce (DFES)	S Potter
Brendan Franke (Proxy)	Argyle/Irishtown	B Anderson (VFRS)	A Longford
P Davis	Balingup	L Wringe (Shire President)	
S Simmonds	Beelerup	M Webb (Argyle)	
D Tooke	Donnybrook	J Cooper (SODB)	
C Wringe	Kirup-Brazier	M Zwart (Kirup)	
M Anderson	Lowden	J Thomson (Ferndale-Stirling Park)	
A Scott	Mullalyup	·	
T McNab	Brookhampton		
T Thamo	Munro		
C Newman	Shire Councillor		

2.2 APOLOGIES

G Foan	Thomsons Brook
G Hodgson	Forest Products Commission
P Robins	SoDB Senior Ranger
S Rowe	Argyle/Irishtown
I Ralph	DCBFCO

3 DECLARATION OF FINANCIAL/IMPARTIALITY INTEREST

Division 6: Sub-Division 1 of the *Local Government Act 1995*. Care should be taken by all Committee members to ensure that a financial/impartiality interest is declared and that they refrain from voting on any matter, which is considered to come within the ambit of the Act.

Mr P. Davis declared a Financial Interest due to him being a contractor to the Shire of Donnybrook-Balingup.

4 CONFIRMATION OF MINUTES OF PREVIOUS MEETING

Minutes from the Bush Fire Advisory Committee Meeting held on 28 April 2022 are attached. (Attachment 4.1).

Officer Recommendation:

That the Minutes of the Bushfire Advisory Committee Annual General Meeting held on 28 April 2022 be confirmed as a true and accurate record, subject to the following amendment(s):

- The following be recorded as being in attendance at the meeting as guests:
 - Morrie Goodz (Argyle Irishtown)
 - Mick Zwart (Kirup)

Moved: B Dix Seconded: S Simmonds

CARRIED 13/0

5 REPORTS

5.1 COMMITTEE MEMBERS

Note: No written reports submitted at time of agenda preparation. Committee members may gave a verbal (v) report at the meeting.

- 1. Argyle/Irishtown Fire Control Officer
- 2. Balingup Fire Control Officer (v)
- 3. Beelerup Fire Control Officer
- 4. Brookhampton Fire Control Officer
- 5. Donnybrook Town and Deputy Chief Bush Fire Control Officer
- 6. Ferndale/Stirling Park and Chief Bush Fire Control Officer (v)
- 7. Kirup Fire Control Officer (v)
- 8. Lowden Fire Control Officer
- 9. Mullalyup Fire Control Officer
- 10. Mumballup Fire Control Officer
- 11. Thomson Brook Fire Control Officer
- 12. Munro Fire Control Officer

- 13. Upper Capel Fire Control Officer (v)
- 14. Elected Member Cr Newman
- 15. Deputy Chief Bush Fire Control Officer

5.2 STAFF

- 1. Community Emergency Services Manager (Attachment 5.2.1) (v)
- 2. Sr Ranger Report (Attachment 5.2.2)

5.3 GUESTS

- Department of Biodiversity, Conservation and Attractions (Attachment Spring Burn map) (v)
- 2. Department of Fire and Emergency Services (v)
- 3. Donnybrook Volunteer Fire and Rescue Service (v)

6 CORRESPONDENCE

Nil.

7 GENERAL BUSINESS

Nil.

8 BUSINESS ARISING FROM PREVIOUS MEETINGS

The CBFCO requested the Shire to review its website with regard to information pertaining to fire permits. Shire to review in consultation with CBFCO.

9 SHIRE OF DONNYBROOK BALINGUP - BUSH FIRE BRIGADES OPERATIONAL PROCEDURES

Location	Shire of Donnybrook Balingup		
Applicant	Shire of Donnybrook Balingup		
File Reference	FRC 02/1		
Author	Linden Edward, Community Emergency Services Manager		
Responsible Manager	Steve Potter, Director Operations		
Attachments	 9.1- Operating Procedures (and Appendices) 9.2- Schedule of Submissions 9.3- Full Copies of All Submissions 9.3.1 Kirup / Brazier BFB 9.3.2 Ferndale / Stirling BFB 9.3.3 Lowden BFB 9.3.4 Balingup BFB 9.3.5 Mumballup BFB 		

	9.3.6 Argyle BFB 9.3.7 DFES (District Officer – Nelson)
Voting Requirements	Simple Majority

Recommended BFAC Resolution

That the Bush Fire Advisory Committee:

- 1. Advises Council that it is supportive of the Shire of Donnybrook Balingup Bush Fire Brigades Operational Procedures 2022 as contained in Appendix 9.1;
- 2. Recommends that Council requests the Chief Executive Officer to consider the position of BFAC under Point 1 when contemplating approval of the Shire of Donnybrook Balingup Bush Fire Brigades Operational Procedures 2022.
- 3. Recommends that Council requests the Chief Executive Officer to continue to progress the development of Standard Operating Procedures in consultation with the Brigades, for consideration by BFAC and potential inclusion in future reviews of the Shire of Donnybrook Balingup Bush Fire Brigades Operational Procedures.

STRATEGIC ALIGNMENT

The following outcomes from the Corporate Business Plan relate to this proposal:

Outcome	3.2	Develop community readiness to cope with natural disasters and emergencies.
Strategy	3.2.4	Provide support for emergency services volunteers.

EXECUTIVE SUMMARY

The Shire of Donnybrook Balingup Bush Fire Brigades Operational Procedures 2022 have been developed in consultation with the Brigades to establish a collated set of guidelines and processes that will guide the efficient and safe operation of the Shire's volunteer brigade service. The document supports the Shire's Local Law and clarifies roles and responsibilities of members as well as incorporating minimum training standards for the various positions.

As part of the drafting process, the document was referred to all the Brigades with a number of submissions received suggesting amendments and/or improvements which has resulted in the document being further refined.

It is recommended that BFAC endorse the revised document which is considered an important step on the path of establishing an efficient and cohesive volunteer bushfire brigade service, whilst meeting compliance requirements under legislation, particularly the *Work Health and Safety Act 2020.*

BACKGROUND

Over time, it has been identified that the operation of the volunteer bushfire brigades would benefit from a greater level of guidance than provided under the Shire's Bushfire Brigades Local Law (Local Law). Whilst the Local Law contains provisions regarding the structure and administrative functioning of Brigades it has minimal detail relevant to the day-to-day operation of the Brigades across a range of matters, for instance training, purchasing requirements and volunteer conduct (amongst others). As such, there have been several instances over recent years whereby volunteers and the Shire have had to work through issues or situations due to the existing lack of clarity on certain matters.

Further to the above, earlier this year, the *Work Health and Safety Act 2020* (WHS Act) and *Work Health and Safety (General) Regulations 2022* (Regulations) came into effect, which included amongst a range of changes, the creation of the term "Person Conducting a Business or Undertaking" (PCBU) and amending the definition of 'employees' to include both contractors and volunteers. The Shire is a PCBU under the new legislation and the effect of the change is that the Shire has an increased level of responsibility and liability to those under its direction, including volunteer Brigade members. This has been the catalyst for reviewing the status of training and qualifications pertinent to the various volunteer roles and the setting of 'minimum training standards' to provide clarity to all parties as to what is required commensurate to the level of seniority and responsibility of the position.

In considering both aspects outlined above, it was determined that it was beneficial to incorporate them into a single 'Operational Procedures' document.

Shire staff consider the document will be a 'living document' that will be improved and added to over time. It is envisaged that one of the first priorities will be the establishment of a suite of 'standard operating procedures' (SOPs) which will provide task specific guidance to volunteers when operating certain equipment or materials. This process will involve considerable consultation with the brigades to ensure such SOPs are relevant, clear and user-friendly whilst achieving safety objectives.

FINANCIAL IMPLICATIONS

Nil.

POLICY COMPLIANCE

Nil.

STATUTORY COMPLIANCE

Bushfires Act 1954 Shire of Donnybrook Balingup Bushfires Brigades Local Law 2017 Work Health and Safety Act 2020 Work Health and Safety (General) Regulations 2022

CONSULTATION

The development of minimum training standards and the Operational Procedures has involved considerable input from the Brigades.

With regard to the minimum training standards, a workshop was held with senior members of the Brigades with a view to reaching a consensus for the necessary training / levels of experience that should be applicable for members at various levels and those holding positions of responsibility. The position presented to the Shire by the Brigades as the result of this discussion is considered to provide clarity and meet WHS objectives and has therefore been incorporated into the Operational Procedures document, largely unchanged.

With regard to the entire Operational Procedures document, this was presented to the Brigades in draft form who were invited to comment and provide feedback. A number of submissions were received which are collated in the Schedule of Submissions contained in Appendix 9.2.

In addition, the Operational Procedures have been reviewed by the DFES District Officer, who provided several recommendations.

OFFICER COMMENT/CONCLUSION

It is considered that the document as it stands represents an important first step in achieving improved clarity regarding a range of matters concerning the Shire's Bushfire Brigades and will provide much needed guidance to all parties including both the volunteers themselves and Shire staff.

In terms of the consultation process, Shire staff would like to commend the Brigades for their cooperation and participation in reaching this point. It is acknowledged that there are increased levels of compliance being placed on volunteers and organisations across the board which is placing increased demands on time and resources from all sides. However, notwithstanding this, staff's experience in the collation of the Operational Procedures has been that our volunteers have been both understanding of the need for an increased level of documentation / compliance and are committed to assisting ongoing process improvement, part of which involves the endorsement of the Operational Procedures the subject of this report.

As indicated previously this document will be added to over time, with the expectation being that this will commence with establishing a suite of SOPs in further consultation with the Brigades. Whilst it has been suggested by one Brigade that the endorsement of the Operational Procedures should be delayed until such time as the SOPs are developed, it is the view of staff that the document in its current form contains important information covering a range of matters and therefore its endorsement is recommended, whilst noting that the document will be further improved in the future in consultation with the Brigades.

In light of the above, it is recommended that BFAC endorse the document and advise Council of its position in accordance with the officer recommendation, noting that the Chief Executive Officer is ultimately responsible for approving the document due to it being operational in nature.

RECOMMENDATION

Moved: D Tooke Seconded: T McNab

That the Bush Fire Advisory Committee:

- 1. Advises Council that it is supportive of the Shire of Donnybrook Balingup Bush Fire Brigades Operational Procedures 2022 as contained in Appendix 9.1;
- 2. Recommends that Council requests the Chief Executive Officer to consider the position of BFAC under Point 1 when contemplating approval of the Shire of Donnybrook Balingup Bush Fire Brigades Operational Procedures 2022.
- 3. Recommends that Council requests the Chief Executive Officer to continue to progress the development of Standard Operating Procedures in consultation with the Brigades, for consideration by BFAC and potential inclusion in future reviews of the Shire of Donnybrook Balingup Bush Fire Brigades Operational Procedures.

Alternate Motion: B Franke

That the Bush Fire Advisory Committee:

- 1. Advises Council that it is supportive of the *Shire of Donnybrook Balingup Bush Fire Brigades Operational Procedures 2022* as contained in Appendix 9.1, subject to further assessment of the role of 'President' in the document;
- 2. Recommends that Council requests the Chief Executive Officer to consider the position of BFAC under Point 1 when contemplating approval of the Shire of Donnybrook Balingup Bush Fire Brigades Operational Procedures 2022.
- 3. Recommends that Council requests the Chief Executive Officer to continue to progress the development of Standard Operating Procedures in consultation with the Brigades, for consideration by BFAC and potential inclusion in future reviews of the Shire of Donnybrook Balingup Bush Fire Brigades Operational Procedures.

CARRIED 13/0

BFAC RESOLUTION

Moved: D Tooke Seconded: T McNab

That the Bush Fire Advisory Committee:

- 1. Advises Council that it is supportive of the *Shire of Donnybrook Balingup Bush Fire Brigades Operational Procedures 2022* as contained in Appendix 9.1, subject to further assessment of the role of 'President' in the document;
- 2. Recommends that Council requests the Chief Executive Officer to consider the position of BFAC under Point 1 when contemplating approval of the Shire of Donnybrook Balingup Bush Fire Brigades Operational Procedures 2022.

3. Recommends that Council requests the Chief Executive Officer to continue to progress the development of Standard Operating Procedures in consultation with the Brigades, for consideration by BFAC and potential inclusion in future reviews of the Shire of Donnybrook Balingup Bush Fire Brigades Operational Procedures.

CARRIED 13/0

10 MUMBALLUP BUSHFIRE BRIGADE - FIRE CONTROL OFFICER

Location	Shire of Donnybrook Balingup
Applicant	Shire of Donnybrook Balingup
File Reference	FRC 10I
Author	Linden Edward, Community Emergency Services Manager
Responsible Manager	Steve Potter, Director Operations
Attachments	10.1 – Resignation Letter
Voting Requirements	Simple Majority

Recommended Committee Resolution

The Bush Fire Advisory Committee recommends Council:

- 1. Accepts Mr Garry Hatch's resignation from the position of 'Fire Control Officer' for the Mumballup Bushfire Brigade and acknowledges his service to the community;
- 2. Instructs the Chief Executive Officer to remove all existing authorisations relevant to Mr Hatch;
- 3. Appoints the Shire of Donnybrook Balingup's Community Emergency Services Manager (CESM) to act as Fire Control Officer representing the Mumballup Bushfire Brigade effective immediately until such time as the Bushfire Advisory Committee Annual General Meeting in 2023.

STRATEGIC ALIGNMENT

The following outcomes from the Corporate Business Plan relate to this proposal:

Outcome	3.2	Develop community readiness to cope with natural disasters and emergencies.
Strategy	3.2.4	Provide support for emergency services volunteers.

EXECUTIVE SUMMARY

The Shire has been advised that the appointed Fire Control Officer representing the Mumballup Bushfire Brigade (Mr Garry Hatch) has tendered his resignation, effective immediately.

In the absence of an immediate suitable local replacement, it is recommended that the Shire's CESM act in this role until such time as the 2023 BFAC AGM, where it is expected a replacement will be nominated by the Mumballup Brigade.

BACKGROUND

The Mumballup Brigade has no suitable candidate at the present time to conduct the role of FCO, therefore whilst further investigations are undertaken to identify a suitable replacement, it recommended that the Shires' Community Emergency Services Manager is appointed as the Mumballup FCO.

FINANCIAL IMPLICATIONS

Nil.

POLICY COMPLIANCE

Nil

STATUTORY COMPLIANCE

Section 38, Bush Fires Act 1954
Sections 3.6, 3.7 and 3.11 - Shire of Donnybrook Balingup Bushfire Brigades Local Law

CONSULTATION

The Shire has held discussions on this matter with the Chief Bush Fire Control Officer who is supportive of this approach.

OFFICER COMMENT/CONCLUSION

It is recommended that the Shire of Donnybrook Balingup Bush Fire Advisory Committee recommend that Council endorse the Shire CESM for the position of FCO for the Mumballup Brigade.

BFAC RESOLUTION

Moved: B Dix Seconded: T Thamo

The Bush Fire Advisory Committee recommends Council:

- Accepts Mr Garry Hatch's resignation from the position of 'Fire Control Officer' for the Mumballup Bushfire Brigade and acknowledges his service to the community;
- 2. Instructs the Chief Executive Officer to remove all existing authorisations relevant to Mr Hatch;
- 3. Appoints the Shire of Donnybrook Balingup's Community Emergency Services Manager (CESM) to act as Fire Control Officer representing the Mumballup

Bushfire Brigade effective immediately until such time as the Bushfire Advisory Committee Annual General Meeting in 2023.

CARRIED 13/0

11 CLOSURE OF MEETING

The date of the next Bushfire Advisory Committee Meeting will be advised.

The Chairperson declared the meeting closed at 6.35pm.



From: Kira Strange
To: Southwest Settlement
Cc: Philip Diamond

Subject: Officer Response - Land List 939

Date: Tuesday, 11 October 2022 9:30:00 AM

Attachments: <u>image002.png</u>

image003.png Land List 939 - Map.pdf

Shire Review - Land List 939 - Native Title Settlement.docx

Good morning Leanne,

Please see attached the officer level advice regarding Land List 939.

Please note that this does not provide any position of Council as this would require a formal resolution.

If you have any questions, please do not hesitate to contact me.

Kind regards,

Kira Strange

Principal Planner



Cnr Bentley & Collins Street, Donnybrook WA 6239 - PO Box 94 Donnybrook WA 6239

T: (08) 9780 4200 DIRECT: (08) 9780 4207

E: kira.strange@donnybrook.wa.gov.au W: www.donnybrook-balingup.wa.gov.au



OUR VISION: A proud community enjoying our rural lifestyle, cultural heritage and natural environment.

This email is private and confidential. If you are not the intended recipient, please advise us by return e-mail immediately, and delete the e-mail and any attachments without using or disclosing the contents in anyway. The views expressed in this email are those of the author, and do not represent those of the Shire of Donnybrook Balingup unless this is clearly indicated. You should scan this email any attachments for viruses. The Shire of Donnybrook Balingup accepts no liability for any direct or indirect damage or loss resulting from the use of any attachments to this communication.

THINK BEFORE YOU PRINT. PLEASE CONSIDER OUR ENVIRONMENT BEFORE YOU PRINT THIS EMAIL.

From: Southwest Settlement <swsettlement@dplh.wa.gov.au>

Sent: Monday, 12 September 2022 2:33 PM

To: Kira Strange < Kira. Strange@donnybrook.wa.gov.au>

Subject: RE: ICOR89740 - FW: South West Native Title Settlement - Land Base Consultation - Land

Lists 939

OFFICIAL

Good afternoon Kira.

Unfortunately we would require the information to us by the latest by Friday 21 October 2022.

We can advise that officer level comment would be acceptable.

Thank you.

Kind regards

Leanne North | Senior State Land Officer | Native Title Agreements and Partnerships 140 William Street, Perth WA 6000 6552 4449 www.dplh.wa.gov.au



We're on a Roll, WA

Keep doing 3 simple things

Wear a mask when necessary | Update your vaccinations | Wash hands regularly.

The Department acknowledges the Aboriginal people of Western Australia as the traditional custodians of this land and we pay our respects to their Elders, past and present.

Disclaimer: this email and any attachments are confidential, and may be legally privileged. If you are not the intended recipient, any use, disclosure, distribution or copying of this material is strictly prohibited. If you have received this email in error please notify the sender immediately by replying to this email, then delete both emails from your system.

From: Kira Strange < <u>Kira.Strange@donnybrook.wa.gov.au</u>>

Sent: Monday, 12 September 2022 10:22 AM

To: Southwest Settlement <<u>swsettlement@dplh.wa.gov.au</u>> **Cc:** Philip Diamond <<u>philip.diamond@donnybrook.wa.gov.au</u>>

Subject: FW: ICOR89740 - FW: South West Native Title Settlement - Land Base Consultation - Land

Lists 939

Good morning Leanne,

The Shire will be putting a report to Council at the Ordinary Meeting on the 26th of October regarding their response. In the past, Council have requested they review the information before forwarding to DPLH.

We will forward you the minutes as soon as they are available which is usually by the 28th.

Thank you

Kira Strange

Principal Planner



Cnr Bentley & Collins Street, Donnybrook WA 6239 - PO Box 94 Donnybrook WA 6239

T: (08) 9780 4200 DIRECT: (08) 9780 4207

E: kira.strange@donnybrook.wa.gov.au W: www.donnybrook-balingup.wa.gov.au



OUR VISION: A proud community enjoying our rural lifestyle, cultural heritage and natural environment.

This email is private and confidential. If you are not the intended recipient, please advise us by return e-mail immediately, and delete the e-mail and any attachments without using or disclosing the contents in anyway. The views expressed in this email are those of the author, and do not represent those of the Shire of Donnybrook Balingup unless this is clearly indicated. You should scan this email and any attachments for viruses. The Shire of Donnybrook Balingup accepts no liability for any direct or indirect damage or loss resulting from the use of any attachments to this communication.

THINK BEFORE YOU PRINT. PLEASE CONSIDER OUR ENVIRONMENT BEFORE YOU PRINT THIS EMAIL.

From: Southwest Settlement < swsettlement@dplh.wa.gov.au>

Sent: Thursday, 1 September 2022 1:06 PM **To:** SM Shire <<u>shire@donnybrook.wa.gov.au</u>>

Subject: South West Native Title Settlement - Land Base Consultation - Land Lists 939

Dear Sir/Madam,

Request for Comment – Proposed Transfer of Land under the South West Native Title Settlement

The South West Native Title Settlement (Settlement) is a landmark native title agreement reached between the State Government (State) and the six Noongar Agreement Groups. The six requisite Indigenous Land Use Agreements (ILUAs) were conclusively registered, leading to the Settlement commencing on 25 February 2021 after some years of delay. The Settlement recognises the Agreement Groups as the Traditional Owners of the south west of Western Australia, while resolving native title in exchange for a negotiated package of benefits. The area subject to the Settlement is depicted in the attached map.

A key negotiated benefit is the delivery of a 320,000 hectare Noongar Land Estate, in accordance with the Noongar Land Base Strategy (Annexure J to the ILUAs). The Noongar Land Estate will contain up to 300,000 hectares of land transferred in reserve or leasehold, and up to 20,000 hectares of land transferred in freehold. The Landholding Body for all land transferred is the Noongar Boodja Land Sub Pty Ltd, which will hold and manage the land in the Noongar Land Estate in consultation with the soon to be established Noongar Regional Corporations. All land will be used and managed in line with Noongar cultural, social and economic aspirations for the benefit of generations to come.

For more information on the Settlement, please refer to the Department of the Premier and Cabinet website: https://www.wa.gov.au/organisation/department-of-the-premier-and-cabinet/south-west-native-title-settlement

Over the next five years, the Department of Planning, Lands and Heritage (Department) will progress selected land parcels through to transfer under the Settlement, subject to all necessary consultation and approvals with stakeholders. Land eligible for inclusion in the Noongar Land Estate includes:

- unallocated Crown land:
- unmanaged reserves;
- land owned or held by the Aboriginal Lands Trust / Aboriginal Affairs Planning Authority;
- land owner or held by State agencies or Local Government Authorities, at the discretion of the State agency or Local Government Authority.

A key part of the process being followed by the Department involves the referral of land under consideration for inclusion in the Noongar Land Estate to relevant State agencies and Local Government Authorities. To that end, please find attached a spreadsheet comprising of land parcels identified for possible transfer. It would be appreciated if you could provide comments on each of the land parcels directly into the column labelled 'Referee Comments' in relation to the following:

- 1. Is the Shire supportive of the transfer of this land to the Noongar People under the Settlement?
- 2. Does the Shire have any interest in the land?
- 3. Does the Shire have existing or planned infrastructure within the land parcel that requires protection? If yes, please provide details and advise if access to this infrastructure will need to be maintained.
- 4. Is the land parcel subject to any mandatory connection to services?
- 5. Are any future proposals for the land identified? Please provide detail of what is proposed and in what timeframe?
- 6. Are there any future proposals for adjoining land that may affect the land identified in the spreadsheet? If so, in what timeframe?
- 7. Please advise of any proposed planning scheme amendments that may affect the zoning of this land at a State or Local government level. If a scheme amendment is to occur, what is the change proposed and when will it come into effect?
- 8. Please advise of any known land management issues such as site contamination, hazards, debris or rubbish dumping, unauthorised land use and environmental considerations (such as inundation or similar site constraints).
- 9. Please provide any additional comments on the proposed transfer of this land as part of the Settlement.

Once you have considered the land identified, the South West Settlement Project team would be pleased to receive your comments by email to swsettlement@dplh.wa.gov.au. In accordance with the abovementioned Annexure J of the ILUAs, your advice is required to be returned within 40 days of receiving this email. As a result, please provide your comments by 11 October 2022. Should this timeframe not be achievable, please let me know as a matter of priority. Where no response is received from the Shire within the 40 day timeframe, this will be taken as having no comment on the land parcels referred.

If you have any gueries, please do not hesitate to contact me on the details below.

Kind regards

Leanne North | Senior State Land Officer | Native Title Agreements and Partnerships 140 William Street, Perth WA 6000 6552 4449 www.dplh.wa.gov.au

We're on a Roll, WA

Keep doing 3 simple things

Wear a mask when necessary | Update your vaccinations | Wash hands regularly.

The Department acknowledges the Aboriginal people of Western Australia as the traditional custodians of this land and we pay our respects to their Elders, past and present.

Disclaimer: this email and any attachments are confidential, and may be legally privileged. If you are not the intended recipient, any use, disclosure, distribution or copying of this material is strictly prohibited. If you have received this email in error please notify the sender immediately by replying to this email, then delete both emails from your system.

This email and any attachments to it are also subject to copyright and any unauthorised reproduction, adaptation or transmission is prohibited.

There is no warranty that this email is error or virus free.

This notice should not be removed.

This email and any attachments to it are also subject to copyright and any unauthorised reproduction, adaptation or transmission is prohibited.

There is no warranty that this email is error or virus free.

This notice should not be removed.

DPLH Native Title Settlement Land List 939

Address	Lot 49 (45) Steere Street, BALINGUP	Lot 50 (41) Steere Street, BALINGUP	Lot 51 (37) Steere Street, BALINGUP	Lot 138 (Reserve 20545) Roberts Street, BALINGUP
Plan No.	DP222062	DP222062	DP222062	DP222062
Reserve No.	N/A	N/A	N/A	Reserve 20545
Synergy Ref.	A3491	A3491	A3491	A3368
Size	0.5957ha (5,957m²)	0.4397ha (4,397m²)	0.4503ha (4,503m²)	0.1820ha (1,820m²)
Description	Located at the South of Steere Street, Balingup	Located at the South of Steere Street, Balingup	Located at the South of Steere Street, Balingup	Located at the North section of Roberts Street, Balingup
Boundaries	 Crown Land to North Privately owned land to South Right of Way to East; and Steere Street to West 	 Crown land to the North Crown land to the South Right of Way to East; and Steere Street to West 	 Privately owned land to North Crown Land to South Right of Way to East; and Steere Street to West 	 Privately owned land to North Privately owned land to South Right of Way to East; and Roberts Street to West
Proposed Tenure	Reserve with Power to Lease	Reserve with Power to Lease	Reserve with Power to Lease	Reserve with Power to Lease
MO Details	Noongar social, cultural or economic benefit	Noongar social, cultural or economic benefit	Noongar social, cultural or economic benefit	Noongar social, cultural or economic benefit
LPS7 Zoning	Parks and Recreation	Residential R10	Residential R10	Residential R10
LPS7 Other	SCA6 – Plantation Exclusion Area	SCA6 – Plantation Exclusion Area	SCA6 – Plantation Exclusion Area	SCA6 – Plantation Exclusion Area
Topography	Relatively steep, sloping downward from approximately 150 AHD on the West Side to 125 AHD on the East Side.	Relatively steep, sloping downward from approximately 145 AHD on the West Side to 125 AHD on the East Side.	Relatively steep, sloping downward from approximately 140 AHD on the West Side to 125 AHD on the East Side.	Relatively steep, sloping upwards from approximately 120AHD on the West Side to 125 AHD on the East Side.
Other	Densely vegetated and wholly within a designated bushfire prone area	Densely vegetated and wholly within a designated bushfire prone area	Densely vegetated and wholly within a designated bushfire prone area	Approximately half of the lot has dense vegetation.
Is the Shire supportive of the transfer of this land to the Noongar People under the Settlement?	N/A – Council resolution not provided.			
Does the Shire have any interest in the land?	No formal interest other than its context within the Strategic and Statutory frameworks of Council.	No formal interest other than its context within the Strategic and Statutory frameworks of Council.	No formal interest other than its context within the Strategic and Statutory frameworks of Council.	No formal interest other than its context within the Strategic and Statutory frameworks of Council.
Does the Shire have existing or planned infrastructure within the land parcel that requires protection? If yes, please provide details and advise if access to this infrastructure will need to be maintained.	None planned. If development proposed upgrade to infrastructure may be required	None planned. If development proposed upgrade to infrastructure may be required	None planned. If development proposed upgrade to infrastructure may be required	None planned. If development proposed upgrade to infrastructure may be required
Is the land parcel subject to any mandatory connection to services?	Under LPS7 a water supply is required. Where reticulated water is not available for dwellings, minimum potable water supply of 120,000 litres required in addition to water supply for fire-fighting purposes. Where reticulated sewer not available, on-site sewer system required to comply with Health Act and Government Sewer Policy. Appropriate legal and practical vehicular access to be established by landowner/applicant			water supply for fire-fighting purposes.
	No specific requirements by within framework.	No specific requirements by within framework.	No specific requirements by within framework.	No specific requirements by within framework.
Are any future proposals for the land identified? Please provide detail of what is proposed and in what timeframe?	N/A	N/A	N/A	N/A
Are there any future proposals for adjoining land that may affect the land identified in the spreadsheet? If so, in what timeframe?	Residential zoned land (some developed), Agricultural zoned land to south and rail line surrounding site.	Residential zoned land (some developed), Agricultural zoned land to south and rail line surrounding site.	Residential zoned land (some developed), Agricultural zoned land to south and rail line surrounding site.	Residential zoned land (some developed)
Please advise of any proposed planning scheme amendments that may affect the zoning of this land at a State or Local government level. If a scheme amendment is to occur, what is the change proposed and when will it come into effect?	and project prioritisation, it is anticipated that the review of the Strategy and Scheme will commence mid to end of 2021.			

Please advise of any known land
management issues such as site
contamination, hazards, debris or rubbis dumping, unauthorised land use and environmental considerations (such as inundation or similar site constraints).
Please provide any additional comments

No known constraints. However, in terms of environmental health, if development was to occur a detailed Site and Soil Assessment would be required. As there is no reticulated sewer in the area, this assessment may impact the scale/type of development that can occur on the lot.

Refer above to vegetation and bushfire prone status. Refer above to vegetation and bushfire prone status.

No known constraints. However, in terms of environmental health, if development was to occur a detailed Site and Soil Assessment would be required. As there is no reticulated sewer in the area, this assessment may impact the scale/type of development that can occur on the lot.

No known constraints. However, in terms of environmental health, if development was to occur a detailed Site and Soil Assessment would be required. As there is no reticulated sewer in the area, this assessment may impact the scale/type of development that can occur on the lot.

Refer above to vegetation and bushfire prone status.

No known constraints. However, in terms of environmental health, if development was to occur a detailed Site and Soil Assessment would be required. As there is no reticulated sewer in the area, this assessment may impact the scale/type of development that can occur on the lot.

Refer above to vegetation and bushfire prone status.

on the proposed transfer of this land as part of the Settlement.

Whilst the Shire welcomes the DPLH's consultation on matters relating to development and land use, it is considered that comment on proposed land tenure is not relevant to general Council operations, rather compliance with relevant Strategic and Statutory frameworks is.

LOCAL GOVERNMENT ACT 1995

LIST OF ACCOUNTS AUTHORISED AND PAID BY THE CHIEF EXECUTIVE OFFICER IN ACCORDANCE WITH DELEGATION NO. 3.2 AND PRESENTED TO COUNCIL ON 23 NOVEMBER 2022.

SUMMARY:

Bank	Cheque Number	Amount
Municipal	EFT24869b-EFT25026a, 53732 - 53733, DD26741.1, DD26742.1-DD26742.14, DD26760.1- DD26760.17	\$1,496,991.42
Trust		
Monthly Cheque Totals		\$1,496,991.42

CERTIFICATION OF DIRECTOR CORPORATE & COMMUNITY

This schedule of accounts paid under delegated authority (No 3.1) covering cheques numbered from EFT24869b-EFT25026a, 53732 - 53733, DD26741.1, DD26742.1-DD26742.14, DD26760.1- DD26760.17 totalling \$1,496,991.42 is herewith presented to Council. The payments have been checked and are fully supported by vouchers and invoices which have been duly certified as to the goods and the rendition of services, prices and computations and the amounts shown were due for payment.

DIRECTOR CORPORATE & COMMUNITY

DATE

SHIRE OF DONNYBROOK BALINGUP SCHEDULE OF ACCOUNTS PAID UNDER DELEGATION (NO 3.1) IS PRESENTED FOR PUBLIC INFORMATION

PAYMENTS FROM 1 OCTOBER TO 31 OCTOBER 2022

CHQ/EFT	NAME	DESCRIPTION	AMOUNT
EFT24869B	WESTNET PTY LTD	PAYMENT	-234.88
INVOICE	WESTNET PTY LTD	DBK LIBRARY, DBK DEPOT, DBK ADMIN - BUSINESS NBN50 VALUE SERVICE FOR PERIOD	234.88
		01/10/2022 TO 01/11/2022	
EFT24870	OVERSBY CONSULTING PTY LTD	PAYMENT	-4840.00
INVOICE	OVERSBY CONSULTING PTY LTD	REVIEW OF LOT 9500 KELLY ROAD URBAN WATER MANAGEMENT PLAN SUBMITTED FOR	4840.00
		SUBDIVISIONAL DEVELOPMENT - STAGE 1 - INITIAL REVIEW & STAGE 2 PROVISION OF	
		COMMENTS/ADVICE AS PER PROPOSAL B22033	
EFT24871	AUSTRALIAN SERVICES UNION WESTERN	PAYMENT	-25.90
	AUSTRALIAN BRANCH		
INVOICE	AUSTRALIAN SERVICES UNION WESTERN	PAYROLL DEDUCTION 05/10/2022	25.90
FFT2 4072	AUSTRALIAN BRANCH	DAVASTAIT	2755 50
EFT24872	AMITY SIGNS	PAYMENT	-2755.50
INVOICE	AMITY SIGNS	1 X 1485MM X 742MM - SEMI-CIRCULAR SIGN, DOUBLE SIDED WITH UV PROTECTIVE	2128.50
		LAMINATE (FOR FORREST ST), 1 X 1480MM X 725MM - SEMI-CIRCULAR SIGN, DOUBLE	
		SIDED WITH UV PROTECTIVE LAMINATE (FOR BROCKMAN ST), 1 X 1495MM X 725MM -	
		SEMI-CIRCULAR SIGN, DOUBLE SIDED WITH UV PROTECTIVE LAMINATE (FOR JAYES RD)	
INVOICE	AMITY SIGNS	TRAFFIC SIGNS - D4-6 YELLOW & BLACK ARROW - SIZE A600X750, CHILD CARE CENTRE -	627.00
		BLUE + WHITE FONT - 150MM - DOUBLE SIDED WITH ARROW	
EFT24873	ALLENS TRAFFIC MANAGEMENT	PAYMENT	-17820.00
INVOICE	ALLENS TRAFFIC MANAGEMENT	TRAFFIC MANAGEMENT - BROOKHAMPTON RD, KIRUP GRIMWADE RD, THOMSON	17820.00
		BROOK RD, WILDMERE RD & CHARLEY CREEK RD	
EFT24874	GRIFFIN VALUATION ADVISORY	PAYMENT	-93822.40
INVOICE	GRIFFIN VALUATION ADVISORY	FOR THE VALUATION OF LAND, PROPERTY AND INFRASTRUCTURE ASSETS AND OPTIONAL	93822.40
		EXTRAS AS PER RFQ 286	
EFT24875	BALINGUP LIQUOR & GENERAL STORE	PAYMENT	-260.58
INVOICE	BALINGUP LIQUOR & GENERAL STORE	BALINGUP BFB - HEAVY DUTY BATTERIES - SEPT 2022	17.94
INVOICE	BALINGUP LIQUOR & GENERAL STORE	FERNDALE BFB - DIESEL PURCHASE - SEPT 2022	57.30
INVOICE	BALINGUP LIQUOR & GENERAL STORE	MULLALYUP BFB - DIESEL PURCHASE - SEPT 2022	130.69
INVOICE	BALINGUP LIQUOR & GENERAL STORE	MUNRO BFB - DIESEL PURCHASES - SEPT 2022	54.65
EFT24876	BALINGUP FRIENDS OF THE FOREST	PAYMENT	-500.00
INVOICE	BALINGUP FRIENDS OF THE FOREST	2022/2023 COMMUNITY GRANTS - COCKATOO BOXES	500.00
EFT24877	TARNYA DAWN BOX	PAYMENT	-99.47

INVOICE	TARNYA DAWN BOX	REIMBURSEMENT FOR CATERING DURING IT VISION TRAINING X 2 DAYS	99.47
EFT24878	B & B CABINETS	PAYMENT	-19054.20
INVOICE	B & B CABINETS	MAIN ADMINISTRATION REFURBISHMENT - CUSTOM FURNITURE FABRICATION - RFQ 298-22/23 (AWARD OF WORKSCOPE PURCHASE ORDER) - PRINCIPAL PLANNERS OFFICE \$5184.00 EX GST, - EHO OFFICE \$4414.00 EX GST, - ADMINISTRATION OFFICER \$1138.00 EX GST, - COPRRATE PLANNING/ GOVERNANCE MEDIA OFFICE \$4240.00 EX GST, - RECEPETION STORAGE CABINET \$2196.00 EX GST	19054.20
EFT24879	COATES HIRE OPERATIONS PTY LTD - BUNBURY BRANCH	PAYMENT	-6779.03
INVOICE	COATES HIRE OPERATIONS PTY LTD - BUNBURY BRANCH	GRIMWADE RD - HIRE OF ROLLER MULTI TYRE ADJUSTABLE BALLAST 24-27 T - 11062	6779.03
EFT24880	DUG CROSS ELECTRICS	PAYMENT	-1320.00
INVOICE	DUG CROSS ELECTRICS	APPLE FUN PARK - CHECK LIGHTS & BBQS, REPLACED ELEMENT IN BBQ	770.00
INVOICE	DUG CROSS ELECTRICS	PRESTON VILLAGE - UNIT 11 - REMOVE AND INSTALL NEW OVEN AND COOKTOP	550.00
EFT24881	CB TRAFFIC SOLUTIONS PTY LTD	PAYMENT	-1465.20
INVOICE	CB TRAFFIC SOLUTIONS PTY LTD	PROVIDE TWO PERSON STOP & SLOW TRAFFIC MANAGEMENT SERVICES , O/S LOT 1252 GOLDSWORTHY UPPER CAPEL ROAD , 6TH SEPTEMBER 8AM START ON SITE	1465.20
EFT24882	COMPUTER WEST	PAYMENT	-900.00
INVOICE	COMPUTER WEST	MICROSOFT AZURE CLOUD - REMOTE LABOUR & PHONE SUPPORT, CONFIGURATION, SETUP AND HANDOVER	900.00
EFT24883	CS LEGAL	PAYMENT	-22.00
INVOICE	CS LEGAL	RATES - DEFAULT JUDGMENT APPLICATION	22.00
EFT24884	REBECCA CAIRNS	PAYMENT	-910.00
INVOICE	REBECCA CAIRNS	DBK REC CTR - GROUP FITNESS CLASSES INSTRUCTOR - SEPT 2022	910.00
EFT24885	DONNYBROOK MEDICAL SERVICES	PAYMENT	-960.00
INVOICE	DONNYBROOK MEDICAL SERVICES	PRE-EMPLOYMENT MEDICAL - P/T CUSTOMER SERVICE	165.00
INVOICE	DONNYBROOK MEDICAL SERVICES	PRE-EMPLOYMENT MEDICAL - P/T CUSTOMER SERVICE	165.00
INVOICE	DONNYBROOK MEDICAL SERVICES	FULL FUNCTION PRE-EMPLOYMENT MEDICAL - P&G	315.00
INVOICE	DONNYBROOK MEDICAL SERVICES	FULL FUNCTION PRE-EMPLOYMENT MEDICAL - P&G	315.00
EFT24886	DONNYBROOK NEWSAGENCY	PAYMENT	-15.20
INVOICE	DONNYBROOK NEWSAGENCY	ADMIN/OFFICE PUBLICATIONS SUPPLIED FOR THE MONTH OF AUGUST 2022	15.20
EFT24887	DONNYBROOK TYRE SERVICE	PAYMENT	-315.50
INVOICE	DONNYBROOK TYRE SERVICE	DB193 MOWER - ROPE PLUG REPAIRS	27.50

INVOICE	DONNYBROOK TYRE SERVICE	DB102 P&G UTE - REPAIR TYRE, DB193 TRACTOR MOWER - NEW TYRE	288.00
EFT24888	DONNYBROOK DISTRICT HIGH SCHOOL	PAYMENT	-486.75
INVOICE	DONNYBROOK DISTRICT HIGH SCHOOL	DBK LIBRARY - RATES FOR SHARED BIN SERVICE 2022/23	486.75
EFT24889	DONNYBROOK FARM SERVICE	PAYMENT	-1233.52
INVOICE	DONNYBROOK FARM SERVICE	MISC GOODS AND SERVICES - SEPETEMBER 2022, P&G - RAPID SET CEMENT	17.82
INVOICE	DONNYBROOK FARM SERVICE	MISC GOODS AND SERVICES - SEPETEMBER 2022, P&G - ROUNDUP	185.00
INVOICE	DONNYBROOK FARM SERVICE	BALINGUP P&G - 1 ROLL RINGLOCK	279.40
INVOICE	DONNYBROOK FARM SERVICE	MISC GOODS AND SERVICES - SEPETEMBER 2022, P&G - HERBICIDE	49.50
INVOICE	DONNYBROOK FARM SERVICE	MISC GOODS AND SERVICES - SEPETEMBER 2022, P&G - NYLON WOOLPACKS	39.60
INVOICE	DONNYBROOK FARM SERVICE	RANGERS - 1X 20 KG BAG OF DOG FOOD FOR POUND	42.90
INVOICE	DONNYBROOK FARM SERVICE	DBK REC CTR - 220LTR DRUM OF SODIUM HYPOCHLORITE & DELIVERY	404.80
INVOICE	DONNYBROOK FARM SERVICE	MISC GOODS AND SERVICES - SEPETEMBER 2022, P&G - STORMPRO PIPE	214.50
EFT24890	DONNYBROOK FRESH SUPA IGA	PAYMENT	-398.12
INVOICE	DONNYBROOK FRESH SUPA IGA	ADMIN - 3 X 3L HI-LO MILK, 2 X 3L FULL CREAM MILK	34.80
INVOICE	DONNYBROOK FRESH SUPA IGA	W&S ADMIN - MILK, TEA & COFFEE	71.58
INVOICE	DONNYBROOK FRESH SUPA IGA	ADMIN - 3 X 3L HI-LO MILK, 2 X 3L FULL CREAM MILK	29.00
INVOICE	DONNYBROOK FRESH SUPA IGA	W&S ADMIN - MILK, COFFEE & GENERAL GROCERIES	14.59
INVOICE	DONNYBROOK FRESH SUPA IGA	DISHWASHING LIQUID FOR PRESTON RETIREMENT VILLAGE COMMUNITY CENTRE	9.40
INVOICE	DONNYBROOK FRESH SUPA IGA	MORNING TEA - STAFF MEETING 21.09.2022, CATERING - COUNCIL MEETING 21.09.2022	54.05
INVOICE	DONNYBROOK FRESH SUPA IGA	ADMIN - 2 X 3LTR FULL CREAM MILK, 3 X 3LTR HI-LO MILK	29.00
INVOICE	DONNYBROOK FRESH SUPA IGA	DBK REC CTR - FOOD AND LOLLIES FOR TEDDY BEARS PICNIC	21.93
INVOICE	DONNYBROOK FRESH SUPA IGA	CATERING - COUNCIL MEETING 28.09.2022	66.84
INVOICE	DONNYBROOK FRESH SUPA IGA	DEPOT - MILK	23.88
INVOICE	DONNYBROOK FRESH SUPA IGA	PRESTON VILLAGE COMMUNITY CENTRE - CLEANING SUPPLIES (DOMESTOS & BROOM)	43.05
EFT24892	ALAN JAMES DOHERTY	PAYMENT	-747.00
INVOICE	ALAN JAMES DOHERTY	RATES REFUND	747.00
EFT24893	EMERG SOLUTIONS PTY LTD	PAYMENT	-225.00
INVOICE	EMERG SOLUTIONS PTY LTD	LOWDEN BFB - BART SUBSCRIPTION RENEWAL	225.00
EFT24894	FAIRTEL PTY LTD	PAYMENT	-154.00
INVOICE	FAIRTEL PTY LTD	DONNYBROOK SES - PHONE AND NBN SERVICE	154.00

SHIRE OF DONNYBROOK BALINGUP SCHEDULE OF ACCOUNTS PAID UNDER DELEGATION (NO 3.1) IS PRESENTED FOR PUBLIC INFORMATION PAYMENTS FROM 1 OCTOBER TO 31 OCTOBER 2022

EFT24895	FRONTLINE FIRE & RESCUE	PAYMENT	-6640.31
INVOICE	FRONTLINE FIRE & RESCUE	5 X WHITE BR9 CAP STYLE HELMET WITH NECK FLAP, TORCH, TORCH HOLDER AND VISOR	4964.61
		FOR BRIGADE SPARES., BEELERUP BFB - 2 X REPLACEMENT BR9 CAP STYLE HELMET	
		VISORS, 2 X YELLOW LIEUTENANT BR9 CAP STYLE HELMETS WITH NECK FLAP, TORCH,	
		TORCH HOLDER AND VISOR FOR STOCK, 20X A CLASS FOAM FOR ALL BRIGADES	
INVOICE	FRONTLINE FIRE & RESCUE	MULLALYUP BFB - 1X SET OF SIZE UK9 VULCAN WILDLAND W/ZIP KIT BOOTS, 1X SET OF	1675.70
		SIZE UK10 VULCAN WILDLAND W/ZIP KIT BOOTS, BALINGUP BFB - 1X SET OF SIZE UK6	
		VULCAN WILDLAND W/ZIP KIT BOOTS, ALL BRIGADES - 5X SET OF LARGE BRACES, 5X SET	
		OF MEDIUM BRACES AND 5X SET OF SMALL BRACES, ALL BRIGADES - 5X TORCH BRACKET	
		FOR BR9_CAP STYLE HELMET (MAINTENANCE)	
EFT24896	JOHN WILLIAM FALLON	PAYMENT	-788.16
INVOICE	JOHN WILLIAM FALLON	RATES REFUND	788.16
EFT24897	JODIE HENCO	PAYMENT	-11.00
INVOICE	JODIE HENCO	DBK LIBRARY - REIMBURSEMENT OF WORKING WITH CHILDREN CHECK	11.00
EFT24898	IT VISION	PAYMENT	-2986.50
INVOICE	IT VISION	ALL STAFF RECORDS TRAINING (2 DAYS ONSITE)	2986.50
EFT24899	INNERSPACE COMMERCIAL INTERIORS	PAYMENT	-5016.00
INVOICE	INNERSPACE COMMERCIAL INTERIORS	MAIN ADMIN REFURBISHMENT - FURNITURE FITOUT - QUOTATION REFERENCE:	5016.00
		SOF33580-6A	
EFT24900	JONNO'S HANDYMAN AND CARPENTRY SERVICES	PAYMENT	-728.75
INVOICE	JONNO'S HANDYMAN AND CARPENTRY SERVICES	MINNINUP COTTAGES 2022/2023 - GROUND MAINTENANCE AND GARDENING	74.25
INVOICE	JONNO'S HANDYMAN AND CARPENTRY SERVICES	LANGLEY VILLAS 2022/2023 - GROUND MAINTENANCE AND GARDENING	99.00
INVOICE	JONNO'S HANDYMAN AND CARPENTRY SERVICES	PRESTON VILLAGE - 2022/2023 GROUND MAINTENANCE AND GARDENING	68.20
INVOICE	JONNO'S HANDYMAN AND CARPENTRY SERVICES	PRESTON RETIREMENT VILLAGE - UNIT 13 - LIMESTONE AND PAVERS CLEANING, REMOVE	487.30
		ALL BLINDS AND CURTAINS, CHANGE LIGHT BULBS	
EFT24901	JCW ELECTRICAL GROUP	PAYMENT	-12358.50

SHIRE OF DONNYBROOK BALINGUP SCHEDULE OF ACCOUNTS PAID UNDER DELEGATION (NO 3.1) IS PRESENTED FOR PUBLIC INFORMATION PAYMENTS FROM 1 OCTOBER TO 31 OCTOBER 2022

INVOICE	JCW ELECTRICAL GROUP	ELECTRICAL COMPLIANCE WORKS FROM RECENT AUDIT - BALINGUP COMMUNITY HALL -	7656.00
		12 X PULSET RCBO WITH CLIPSAL RCBE, BALINGUP COMMUNITY CENTRE -1 X WILCO	
		RCD240/30 WITH CLIPSAL 240/30, DONNYBROOK ADMIN CENTRE - 2 X PULSET RCBO	
		WITH CLIPSAL RCBE, DONNYBROOK CHILD HEALTH AND PLAYGROUP - 4 X WILCO RCBM	
		WITH CLIPSAL 240/30, DENTAL SURGERY (116A NORTH BUILDING) - 5 X REPLACE	
		'RECALLED' QUICKLAG RCD'S WITH QUICKLAG COMPLIANT RCD'S, DONNYBROOK	
		VISITORS CENTRE - 1 X WILCO RCD240/30 WITH CLIPSAL 240/30, WORKS AND SERVICES	
		OFFICE (OLD DENTAL) - ADDITIONAL RCD'S TO 4 CIRCUITS THAT DO NOT HAVE RCD	
		PROTECTION WITH CLIPSAL 4RCBE, PROVIDE RCD LOG BOOKS TO EACH OF THE	
		BUILDINGS, RECORD RCD'S AND THE RESULTS	
INVOICE	JCW ELECTRICAL GROUP	DONNYBROOK RECREATION CENTRE - 24HR GYM - ELECTRICAL WORKS, QUOTE	4702.50
		INCLUSIONS, 1 DISCONNECTION, INVESTIGATIONS AND REWIRING, 1 EXTERNAL SENSOR	
		LIGHT, 2 INTERNAL SENSORS, 1 TESTING AND COMMISSIONING	
EFT24902	LGISWA	PAYMENT	-333038.90
INVOICE	LGISWA	2022/23 MEMBERS CONTRIBUTION CREDIT - INSTALMENT 1	-15172.10
INVOICE	LGISWA	BUSHFIRE INSURANCE 2022/23, COMMERCIAL CRIME & CYBER LIABILITY INSURANCE	43637.88
		2022/23, MANAGEMENT LIABILITY INSURANCE 2022/23, PERSONAL ACCIDENT	
		INSURANCE 2022/23. TRAVEL INSURANCE 2022/23	
INVOICE	LGISWA	WORKERS COMPENSATION INSURANCE EXPENSES 2022/23	114000.00
INVOICE	LGISWA	PUBLIC LIABILITY INSURANCE 2022/23	27176.18
INVOICE	LGISWA	SHIRE & BFB INSURANCE EXPENSES 2022/23	54697.14
INVOICE	LGISWA	BUILDING INSURANCE EXPENSES - PROPERTY INSURANCE 2022/23	108699.80
EFT24903	MG SETTLEMENTS	PAYMENT	-747.00
INVOICE	MG SETTLEMENTS	RATES REFUND	747.00
EFT24904	METLAM AUSTRALIA PTY LTD	PAYMENT	-513.02
INVOICE	METLAM AUSTRALIA PTY LTD	APEX PARK - 5 X VERTICAL SOAP DISPENSERS - ML602AR ELIPSE	513.02
EFT24905	MJB INDUSTRIES PTY LTD	PAYMENT	-12134.17
INVOICE	MJB INDUSTRIES PTY LTD	GRIMWADE GREENBUSHES RD - PIPEWORK AS PER QUOTE - Q-048605 + TRANSPORT TO	4960.51
		DONNYBROOK SHIRE DEPOT	
INVOICE	MJB INDUSTRIES PTY LTD	UPPER CAPEL RD - PIPEWORK AS PER QUOTE - Q-048605 + TRANSPORT TO DONNYBROOK	2141.27
INIV (OLCE	MAID INIDIUGEDIES DEVLETS	SHIRE DEPOT	F033.33
INVOICE	MJB INDUSTRIES PTY LTD	CUNDINUP KIRUP RD - DRAINAGE PIPEWORK - AS PER QUOTE - Q-048605 + TRANSPORT	5032.39
EFT24906	MICROSOFT REGIONAL SALES CORPORATION	TO DONNYBROOK SHIRE DEPOT PAYMENT	-1822.70
EF124300	INICAUSURI REGIONAL SALES CORPORATION	PATIVIEW	-1022./0

INVOICE	MICROSOFT REGIONAL SALES CORPORATION	MICROSOFT EMAIL SERVICE MONTHLY PAYMENT 26/08/2022 TO 25/09/2022, OFFICE 365	1542.75
		BUSINESS PREMIUM & EXCHANGE ONLINE	
INVOICE	MICROSOFT REGIONAL SALES CORPORATION	MICROSOFT EMAIL SERVICE MONTHLY PAYMENT 26/08/2022 TO 25/09/2022, OFFICE 365	36.30
		BUSINESS PREMIUM & EXCHANGE ONLINE	
INVOICE	MICROSOFT REGIONAL SALES CORPORATION	MICROSOFT EMAIL SERVICE MONTHLY PAYMENT 26/08/2022 TO 25/09/2022, OFFICE 365	189.20
		BUSINESS PREMIUM & EXCHANGE ONLINE	
INVOICE	MICROSOFT REGIONAL SALES CORPORATION	MICROSOFT EMAIL SERVICE MONTHLY PAYMENT 26/08/2022 TO 25/09/2022, OFFICE 365	54.45
FFT2 4007	A 4 1 C DE ODI UTA 45 NT	BUSINESS PREMIUM & EXCHANGE ONLINE	205 50
EFT24907	MILLS RECRUITMENT	PAYMENT	-995.50
INVOICE	MILLS RECRUITMENT	REVIEW OF THE CURRENT CEO CONTRACT, INCLUDING CHECKING TO ENSURE	995.50
		ADHERENCE WITH CURRENT GUIDELINES, DISCUSSION OF CURRENT CONTRACT WITH	
		CEO AND SHIRE PRESIDENT, FACILITATION OF NEGOTIATIONS WITH RELEVANT PARTIES	
		ON MATTERS ARISING/POTENTIAL CHANGES TO THE CONTRACT, PREPARATION OF NEW	
	2	CONTRACT AND ACCOMPANYING REPORT TO COLINCII	
EFT24908	OFFICEWORKS	PAYMENT	-1033.45
INVOICE	OFFICEWORKS	DBK REC CENTRE - PRINTER TONER, CDO - FILING SUPPLIES	692.50
INVOICE	OFFICEWORKS	GOVERNANCE - ERGONOMIC KEYBOARD AND MOUSE	340.95
EFT24909	PRESTON VALLEY MAINTENANCE	PAYMENT	-3371.50
INVOICE	PRESTON VALLEY MAINTENANCE	DBK REC CTR - REMOVE EXTERIOR GYM DOOR AND REPLACE SO IT OPENS OUTWARDS.	1116.50
		INSTALL CHECKER PLATE.	
INVOICE	PRESTON VALLEY MAINTENANCE	MAIN ADMIN REFURBISHMENT - SKIRTING INSTALLATION, CEILING PATCH, KITCHEN	2255.00
		DOOR REFURBISHMENT AND UNDERCUT, BI-FOLD DOOR TRIM	
EFT24910	PFD FOOD SERVICE PTY LTD	PAYMENT	-266.50
INVOICE	PFD FOOD SERVICE PTY LTD	DBK REC CTR - KIOSK ICE CREAM STOCK	266.50
EFT24911	PRESTON POWER EQUIPMENT	PAYMENT	-1087.20
INVOICE	PRESTON POWER EQUIPMENT	MISC GOODS AND SERVICES - SEPTEMEBER 2022, P&G - STIHL NYLON LINE	65.00
INVOICE	PRESTON POWER EQUIPMENT	MISC GOODS AND SERVICES - SEPTEMEBER 2022, P&G - GASKET SET	7.00
INVOICE	PRESTON POWER EQUIPMENT	MISC GOODS AND SERVICES - SEPTEMEBER 2022, P&G - SYNTHPLUS BAR & CUTTER LUBE, EDGER BLADES	69.00
INVOICE	PRESTON POWER EQUIPMENT	DONNYBROOK SES - PURCHASE OF A NEW CHAINSAW AND ACCESSORIES AS PER QUOTE	946.20
III V OICE	THESTONY OWEN EQUITIVELY	#549. THIS WILL REPLACE AN EXISTING U/S CHAINSAW	540.20
EFT24912	PRIME INDUSTRIAL PRODUCTS	PAYMENT	-878.57
INVOICE	PRIME INDUSTRIAL PRODUCTS	DB193 MOWER - PRECISION TUBE 50MM X 1M	121.66
INVOICE	PRIME INDUSTRIAL PRODUCTS	P&G - STEEL CHANNEL 180X75X6M, FLAT BAR 180X10X6M	756.91
EFT24913	ALFIO VINCENT PATANE (JNR)	PAYMENT	-101.50

SHIRE OF DONNYBROOK BALINGUP SCHEDULE OF ACCOUNTS PAID UNDER DELEGATION (NO 3.1) IS PRESENTED FOR PUBLIC INFORMATION

PAYMENTS FROM 1 OCTOBER TO 31 OCTOBER 2022

INVOICE	ALFIO VINCENT PATANE (JNR)	DBK REC CTR - REIMBURSEMENT FOR PURCHASE OF ARTS & CRAFTS EQUIPMENT, STORAGE TUBS & VOLLEY BALLS	101.50
EFT24914	REECE PTY LTD	PAYMENT	-1043.81
INVOICE	REECE PTY LTD	DONNYBROOK AYERS GARDEN MAIN ABLUTION, CUSTOMER ORDER NO. 437113062 - HAND DRYER ECLIPSE SLIMLINE AUTO WHITE (4800060) 2UNITS PLUS DELIVERY FEE - GROUND FLOOR ONLY	1043.81
EFT24915	SOUTHERN LOCK & SECURITY	PAYMENT	-140.43
INVOICE	SOUTHERN LOCK & SECURITY	DBK SES - ALARM MONITORING SERVICE 01/10/2022 TO 31/12/2022	140.43
EFT24916	SOS OFFICE EQUIPMENT	PAYMENT	-157.27
INVOICE	SOS OFFICE EQUIPMENT	PHOTOCOPIER EXPENSES - ADJUSTMENT FOR OLD TO REPLACEMENT COPIER	0.57
INVOICE	SOS OFFICE EQUIPMENT	ADJUSTMENT TO METER READINGS FOR MAY 2022 - READINGS ORIGINALLY ESTIMATED DUE TO ERROR AT SOS	-1355.11
INVOICE	SOS OFFICE EQUIPMENT	W&S PHOTOCOPIER METER READ EXPENSES - AUG 2022	366.28
INVOICE	SOS OFFICE EQUIPMENT	PHOTOCOPIER METER READINGS X 3 MACHINES - AUG 2022	431.65
INVOICE	SOS OFFICE EQUIPMENT	DEVELOPMENT SERVICES PHOTOCOPIER METER READINGS - SEPT 2022	33.30
INVOICE	SOS OFFICE EQUIPMENT	PHOTOCOPIER METER READINS X 3 MACHINES - SEPT 2022	680.58
EFT24917	BUNBURY TRUCKS	PAYMENT	-165.00
INVOICE	BUNBURY TRUCKS	DB4170 TIP TRUCK - DIAGNOSE ISSUE & REPAIRS TO HEATER	165.00
EFT24918	STATEWIDE BEARINGS	PAYMENT	-158.40
INVOICE	STATEWIDE BEARINGS	SUNDRY PLANT - 4 X BEARING UC206-20R3 TRIPLE SEAL	88.44
INVOICE	STATEWIDE BEARINGS	DB606 TRACTOR MOWER - SEALS	69.96
EFT24919	SOUTHWEST ELECTRICAL & COMMUNICATION	PAYMENT	-1965.15
INVOICE	SOUTHWEST ELECTRICAL & COMMUNICATION	ADMIN BUILDING REFURBISHMENT - LIGHTING UPGRADES - QUOTE QU-001103	1965.15
EFT24920	ST CATHERINE'S ON PARK	PAYMENT	-376.00
INVOICE	ST CATHERINE'S ON PARK	ACCOMMODATION FOR PRINCIPAL PROJECT MANAGER 18 & 19 SEPT 2022 FOR PROJECT MANAGEMENT WORKSHOP	376.00
EFT24921	SOUTH WEST COMMERCIAL FLOOR COVERINGS	PAYMENT	-20526.00
INVOICE	SOUTH WEST COMMERCIAL FLOOR COVERINGS	MAIN ADMIN REFURBISMENT - LABOUR FOR INSTALLATION OF CARPET	4151.00
INVOICE	SOUTH WEST COMMERCIAL FLOOR COVERINGS	MAIN ADMIN REFURBISHMENT - CARPET SUPPLY ONLY PLUS DELIVERY	16375.00
EFT24922	TELSTRA - MELBOURNE ACCOUNTS	PAYMENT	-669.16
INVOICE	TELSTRA - MELBOURNE ACCOUNTS	TELEPHONE - ARGYLE/IRISHTOWN BFB	40.00
INVOICE	TELSTRA - MELBOURNE ACCOUNTS	TELEPHONE - RETICULATION CONNECTIONS X 3, ADMIN MOBILE PHONE PLANS X 3	382.98
INVOICE	TELSTRA - MELBOURNE ACCOUNTS	ADMIN - NBN MODEM	210.00

INVOICE	TELSTRA - MELBOURNE ACCOUNTS	TELEPHONE - BLN LIBRARY	36.18
EFT24923	WA TREASURY CORPORATION	PAYMENT	-21206.55
INVOICE	WA TREASURY CORPORATION	LOAN 90 DBK COUNTRY CLUB SYNTHETIC PLAYING SYRFACE - CAPITAL PAYMENT & INTEREST PAYMENT, LOAN 93 TUIA LODGE FIRE SUPRESSION SYSTEM - CAPITAL PAYMENT & INTEREST PAYMENT	21206.55
EFT24924	TOLL TRANSPORT PTY LTD	PAYMENT	-218.57
INVOICE	TOLL TRANSPORT PTY LTD	DB271 SWEEPER - MAIN BRUSH REPLACEMENT - FREIGHT EXPENSES	218.57
EFT24925	TOTAL TOOLS BUNBURY	PAYMENT	-1080.00
INVOICE	TOTAL TOOLS BUNBURY	MAIN ADMIN REFURBISHMENT - GENERAL MINOR MATERIALS AND CONSUMABLES PURCHASES	1080.00
EFT24926	SYNERGY	PAYMENT	-16779.25
INVOICE	SYNERGY	ELECTRICITY - RAC CHARGING STATION 16/08/2022 TO 19/09/2022	251.87
INVOICE	SYNERGY	ELECTRICITY - DONNYBROOK RECREATION CENTRE 16/08/2022 TO 19/09/2022	7554.23
INVOICE	SYNERGY	ELECTRICITY - STANDPIPE - WADE RD - THOMSON BROOK BFB 23/07/2022 TO 19/09/2022	113.51
INVOICE	SYNERGY	ELECTRICITY - ESL EXPENDITURE - LOWDEN BFB 22/07/2022 TO 19/09/2022	191.41
INVOICE	SYNERGY	ELECTRICITY - WORKS DEPOT - DONNYBROOK 22/07/2022 TO 19/09/2022	871.99
INVOICE	SYNERGY	ELECTRICITY - MINNINUP COTTAGES UNIT 8 - VACANT 30/07/2022 TO 28/09/2022	65.74
INVOICE	SYNERGY	ELECTRICITY - STREET LIGHTING 25/08/2022 TO 24/09/2022	7730.50
EFT24927	WA LOCAL GOVERNMENT ASSOCIATION	PAYMENT	-330.00
INVOICE	WA LOCAL GOVERNMENT ASSOCIATION	WALGA - PEOPLE AND CULTURE SEMINAR 21ST OCTOBER 2022 - HR	330.00
EFT24928	WESTRAC EQUIPMENT PTY LTD	PAYMENT	-61.57
INVOICE	WESTRAC EQUIPMENT PTY LTD	DB4517 GRADER - FUEL FILTER X2 299-8229, AIR LINE 6D-9855, INJECTOR SEALS X6 517-8243, BREATHER 8T-0336	61.57
EFT24929	WORK CLOBBER	PAYMENT	-667.40
INVOICE	WORK CLOBBER	W&S TECHNICAL OFFICER UNIFORM/PROTECTIVE CLOTHING	667.40
EFT24930	ZIPFORM	PAYMENT	-5376.20
INVOICE	ZIPFORM	RATES NOTICES 2022/2023 , PRINTING NOTICES, ENVELOPES & PRESIDENTS LETTER/RATES BROCHURE, INSERT NOTICE, ESL, FIREBREAK ORDER, & BIN CALENDAR INTO ENVELOPE, SORT & SEAL, NO BASE STOCK REQUIRED, QUOTE REF 84107 (30/06/2022)	4929.04
INVOICE	ZIPFORM	DL SECRETIVE W/F SELF SEAL ENVELOPES PRINTED 1 COLOUR ON ONE SIDE ONLY (CODE 140034)	447.16
EFT24930A	SHIRE OF DONNYBROOK BALINGUP	PAYMENT	-144997.16

INVOICE	SHIRE OF DONNYBROOK BALINGUP	PAYROLL FOR PERIOD ENDING 05/10	144997.16
EFT24931	JUDITH ANNE O'HARA	PAYMENT	-505.00
INVOICE	JUDITH ANNE O'HARA	DBK REC CTR - GROUP FITNESS CLASS INSTRUCTOR - SEP/OCT 2022	505.00
EFT24932	DONNYBROOK MOTEL	PAYMENT	-23100.00
INVOICE	DONNYBROOK MOTEL	SHERP - RELOCATION ACCOMMODATION ONLY - MINNINUP RESIDENTS DEPOSIT	23100.00
		PAYABLE	
EFT24932A	SG FLEET AUSTRALIA PTY LIMITED	PAYMENT	-970.64
INVOICE	SG FLEET AUSTRALIA PTY LIMITED	LEASE PAYMENT FOR CESM VEHICLE FOR PERIOD 09/10/2022 TO 08/11/2022	970.64
EFT24932B	SHIRE OF DONNYBROOK BALINGUP	PAYMENT	-144587.14
INVOICE	SHIRE OF DONNYBROOK BALINGUP	PAYROLL FOR PERIOD ENDING 19/10	144587.14
EFT24933	AUSTRALIA POST - ACCOUNTS	PAYMENT	-4550.77
INVOICE	AUSTRALIA POST - ACCOUNTS	SHIRE POSTAGE - SEPTEMBER 2022	4550.77
EFT24934	ABC FILTER EXCHANGE	PAYMENT	-33.00
INVOICE	ABC FILTER EXCHANGE	DBK REC CTR - NEW FILTERS FOR KITCHEN EXTRACTOR FAN	33.00
EFT24935	AUSTRALIAN SERVICES UNION WESTERN AUSTRALIAN BRANCH	PAYMENT	-25.90
INVOICE	AUSTRALIAN SERVICES UNION WESTERN AUSTRALIAN BRANCH	PAYROLL DEDUCTION 19/10/2022	25.90
EFT24936	AMITY SIGNS	PAYMENT	-253.00
INVOICE	AMITY SIGNS	BROOKHAMPTON RD - SUPPLY -W6-3 SIGN (MOTHER AND CHILD CROSSING SIGN) X 2	253.00
EFT24937	ALL-TECH PLUMBING	PAYMENT	-577.50
INVOICE	ALL-TECH PLUMBING	EGAN PARK DBK - CARRY OUT BACKFLOW DEVICE TEST (CHECK BFD NUMBER THERE ARE 2 BFD'S AT PARK), JAYES RD BLGP - CARRY OUT BACKFLOW DEVICE TEST ADJACENT TO BLGP DEPOT	577.50
EFT24938	ALLENS TRAFFIC MANAGEMENT	PAYMENT	-14913.80
INVOICE	ALLENS TRAFFIC MANAGEMENT	SANDHILLS RD - TRAFFIC MANAGEMENT - 13/7/2022 TO 25/9/2022	3110.25
INVOICE	ALLENS TRAFFIC MANAGEMENT	TRAFFICE MANAGEMENT - GRIMWADE, SOUTHAMPTON, HAY AND RAVENSCLIFFE ROADS	8408.40
INVOICE	ALLENS TRAFFIC MANAGEMENT	TRAFFIC MANAGEMENT - MAILMAN, NIEUWENHUYZE & SANDHILLS ROADS	3395.15
EFT24939	A & R MACHINERY	PAYMENT	-2664.63
INVOICE	A & R MACHINERY	DB606 TRACTOR MOWER - FRONT WINDSCREEN & PLUS FRIEGHT	956.34
INVOICE	A & R MACHINERY	DB193 TRACTOR MOWER - DECK CASTOR WHEEL PARTS	1687.16
INVOICE	A & R MACHINERY	DB898 MOWER - ENGINE FILTER HH150-32094	21.13

EFT24940	AUSSIE BROADBAND LIMITED	PAYMENT	-121.90
INVOICE	AUSSIE BROADBAND LIMITED	W&S ADMIN - MONTHLY INTERNET SERVICE - 07/10/2022 TO 06/11/2022	121.90
EFT24941	BUNNINGS GROUP LIMITED	PAYMENT	-652.10
INVOICE	BUNNINGS GROUP LIMITED	DBK CEMETERY - SHEET 1200X2400 MARINE PLY	155.08
INVOICE	BUNNINGS GROUP LIMITED	MAIN ADMIN REFURBISHMENT - GENERAL AND MINOR MATERIALS AND CONSUMABLE PURCHASES	461.20
INVOICE	BUNNINGS GROUP LIMITED	DBK REC CTR - DROP OVER CABLE COVER X2	35.82
EFT24942	BUILDING AND CONSTRUCTION INDUSTRY TRAINING FUND	PAYMENT	-1138.97
INVOICE	BUILDING AND CONSTRUCTION INDUSTRY TRAINING FUND	BCITF LEVY COLLECTIONS - AUGUST 2022	1138.97
EFT24943	BDA TREE LOPPING	PAYMENT	-16632.00
INVOICE	BDA TREE LOPPING	TREE PRUNING - SEPTEMBER 2022, VC MITCHELL PARK - TREE PRUNING - SEPTEMBER 2022, STORM DAMAGE - TREE PRUNING - SEPTEMBER 2022, DBK ARBORETUMN - TREE PRUNING - SEPTEMBER 2022	16632.00
EFT24944	BLUE FORCE PTY LTD	PAYMENT	-208.82
INVOICE	BLUE FORCE PTY LTD	PRESTON VILLAGE - MONTHLY EMERGENCY HELP MONITORING - SEPTEMBER 2022	208.82
EFT24945	BAILEYS FERTILISERS	PAYMENT	-656.70
INVOICE	BAILEYS FERTILISERS	SOIL TESTING AT VARIOUS SHIRE SITES - EGAN PARK, VC MITCHELL PARK & BALINGUP OVAL	656.70
EFT24946	BUNBURY HARVEY REGIONAL COUNCIL	PAYMENT	-4811.48
INVOICE	BUNBURY HARVEY REGIONAL COUNCIL	ORGANICS DISPOSAL - SEPT 2022	4811.48
EFT24947	BARK ENVIRONMENTAL PTY LTD	PAYMENT	-1850.00
INVOICE	BARK ENVIRONMENTAL PTY LTD	DIEBACK RE-CHECK OF SCRUBBIRD ROAD GRAVEL PIT AS PER QUOTE REF BARK12022	1850.00
EFT24948	BEACHSIDE BUILDING AND MAINTENANCE	PAYMENT	-13470
INVOICE	BEACHSIDE BUILDING AND MAINTENANCE	MAIN ADMIN REFURBISHMENT - CENTRAL AREA PAINTING WORKS - INTERNAL PAINTING RFQ 299 -22/23 - PAINTING VALUE ADDED, PREPARATION AND TWO COATS OF WATTYL ULTRA LOW SHEEN TO ALL INTERNAL WALLS, PREPARATION, ONE COAT OF GRANO-PRIME AND TWO COATS OF WATTYL CEILING TONED WHITE TO ALL INTERNAL CEILINGS, PREPARATION, ONE COAT OF PRIMER/SEALER/ UNDERCOAT (OIL BASED ON TIMBER) AND ONE COAT OF ENAMEL TOP COAT TO DOORS, FRAMES, SKIRTING, TIMBER WINDOWS AND SILLS, PREPARATION INCLUDES AS REQUIRED THOROUGH SANDING	3200

SHIRE OF DONNYBROOK BALINGUP SCHEDULE OF ACCOUNTS PAID UNDER DELEGATION (NO 3.1) IS PRESENTED FOR PUBLIC INFORMATION PAYMENTS FROM 1 OCTOBER TO 31 OCTOBER 2022

INVOICE	BEACHSIDE BUILDING AND MAINTENANCE	MAIN ADMIN REFURBISHMENT - EAST WING PAINTING WORKS - INTERNAL PAINTING	
		RFQ 299 -22/23 - PREPARATION, (P/S/U TO BRICKWORK A/S/U TO BARE GYPROCK) AND	
		TWO COATS OF WATTYL ULTRA LOW SHEEN TO ALL INTERNAL WALLS, PREPARATION,	
		ONE COAT OF GRANO-PRIME AND TWO COATS OF WATTYL CEILING TONED WHITE TO	
		ALL INTERNAL CEILINGS, PREPARATION, ONE COAT OF PRIMER/SEALER/UNDERCOAT (OIL	
		BASED ON TIMBER) AND ONE COAT OF ENAMEL TOP COAT TO DOORS, FRAMES,	
		SKIRTING, TIMBER WINDOWS AND SILLS, PREPARATION INCLUDES AS REQUIRED	10270
EFT24949	BLACKWOOD RIVER ARTS TRAIL INC	PAYMENT	-2000.00
INVOICE	BLACKWOOD RIVER ARTS TRAIL INC	2022/2023 MAJOR COMMUNITY GRANT FUNDING SCHEME - EVENT SPONSORSHIP - 2023	2000.00
		BLACKWOOD RIVER ARTS TRAIL	
EFT24950	CITY & REGIONAL FUELS	PAYMENT	-19791.37
INVOICE	CITY & REGIONAL FUELS	FUEL EXPENSES - SEPT 2022	19791.37
EFT24951	CLEANAWAY OPERATIONS PTY LTD	PAYMENT	-1999.73
INVOICE	CLEANAWAY OPERATIONS PTY LTD	BLN TRANSFER STN - CLEAR 4.5M RECYCLING WASTE BINS - SEPTEMBER 2022	294.14
INVOICE	CLEANAWAY OPERATIONS PTY LTD	BLN TRANSFER STN - CLEAR 4.5M & 9M GENERAL WASTE BINS - SEPTEMBER 2022	1705.59
EFT24952	COATES CIVIL CONSULTING PTY LTD	PAYMENT	-3388.00
INVOICE	COATES CIVIL CONSULTING PTY LTD	UNDERTAKE DESIGN WORK FOR SOUTHAMPTON ROAD BALINGUP, ROAD RESURFACING	3388.00
		FOOTPATH CONSTRUCTION AND DRAINAGE	
EFT24953	CLEANAWAY	PAYMENT	-23218.19
INVOICE	CLEANAWAY	REFUSE COLLECTION - SEPT 2022	23218.19
EFT24954	CROWN PROMENADE PERTH	PAYMENT	-1566.00
INVOICE	CROWN PROMENADE PERTH	WALGA CONFERENCE 2-4 OCTOBER 2022 - ACCOMMODATION FOR CR WRINGE	340.00
INVOICE	CROWN PROMENADE PERTH	WALGA CONFERENCE 2-4 OCTOBER 2022 - ACCOMMODATION FOR CR MILLS	340.00
INVOICE	CROWN PROMENADE PERTH	WALGA CONFERENCE 2-4 OCTOBER 2022 - ACCOMMODATION FOR FOR CEO	376.00
INVOICE	CROWN PROMENADE PERTH	WALGA CONFERENCE 2-4 OCTOBER 2022 - ACCOMMODATION FOR FOR CR GLOVER	340.00
INVOICE	CROWN PROMENADE PERTH	WALGA CONFERENCE 2-4 OCTOBER 2022 - ACCOMMODATION FOR FOR CR JONES	170.00
EFT24955	CB TRAFFIC SOLUTIONS PTY LTD	PAYMENT	-715.00
INVOICE	CB TRAFFIC SOLUTIONS PTY LTD	DEVELOP A NON COMPLEX TRAFFIC MANAGEMENT PLAN FOR LOWDEN-GRIMWADE RD	715.00
		QUOTATION NUMBER: CB557, WORKS ACTIVITY SHOULDER RENEWAL	
EFT24956	DONNYBROOK NEWSAGENCY	PAYMENT	-305.00
INVOICE	DONNYBROOK NEWSAGENCY	250 X BUSINESS CARDS FOR CR WRINGE, CR GLOVER, CR MILLS AND CR JONES	286.00

INVOICE	DONNYBROOK NEWSAGENCY	ADMIN/OFFICE PUBLICATIONS SUPPLIED FOR SEPTEMBER 2022	19.00
EFT24957	DONNYBROOK HARDWARE & GARDEN	PAYMENT	-202.67
INVOICE	DONNYBROOK HARDWARE & GARDEN	P&G - LANDSCAPER RAKE	85.40
INVOICE	DONNYBROOK HARDWARE & GARDEN	BRIDGE ST - RECIPROCATING SAW BLADE	25.30
INVOICE	DONNYBROOK HARDWARE & GARDEN	HURST RD - KWIKSET	17.00
INVOICE	DONNYBROOK HARDWARE & GARDEN	P&G - WEEDER CULTIVATOR X 2, P&G - ORGANIC 2000	44.40
INVOICE	DONNYBROOK HARDWARE & GARDEN	P&G - SAND PAPER, FUNNEL, STEEL WOOL	30.57
EFT24958	DONNYBROOK COUNTRY CLUB	PAYMENT	-1100.00
INVOICE	DONNYBROOK COUNTRY CLUB	2022/2023 MAJOR COMMUNITY GRANT FUNDING SCHEME - KITCHEN UPGRADE	1100.00
		PROVISION	
EFT24959	DONNYBROOK & DISTRICTS PLUMBING SERVICE	PAYMENT	-753.50
INVOICE	DONNYBROOK & DISTRICTS PLUMBING SERVICE	LEAKING DRINKING FOUNTAIN REPAIR - APPLE FUN PARK	132.00
INVOICE	DONNYBROOK & DISTRICTS PLUMBING SERVICE	DBK DEPOT - REPAIRS TO KITCHEN TAP & TOILET CISTERN	489.50
INVOICE	DONNYBROOK & DISTRICTS PLUMBING SERVICE	VIN FARLEY PARK - UNBLOCK LADIES TOILET	132.00
EFT24960	DONNYBROOK TYRE SERVICE	PAYMENT	-946.00
INVOICE	DONNYBROOK TYRE SERVICE	DB754 LOADER - SUPPLY & FIT TYRE - DB754	781.00
INVOICE	DONNYBROOK TYRE SERVICE	DB2201 LOADER - TYRE REPAIR, REPLACE O-RING.	165.00
EFT24961	DONNYBROOK FRESH SUPA IGA	PAYMENT	-131.94
INVOICE	DONNYBROOK FRESH SUPA IGA	DBK REC CTR - PROVISIONS FOR POOL PARTY	96.79
INVOICE	DONNYBROOK FRESH SUPA IGA	DBK REC CTR - PROVISIONS FOR STAFF BBQ	15.70
INVOICE	DONNYBROOK FRESH SUPA IGA	DBK REC CTR - PROVISIONS FOR POOL PARTY	19.45
EFT24962	DONNYBROOK ARTS & CRAFT GROUP INC	PAYMENT	-1500.00
INVOICE	DONNYBROOK ARTS & CRAFT GROUP INC	ART ACQUISITION FROM THE COLOUR EXHIBITION 2022: AUTUMN TREE	1500.00
EFT24963	DONNYBROOK COMMUNITY RESOURCE CENTRE	PAYMENT	-5500.00
INVOICE	DONNYBROOK COMMUNITY RESOURCE CENTRE	2022/2023 MAJOR COMMUNITY GRANT FUNDING SCHEME, EVENT SPONSORSHIP -	1100.00
		DONNYBROOK DUNNY DO OVER COMMUNITY ENGAGEMENT EVENT	
INVOICE	DONNYBROOK COMMUNITY RESOURCE CENTRE	2022/2023 MAJOR COMMUNITY GRANT FUNDING SCHEME - DBK TOWN TEAM ART BEAT	2200.00
		TRAIL	
INVOICE	DONNYBROOK COMMUNITY RESOURCE CENTRE	2022/2023 MAJOR COMMUNITY GRANT FUNDING SCHEME - MUNDA BIDDI ALIGNMENT	2200.00
EFT24964	DONNYBROOK VOLUNTEER FIRE & RESCUE	PROJECT PAYMENT	-2200.00
INVOICE	DONNYBROOK VOLUNTEER FIRE & RESCUE	MITIGATION SERVICES - PROVISION OF PERSONNEL AND EQUIPMENT	2200.00

EFT24965	DEPARTMENT OF MINES, INDUSTRY REGULATION AND SAFETY - BUILDING COMMISSION	PAYMENT	-1111.76
INVOICE	DEPARTMENT OF MINES, INDUSTRY REGULATION	BSL LEVY COLLECTIONS - AUGUST 2022	1111.76
	AND SAFETY - BUILDING COMMISSION		
EFT24966	DELL FINANCIAL SERVICES PTY LTD	PAYMENT	-821.46
INVOICE	DELL FINANCIAL SERVICES PTY LTD	LEASE EXPENSES - 26 X DELL LAPTOP COMPUTERS FOR PERIOD 01/11/2022 TO	821.46
EFT24967	DE LAGE LANDEN PTY LTD	30/11/2022 PAYMENT	-670.12
INVOICE	DE LAGE LANDEN PTY LTD	LEASE EXPENSES - CISCO CATALYST L3 STACKING SWITCHES INCLUDING ACCESSORIES,	670.12
		SUPPORT & LICENSES X 3 FOR PERIOD 22/09/2022 TO 21/10/2022	
EFT24968	DBCEC (WA) PTY LTD	PAYMENT	-72559.30
INVOICE	DBCEC (WA) PTY LTD	INSTALLATION OF CONCRETE FOOTPATH BALINGUP TOWNSITE SOUTHWEST HWY,	70359.30
		BROCKMAN ST & FORREST RD	
INVOICE	DBCEC (WA) PTY LTD	DBK CEMETERY - DIGGER HIRE	2200.00
EFT24969	THE FRAMER DONNYBROOK	PAYMENT	-627.00
INVOICE	THE FRAMER DONNYBROOK	PRINTING, BLOCK MOUNTING AND FRAMING 6 PICTURES INTO 2 FRAMES FOR	627.00
		HERTITAGE STATION PICTURE AND ARTICLE	
EFT24970	VEOLIA	PAYMENT	-1508.40
INVOICE	VEOLIA	PROCESSING OF RECYCLABLES - SEPTEMBER 2022	1508.40
EFT24971	HASTIE WASTE PTY LTD	PAYMENT	-37981.76
INVOICE	HASTIE WASTE PTY LTD	DRUMMUSTER COLLECTION FOR QUARTER - JULY TO SEPT 2022	128.48
INVOICE	HASTIE WASTE PTY LTD	DWMF - WEEKLY CARDBOARD RECYCLING SERVICE - SEPTEMBER 2022	860.00
INVOICE	HASTIE WASTE PTY LTD	DONNYBROOK WASTE MANAGEMENT FACILITY - EMPTY FRONTLIFT RECYCLING BINS - SEPTEMBER 2022.	312.00
INVOICE	HASTIE WASTE PTY LTD	CLIFFORD ST - SERVICING OF FRONTLIFT WASTE BIN FOR MONTH OF SEPTEMBER 2022	90.00
INVOICE	HASTIE WASTE PTY LTD	SOUTH WESTERN HWY - SERVICING OF FRONTLIFT WASTE BIN FOR MONTH OF SEPTEMBER 2022	
INVOICE	HASTIE WASTE PTY LTD	BALINGUP TRANSFER STATION - MANAGEMENT - SEPT 2022	
INVOICE	HASTIE WASTE PTY LTD	MGMT DBK LANDFILL SITE - SEPT 2022	23876.22
EFT24972	SKIPPERS PLUMBING SERVICES	PAYMENT	
INVOICE	SKIPPERS PLUMBING SERVICES	LANGLEY VILLAS - UNIT 8 - REPLACE KITCHEN SINK TAP	
EFT24973	IBIS STYLES EAST PERTH	PAYMENT	
INVOICE	IBIS STYLES EAST PERTH	WALGA CONFERENCE 2-3 OCTOBER 2022 - ACCOMMODATION FOR CR PHIL JONES	

SHIRE OF DONNYBROOK BALINGUP SCHEDULE OF ACCOUNTS PAID UNDER DELEGATION (NO 3.1) IS PRESENTED FOR PUBLIC INFORMATION

PAYMENTS FROM 1 OCTOBER TO 31 OCTOBER 2022

EFT24974	RUSSELL JOHN JONES	PAYMENT	-79.09
INVOICE	RUSSELL JOHN JONES	REIMBURSE PHONE ALLOWANCE - SEPT 2022	79.09
EFT24975	JONNO'S HANDYMAN AND CARPENTRY SERVICES	PAYMENT	-643.50
INVOICE	JONNO'S HANDYMAN AND CARPENTRY SERVICES	MINNINUP COTTAGES 2022/2023 - GROUND MAINTENANCE AND GARDENING	99.00
INVOICE	JONNO'S HANDYMAN AND CARPENTRY SERVICES	PRESTON COMMUNITY CENTRE - HIGH PRESSURE CLEAN PATIO AND PATHWAYS	544.50
EFT24976	WESFARMERS KLEENHEAT GAS P/L - ACC'S	PAYMENT	-69.30
INVOICE	WESFARMERS KLEENHEAT GAS P/L - ACC'S	BLN HALL & DBK HALL - MONTHLY GAS FACILITY FEE	69.30
EFT24977	KIRUP/BRAZIER BUSH FIRE BRIGADE - SECRETARY	PAYMENT	-420.00
INVOICE	KIRUP/BRAZIER BUSH FIRE BRIGADE - SECRETARY	CATERING FOR VOLUNTEERS AT FIREFIGHTING SKILLS COURSE HELD IN KIRUP ON THE 1ST - 2ND OCTOBER 2022	420.00
EFT24978	LANDGATE CUSTOMER ACCOUNT	PAYMENT	-28.20
INVOICE	LANDGATE CUSTOMER ACCOUNT	COPY OF MANAGEMENT ORDER	28.20
EFT24979	LIVING SPRINGS	PAYMENT	-25.00
INVOICE	LIVING SPRINGS	15LTR BOTTLED WATER FOR ADMIN OFFICE/CHAMBER	25.00
EFT24980	LOCAL GOVERNMENT PROFESSIONALS AUSTRALIA	· ·	
INVOICE	LOCAL GOVERNMENT PROFESSIONALS AUSTRALIA	5 X LG PROFESSIONALS INDUCTION TO LOCAL GOVERNMENT PROGRAM E-LEARNING	440.00
EFT24981	LEISURE INSTITUTE OF WA AQUATIC (INC.)	PAYMENT	-132.00
INVOICE	LEISURE INSTITUTE OF WA AQUATIC (INC.)	DBK REC CTR - LIWA MEMBERSHIP - 12 MONTHS	132.00
EFT24982	MALATESTA ROAD PAVING & HOTMIX	PAYMENT	-640.00
INVOICE	MALATESTA ROAD PAVING & HOTMIX	KIRUP GRIMWADE RD - 400LTRS EMULSION	640.00
EFT24983	METAL ARTWORK CREATIONS	PAYMENT	-25.85
INVOICE	METAL ARTWORK CREATIONS	NAME BADGES - CUSTOMER SERVICE OFFICERS	25.85
EFT24984	CEMETERIES & CREMATORIA ASSOCIATION OF WESTERN AUSTRALIA	PAYMENT	
INVOICE	CEMETERIES & CREMATORIA ASSOCIATION OF WESTERN AUSTRALIA	ANNUAL ORDINARY MEMBERSHIP 2022-2023	
EFT24985	MARKETFORCE PRODUCTIONS	PAYMENT	
INVOICE	MARKETFORCE PRODUCTIONS	EARLY SETTLEMENT DISCOUNT ON PREVIOUS INVOICE	
INVOICE	MARKETFORCE PRODUCTIONS	SOUTH WEST TIMES ADVERT - PROPOSED ROAD CLOSURE, UNCONSTRUCTED ROAD RESERVE WITHIN KIRUP MILL PARK, KIRUP	267.08

EFT24986	CAROL JOAN MCCORKELL	PAYMENT	-100.00	
INVOICE	CAROL JOAN MCCORKELL	RATES REFUND	100.00	
EFT24987	NIGHTGUARD SECURITY SERVICES PTY LTD	PAYMENT	-220.00	
INVOICE	NIGHTGUARD SECURITY SERVICES PTY LTD	DBK REC CTR - ATTEND TO AFTER HOURS SECURITY TO EVALUATE ALARM INCIDENTS	220.00	
		06/09/2022		
EFT24988	NEVERFAIL SPRINGWATER LIMITED	PAYMENT	-137.75	
INVOICE	NEVERFAIL SPRINGWATER LIMITED	DBK REC CTR - 15 LTR BOTTLED SPRINGWATER SUPPLY PLUS DELIVERY	137.75	
EFT24989	JEFFERY JOHN NELSON	PAYMENT	-58.70	
INVOICE	JEFFERY JOHN NELSON	REIMBUREMENT OF POLICE CLEARANCE EXPENSES	58.70	
EFT24990	ORBIT HEALTH & FITNESS SOLUTION	PAYMENT	-716.00	
INVOICE	ORBIT HEALTH & FITNESS SOLUTION	DBK REC CTR - GYM EQUIPMENT - OLYMPIC BAR, ERGO TONING PILATES RING, SILICONE	716.00	
		SPRAY, BARBELL PAD, TRICPE ROPE		
EFT24991	JUDITH ANNE O'HARA	PAYMENT	-360.00	
INVOICE	JUDITH ANNE O'HARA	DBK REC CTR - GROUP FITNESS CLASSES INSTRUCTOR - 5-13 OCT 2022	180.00	
INVOICE	JUDITH ANNE O'HARA	DBK REC CTR - GROUP FITNESS CLASSES INSTRUCTOR - 14-19 OCT 2022	180.00	
EFT24992	JADE CHRISTINE OLLIVIER	PAYMENT	-49.90	
INVOICE	JADE CHRISTINE OLLIVIER	REIMBURSEMENT OF POLICE CLEARANCE EXPENSES	49.90	
EFT24993	PRESTON PRESS	PAYMENT	-440.00	
INVOICE	PRESTON PRESS	MONTHLY SHIRE CONNECT DOUBLE PAGE FEATURE - OCTOBER 2022	440.00	
EFT24994	FULTON HOGAN INDUSTRIES PTY LTD	PAYMENT	-49029.40	
INVOICE	FULTON HOGAN INDUSTRIES PTY LTD	HUNTER STREET - SUPPLY & LAY 40MM DG10 IPWEA C170 BASALT 50 BLOW 1386M2,	49029.40	
		INCLUDING TRAFFIC CONTROL, SWEEPING & PROFILING CROSSOVER ENTRANCES & TIES,		
		QUOTE REF: WA BUN 20220170.01		
EFT24995	PRESTON VALLEY MAINTENANCE	PAYMENT	-3707.00	
INVOICE	PRESTON VALLEY MAINTENANCE	DBK TRANSIT PARK - INSTALL 6 X DOOR SELF CLOSERS (SUPPLIED) TO 4 SHOWER ROOMS	550.00	
		AND 2 TOILETS	1045.00	
INVOICE	PRESTON VALLEY MAINTENANCE	EGAN PARK CRICKET CLUB - ROADSIDE FENCING REPAIR, MINOR PAVING REPAIR		
INVOICE	PRESTON VALLEY MAINTENANCE	INSTALLATION OF THE TIME CAPSULE, INSTALLATION OF SOAP DISPENSERS AT APEX PARK	PARK 1452.00	
		TOILET BLOCK, REPAIRS TO THE BLUE ROCK AREA AROUND THE TOILETS		
INVOICE	PRESTON VALLEY MAINTENANCE	P&G - BARRIER FENCE REPAIRS ALONG THE RIVER RESERVE	275.00 385.00	
INVOICE	PRESTON VALLEY MAINTENANCE	MAIN ADMIN REFURBISHMENT - EAST WING - DISPOSAL OF WASTE CARPET AND OTHER ITEMS		
EFT24996	PFD FOOD SERVICE PTY LTD	PAYMENT	-405.60	
INVOICE	PFD FOOD SERVICE PTY LTD	DBK REC CTR - KIOSK CONFECTIONERY & SNACK STOCK	122.35	

INVOICE	PFD FOOD SERVICE PTY LTD	DBK REC CTR - KIOSK CONFECTIONERY STOCK (BACK ORDER)	
INVOICE	PFD FOOD SERVICE PTY LTD	DBK REC CTR - KIOSK ICE CREAM STOCK	240.25
EFT24997	QUANTIFIED TREE RISK ASSESSMENT	PAYMENT	
INVOICE	QUANTIFIED TREE RISK ASSESSMENT	RISK ASSESSMENT TRAINING 23/24 MARCH 2023 FOR P&G SUPERVISOR AND	2134.00
		ENVIRONMENTAL OFFICER	
EFT24998	BELINDA MARIE RICHARDS	PAYMENT	-39.95
INVOICE	BELINDA MARIE RICHARDS	REIMBURSE INTERNET EXPENSES - OCTOBER 2022	39.95
EFT24999	REPCO - DONNYBROOK	PAYMENT	-141.53
INVOICE	REPCO - DONNYBROOK	MISC GOODS AND SERVICES - SEPTEMBER 2022, P&G - GASKET SEALER	30.40
INVOICE	REPCO - DONNYBROOK	P&G - RETURN OF INCORRECT ITEM - TWIN CORE BATTERY CABLE	-179.30
INVOICE	REPCO - DONNYBROOK	MISC GOODS AND SERVICES -SEPTEMBER 2022, DB419 P&G UTE - CABLE LUGS, 5 PIN	76.16
		RELAY, FUSE HOLDER, C/BREAKERS, TUBING, DB4170 TIP TRUCK - GLOBE	
INVOICE	REPCO - DONNYBROOK	MISC GOODS AND SERVICES - SEPTEMBER 2022, P&G - CABLE LUGS	25.96
INVOICE	REPCO - DONNYBROOK	MISC GOODS AND SERVICES - SEPTEMBER 2022, DB117 P&G UTE - BATTERY ISOLATOR	140.80
INVOICE	REPCO - DONNYBROOK	MISC GOODS AND SERVICES - SEPTEMBER 2022, DB112 P&G UTE - SEAT BELT EXTENSION	47.51
EFT25000	SPRINT EXPRESS	KIT PAYMENT	
INVOICE	SPRINT EXPRESS	FREIGHT EXPENSES - SEPT 2022	-28.60 28.60
EFT25001	SPENCER SIGNS	PAYMENT	-104.50
INVOICE	SPENCER SIGNS	DONNYBROOK ARBORETUM - MAIN ROAD SIGN DESIGN WORKS	104.50
EFT25002	SOUTHERN LOCK & SECURITY	PAYMENT	-280.86
INVOICE	SOUTHERN LOCK & SECURITY	ADMIN & DBK REC CTR - WEEKLY ALARM MONITORING SERVICE - SEPT 2022	280.86
EFT25003	SLATER-GARTRELL SPORTS	PAYMENT	-311.30
INVOICE	SLATER-GARTRELL SPORTS	DBK REC CTR - LATEX RESISTANCE LOOP, LATEX RESISTANCE LOOP MEDIUM, POWER	311.30
		TUBE LIGHT, POWER TUBE MEDIUM, POWER TUBE HEAVY, POWER HANDLES, DUMBELL	
		0.5KG	
EFT25004	SEEK LIMITED	PAYMENT	
INVOICE	SEEK LIMITED	1 SEEK ADVERT FOR MANAGER FINANCE AND CORPORATE SERVICES - 5TH OCTOBER 2022	
INVOICE	SEEK LIMITED	1 SEEK ADVERT FOR WORK HEALTH AND SAFETY OFFICER - 5TH OCTOBER 2022	
INVOICE	SEEK LIMITED	1 SEEK ADVERT FOR CASUAL CLEANER - 5TH OCTOBER 2022	
EFT25005	SUNNY INDUSTRIAL BRUSHWARE	PAYMENT	-3207.60

INVOICE	SUNNY INDUSTRIAL BRUSHWARE SWEEPING BROOM - SEGMENT 27 X 10"PIN DRIVE FLAT POLY		3207.60
EFT25006	STRAYLEAVES	PAYMENT	-264.00
INVOICE	STRAYLEAVES	ECONOMIC DEVELOPMENT CONFERANCE AND NSW STUDY TOUR - ACCOMMDATION FOR	264.00
		CEO & PRESIDENT STAY AT WEDDIN	
EFT25007	TELSTRA - MELBOURNE ACCOUNTS	PAYMENT	-1935.04
INVOICE	TELSTRA - MELBOURNE ACCOUNTS	TELEPHONE - DBK SES	31.80
INVOICE	TELSTRA - MELBOURNE ACCOUNTS	DEPOT - SMARTFILL	20.00
INVOICE	TELSTRA - MELBOURNE ACCOUNTS	TELEPHONE - ADMIN OFFICE	95.94
INVOICE	TELSTRA - MELBOURNE ACCOUNTS	THOMSON BROOK BFB - TELEPHONE ACCOUNT	70.36
INVOICE	TELSTRA - MELBOURNE ACCOUNTS	TELEPHONE - ADMIN, BLN DEPOT & DBK DEPOT	1716.94
EFT25008	TOLL TRANSPORT PTY LTD	PAYMENT	-25.25
INVOICE	TOLL TRANSPORT PTY LTD	MISC FREIGHT EXPENSES	25.25
EFT25009	TRAFFIC FORCE	PAYMENT	-466.40
INVOICE	TRAFFIC FORCE	GENERIC TRAFFIC MANAGEMENT PLAN REVIEW AND DESIGN 2022-2023	466.40
EFT25010	VALVOLINE AUSTRALIA PTY LTD	PAYMENT	-516.48
INVOICE	VALVOLINE AUSTRALIA PTY LTD	DEPOT - VALPLEX EP 450G X36, VALPLEX GREASE 20KGS, X3 SYNPOWER ENV C2 5W-30	516.48
		20L, ALL FLEET PLUS E900 15W-40 205L, DB4170 TIP TRUCK - HP 80W-90 60L, SYNGARD	
		TRANSMISSION FLUID E-386	
EFT25011	WATER CORPORATION - ACCOUNTS	PAYMENT	-6591.99
INVOICE	WATER CORPORATION - ACCOUNTS	WATER - ESL BALINGUP BUSH FIRE BRIGADE 04/08/2022 TO 07/10/2022, SEWERAGE - ESL	68.54
INIV (OLGE	WATER CORROBATION ACCOUNTS	BALINGUP BUSH FIRE BRIGADE 01/09/2022 TO 31/10/2022	46.70
INVOICE	WATER CORPORATION - ACCOUNTS	WATER - BALINGUP VILLAGE GREEN 19/08/2022 TO 07/10/2022	16.78
INVOICE	WATER CORPORATION - ACCOUNTS	WATER - BALINGUP VILLAGE GREEN - FORREST ST SIDE 04/08/2022 TO 07/10/2022	187.40
INVOICE	WATER CORPORATION - ACCOUNTS	WATER - BALINGUP MEMORIAL PARK 04/08/2022 TO 07/10/2022	564.99
INVOICE	WATER CORPORATION - ACCOUNTS	WATER - BALINGUP RECREATION CENTRE 04/08/2022 TO 07/10/2022	16.78
INVOICE	WATER CORPORATION - ACCOUNTS	WATER - BALINGUP OVAL 04/08/2022 TO 07/10/2022	176.21
INVOICE	WATER CORPORATION - ACCOUNTS	WATER - BALINGUP DEPOT 04/08/2022 TO 07/10/2022	
INVOICE	WATER CORPORATION - ACCOUNTS	WATER - BALINGUP HALL AND LIBRARY 04/08/2022 TO 07/10/2022	
INVOICE	WATER CORPORATION - ACCOUNTS	WATER - KIRUP BUSH FIRE BRIGADE 05/08/2022 TO 10/10/2022	
INVOICE	WATER CORPORATION - ACCOUNTS	WATER - MULLALYUP BUSH FIRE BRIGADE 05/08/2022 TO 10/10/2022	
INVOICE	WATER CORPORATION - ACCOUNTS	WATER - MULLALYUP PLAYGROUND 05/08/2022 TO 10/10/2022	
INVOICE	WATER CORPORATION - ACCOUNTS	WATER - MULLALYUP MEMORIAL PARK 05/08/2022 TO 10/10/2022	

INVOICE	WATER CORPORATION - ACCOUNTS	WATER - MEMORIAL RSL PARK KIRUP 05/08/2022 TO 10/10/2022	
INVOICE	WATER CORPORATION - ACCOUNTS	WATER - JIM MCDONALD OVAL KIRUP 05/08/2022 TO 10/10/2022	16.78
INVOICE	WATER CORPORATION - ACCOUNTS	WATER & SEWRAGE - GOODS SHED (TO BE REIMBURSED), SEWERAGE & WATER - APPLE FUN PARK	
INVOICE	WATER CORPORATION - ACCOUNTS	WATER - DONNYBROOK DEPOT VICTORY LANE 08/08/2022 TO 10/10/2022	22.38
INVOICE	WATER CORPORATION - ACCOUNTS	WATER - EGAN PARK 08/08/2022 TO 10/10/2022, SEWERAGE - EGAN PARK 01/09/2022 TO 31/10/2022	1165.11
INVOICE	WATER CORPORATION - ACCOUNTS	WATER - DONNYBROOK COMMUNITY CENTRE - PLAYGROUP 08/08/2022 TO 10/10/2022	11.19
INVOICE	WATER CORPORATION - ACCOUNTS	WATER - DONNYBROOK ADMINISTRATION CENTRE 08/08/2022 TO 10/10/2022	55.94
INVOICE	WATER CORPORATION - ACCOUNTS	WATER - DONNYBROOK MEMORIAL HALL 08/08/2022 TO 10/10/2022, SEWERAGE - DONNYBROOK MEMORIAL HALL 01/09/2022 TO 31/10/2022	406.28
INVOICE	WATER CORPORATION - ACCOUNTS	WATER - UNIT 9 LANGLEY VILLAS 09/08/2022 TO 11/10/2022, SEWERAGE- UNIT 9 LANGLEY VILLAS 01/09/2022 TO 31/10/2022	74.55
INVOICE	WATER CORPORATION - ACCOUNTS	WATER - UNIT 8 LANGLEY VILLAS 09/08/2022 TO 11/10/2022, SEWERAGE - UNIT 8 LANGLEY VILLAS 01/09/2022 TO 31/10/2022	102.52
INVOICE	WATER CORPORATION - ACCOUNTS	WATER - UNIT 7 LANGLEY VILLAS 09/08/2022 TO 11/10/2022, SEWERAGE - UNIT 7 LANGLEY VILLAS 01/09/2022 TO 31/10/2022	
INVOICE	WATER CORPORATION - ACCOUNTS	WATER - UNIT 6 LANGLEY VILLAS 09/08/2022 TO 11/10/2022, SEWERAGE - UNIT 6	
INVOICE	WATER CORPORATION - ACCOUNTS	LANGLEY VILLAS 01/09/2022 TO 31/10/2022 WATER - UNIT 5 LANGLEY VILLAS 09/08/2022 TO 11/10/2022, SEWERAGE - UNIT 5 LANGLEY VILLAS 01/09/2022 TO 31/10/2022	
INVOICE	WATER CORPORATION - ACCOUNTS	WATER - UNIT 4 LANGLEY VILLAS 09/08/2022 TO 11/10/2022, SEWERAGE - UNIT 4 LANGLEY VILLAS 01/09/2022 TO 31/10/2022	85.74
INVOICE	WATER CORPORATION - ACCOUNTS	WATER - UNIT 3 LANGLEY VILLAS 09/08/2022 TO 11/10/2022, SEWERAGE - UNIT 3 LANGLEY VILLAS 01/09/2022 TO 31/10/2022	124.90
INVOICE	WATER CORPORATION - ACCOUNTS	WATER - UNIT 2 LANGLEY VILLA 09/08/2022 TO 11/10/2022, SEWERAGE - UNIT 2 LANGLEY VILLA 01/09/2022 TO 31/10/2022	96.93
INVOICE	WATER CORPORATION - ACCOUNTS	WATER - UNIT 1 LANGLEY VILLAS 09/08/2022 TO 11/10/2022, SEWERAGE - UNIT 1 LANGLEY VILLAS 01/09/2022 TO 31/10/2022	
INVOICE	WATER CORPORATION - ACCOUNTS	WATER - UNITS 5 - 8 MINNINUP COTTAGES 09/08/2022 TO 11/10/2022, SEWERAGE - UNITS 5 - 8 MINNINUP COTTAGES 01/09/2022 TO 31/10/2022	
INVOICE	WATER CORPORATION - ACCOUNTS	WATER - UNITS 1 - 4 MINNINUP COTTAGES 09/08/2022 TO 11/10/2022, SEWERAGE - UNITS 1 - 4 MINNINUP COTTAGES 01/09/2022 TO 31/10/2022	
INVOICE	WATER CORPORATION - ACCOUNTS	WATER - UNITS 9 - 12 MINNINUP COTTAGES 01/09/2022 TO 31/10/2022, SEWERAGE - UNITS 9 - 12 MINNINUP COTTAGES 01/09/2022 TO 31/10/2022	181.68

SHIRE OF DONNYBROOK BALINGUP SCHEDULE OF ACCOUNTS PAID UNDER DELEGATION (NO 3.1) IS PRESENTED FOR PUBLIC INFORMATION

PAYMENTS FROM 1 OCTOBER TO 31 OCTOBER 2022

INVOICE	WATER CORPORATION - ACCOUNTS	WATER - VC MITCHELL PARK VIN FARLEY PLAYGROUND 09/08/2022 TO 11/10/2022	8.39	
INVOICE	WATER CORPORATION - ACCOUNTS	WATER - TRIGWELL PLACE/APEX PARK 09/08/2022 TO 11/10/2022, SEWERAGE -	165.55	
		TRIGWELLPLACE/APEX PARK 01/09/2022 TO 31/10/2022	5.53	
INVOICE	WATER CORPORATION - ACCOUNTS	WATER - PARK AT LOT 13 TRIGWELL ST EAST, DONNYBROOK 09/08/2022 TO 11/10/2022,		
INVOICE	WATER CORPORATION - ACCOUNTS	WATER - DONNYBROOK CEMETERY 09/08/2022 TO 11/10/2022	83.91	
INVOICE	WATER CORPORATION - ACCOUNTS	WATER - DONNYBROOK DENTAL SURGERY 09/08/2022 TO 11/10/2022, SEWERAGE -	585.69	
		DONNYBROOK DENTAL SURGERY 01/09/2022 TO 31/10/2022		
INVOICE	WATER CORPORATION - ACCOUNTS	WATER - DONNYBROOK SES BUILDING (CHAPMAN STREET, DONNYBROOK) 08/08/2022 TO 12/10/2022	5.59	
INVOICE	WATER CORPORATION - ACCOUNTS	DONNYBROOK STANDPIPE - WATER SERVICE CHARGES 09/08/2022 TO 11/10/2022	306.03	
INVOICE	WATER CORPORATION - ACCOUNTS	WATER - DONNYBROOK DEPOT (CHERRYDALE WAY) 05/08/2022 TO 12/10/2022	187.40	
INVOICE	WATER CORPORATION - ACCOUNTS	WATER - GARDENS AT LANGLEY VILLAS 15/08/2022 TO 11/10/2022	11.19	
EFT25012	SYNERGY	PAYMENT	-15934.66	
INVOICE	SYNERGY	ELECTRICITY - ADMINISTRATION CENTRE 16/08/2022 TO 19/09/2022	980.25	
INVOICE	SYNERGY	ELECTRICITY - EGAN PARK 30/07/2022 TO 28/09/2022	139.67	
INVOICE	SYNERGY	ELECTRICITY - WORKS & SERVICES ADMIN BUILDING - 116B SOUTH WESTERN HWY	617.01	
		DONNYBROOK 30/07/2022 TO 28/09/2022		
INVOICE	SYNERGY	ELECTRICITY - COMMERCIAL PREMISES 70/LOT 58 SOUTH WESTERN HWY DONNYBROOK	1095.85	
		(BANK BUILDING) 30/07/2022 TO 28/09/2022		
INVOICE	SYNERGY	ELECTRICITY - VC MITCHELL PARK 03/08/2022 TO 27/09/2022	109.53	
INVOICE	SYNERGY	ELECTRICITY - AYERS GARDEN PRECINCT 02/08/2022 TO 29/09/2022	1046.00	
INVOICE	SYNERGY	ELECTRICITY - VC MITCHELL PARK 02/08/2022 TO 29/09/2022, ELECTRICITY - VC MITCHELL PARK	1697.00	
INVOICE	SYNERGY	ELECTRICITY - WORKS DEPOT - DONNYBROOK - VICTORY LANE 02/08/2022 TO 29/09/2022		
INVOICE	SYNERGY	ELECTRICITY - STATION SQUARE 02/08/2022 TO 29/09/2022		
INVOICE	SYNERGY	ELECTRICITY - COUNCIL CHAMBER 02/08/2022 TO 29/09/2022		
INVOICE	SYNERGY	ELECTRICITY - LOT 322 BENTLEY ST (VACANT) - OLD SES BUILDING 02/08/2022 TO	157.64	
		29/09/2022		
INVOICE	SYNERGY	ELECTRICITY - MINNINUP COTTAGES (U9 - U12) 30/07/2022 TO 29/09/2022	207.01	
INVOICE	SYNERGY	MINNINUP COTTAGES - ELECTRICITY EXPENSES 30/07/2022 TO 29/09/2022	150.38	

SHIRE OF DONNYBROOK BALINGUP SCHEDULE OF ACCOUNTS PAID UNDER DELEGATION (NO 3.1) IS PRESENTED FOR PUBLIC INFORMATION PAYMENTS FROM 1 OCTOBER TO 31 OCTOBER 2022

INVOICE	SYNERGY	ELECTRICITY - 9791 SOUTH WESTERN HWY DONNYBROOK 03/08/2022 TO 29/09/2022	111.58
INVOICE	SYNERGY	ELECTRICITY - LANGLEY VILLAS 30/07/2022 TO 29/09/2022	66.81
INVOICE	SYNERGY	ELECTRICITY - PRESTON VILLAGE GROUNDS 30/07/2022 TO 30/09/2022	
INVOICE	SYNERGY	ELECTRICITY - ESL EXPENDITURE - DONNYBROOK SES 04/08/2022 TO 30/09/2022,	225.05
INVOICE	SYNERGY	ELECTRICITY - APPLE FUN PARK 03/08/2022 TO 03/10/2022	430.65
INVOICE	SYNERGY	ELECTRICITY - PUBLIC TOILETS - AYRES GARDENS 03/08/2022 TO 03/10/2022	1099.49
INVOICE	SYNERGY	ELECTRICITY - DONNYBROOK HALL 03/08/2022 TO 03/10/2022	577.36
INVOICE	SYNERGY	ELECTRICITY - EGAN PARK 06/08/2022 TO 05/10/2022	1265.74
INVOICE	SYNERGY	ELECTRICITY - AYERS GARDEN PRECINCT 06/08/2022 TO 05/10/2022	204.78
INVOICE	SYNERGY	ELECTRICITY - DONNYBROOK TRANSIT PARK 06/08/2022 TO 05/10/2022	1082.38
INVOICE	SYNERGY	ELECTRICITY - STANDPIPE - HETHERINGTON RD - ARGYLE/IRISHTOWN BFB 09/08/2022 TO 06/10/2022	114.71
INVOICE	SYNERGY	ELECTRICITY - ESL EXPENDITURE - ARGYLE/IRISHTOWN BFB 06/08/2022 TO 06/10/2022	243.83
INVOICE	SYNERGY	ELECTRICITY - STANDPIPE - GEMMELL ROAD ARGYLE/IRISHTOWN BFB 09/08/2022 TO 06/10/2022	114.41
INVOICE	SYNERGY	ELECTRICITY - ESL EXPENDITURE - THOMSON BROOK BFB 10/08/2022 TO 07/10/2022	201.83
EFT25013	VEOLIA ENVIRONMENTAL SERVICES	PAYMENT	-1045.72
INVOICE	VEOLIA ENVIRONMENTAL SERVICES	ROAD & CAR PARK SWEEPING FOR 21/22 AS PER RFT 01-2021	256.34
INVOICE	VEOLIA ENVIRONMENTAL SERVICES	ROAD & CAR PARK SWEEPING FOR 21/22 AS PER RFT 01-2021	128.17
INVOICE	VEOLIA ENVIRONMENTAL SERVICES	ROAD & CAR PARK SWEEPING FOR 21/22 AS PER RFT 01-2021	84.44
INVOICE	VEOLIA ENVIRONMENTAL SERVICES	ROAD & CAR PARK SWEEPING FOR 21/22 AS PER RFT 01-2021	128.17
INVOICE	VEOLIA ENVIRONMENTAL SERVICES	ROAD & CAR PARK SWEEPING FOR 21/22 AS PER RFT 01-2021	448.60
EFT25014	WORK CLOBBER	PAYMENT	-718.50
INVOICE	WORK CLOBBER	P&G NEW STAFF UNIFORM AND PPE	718.50
EFT25015	WA AUTOMOTIVE PTY LTD	PAYMENT	-16309.10
INVOICE	WA AUTOMOTIVE PTY LTD	DB92 RANGER VEHICLE - MR TRITON GLX 2.4L D 6A/T 4X4 CC CC (INCLUSIVE OF TRADE IN \$26,100) AS PER RFQ 1614379 PLUS VEHICLE REGISTRATION	
EFT25016	WHITELAND MILLING	PAYMENT	-12002.00
INVOICE	WHITELAND MILLING	BRIDGE MAINTENANCE (BRIDGE 5224) 120 - 225 X 50 R/S F8 GREEN JARRAH 30/4.0;164 - 180 X 100 R/S F8 GREEN JARRAH 40/4.1	12002.00
EFT25016A	SHIRE OF DONNYBROOK BALINGUP	PAYMENT	-2890.93

INVOICE	SHIRE OF DONNYBROOK BALINGUP	TERMINATION PAYMENT	2890.93
EFT25017	CR SHANE ATHERTON	PAYMENT	-2778.50
INVOICE	CR SHANE ATHERTON	COUNCILLOR ALLOWANCE - JULY TO SEPTEMBER 2022	2778.50
EFT25018	CR LISA GLOVER	PAYMENT	-3630.97
INVOICE	CR LISA GLOVER	COUNCILLOR ALLOWANCE - JULY TO SEPTEMBER 2022	3630.97
EFT25019	CR PETER GUBLER	PAYMENT	-2778.50
INVOICE	CR PETER GUBLER	COUNCILLOR ALLOWANCE - JULY TO SEPTEMBER 2022	2778.50
EFT25020	CR PHILLIP JONES	PAYMENT	-2943.28
INVOICE	CR PHILLIP JONES	COUNCILLOR ALLOWANCE - JULY TO SEPTEMBER 2022	2943.28
EFT25021	CR FREDERIC MILLS	PAYMENT	-3267.66
INVOICE	CR FREDERIC MILLS	COUNCILLOR ALLOWANCE - JULY TO SEPTEMBER 2022	3267.66
EFT25022	CR JACQUELINE MASSEY	PAYMENT	-2982.58
INVOICE	CR JACQUELINE MASSEY	COUNCILLOR ALLOWANCE - JULY TO SEPTEMBER 2022	2982.58
EFT25023	MELVILLE MAZDA	PAYMENT	-12713.90
INVOICE	MELVILLE MAZDA	DB8250 DIRECTOR OPERATIONS - PURCHASE MAZDA CX8 TOURING SP WHITE DIESEL (\$55,363 INC GST) LESS TRADE IN (TOYOTA FORTUNER \$43,000), NET: \$12,363 PLUS LICENSING AT COST	12713.90
EFT25024	CR CHARLES NEWMAN	PAYMENT	-2778.50
INVOICE	CR CHARLES NEWMAN	COUNCILLOR ALLOWANCE - JULY TO SEPTEMBER 2022	2778.50
EFT25025	CR CHRISTOPHER SMITH	PAYMENT	-2778.50
INVOICE	CR CHRISTOPHER SMITH	COUNCILLOR ALLOWANCE - JULY TO SEPTEMBER 2022	2778.50
EFT25026	CR LEANNE WRINGE	PAYMENT	-6353.25
INVOICE	CR LEANNE WRINGE	COUNCILLOR ALLOWANCE - JULY TO SEPTEMBER 2022	6353.25
EFT25026A	AUSTRALIAN TAX OFFICE	PAYMENT	-99512.00
INVOICE	AUSTRALIAN TAX OFFICE	BAS - SEPTEMBER 2022	99512.00
53732	SHIRE OF DONNYBROOK BALINGUP	PAYMENT	-11822.00
INVOICE	SHIRE OF DONNYBROOK BALINGUP	EGAN PARK - 2022/23 RATES	245.00
INVOICE	SHIRE OF DONNYBROOK BALINGUP	MINNINUP COTTAGES - UNIT 8 - 2022/23 RATES - BIN SERVICE	108.00
INVOICE	SHIRE OF DONNYBROOK BALINGUP	MINNINUP COTTAGES - UNIT 9 - 2022/23 RATES - BIN SERVICE	108.00
INVOICE	SHIRE OF DONNYBROOK BALINGUP	MINNINUP COTTAGES - UNIT 10 - 2022/23 RATES - BIN SERVICE	158.00
INVOICE	SHIRE OF DONNYBROOK BALINGUP	MINNINUP COTTAGES - UNIT 11 - 2022/23 RATES - BIN SERVICE	158.00
INVOICE	SHIRE OF DONNYBROOK BALINGUP	MINNINUP COTTAGES - UNIT 12 - 2022/23 RATES - BIN SERVICE	158.00

DD26741.1	SPECTRUM SUPER	PAYMENT	-29.29
INVOICE	DEPARTMENT OF TRANSPORT	CUSTOMER PURCHASE OF SHIRE LOGO NUMBER PLATE	200.00
53733	DEPARTMENT OF TRANSPORT	PAYMENT	-200.00
INVOICE	SHIRE OF DONNYBROOK BALINGUP	MINNINUP COTTAGES - UNIT 5 - 2022/23 RATES - BIN SERVICE	216.00
INVOICE	SHIRE OF DONNYBROOK BALINGUP	MINNINUP COTTAGES - UNIT 7 - 2022/23 RATES - BIN SERVICE	108.00
INVOICE	SHIRE OF DONNYBROOK BALINGUP	MINNINUP COTTAGES - UNIT 1 - 2022/23 RATES - BIN SERVICE	108.00
INVOICE	SHIRE OF DONNYBROOK BALINGUP	MINNINUP COTTAGES - UNIT 4 - 2022/23 RATES - BIN SERVICE	108.00
INVOICE	SHIRE OF DONNYBROOK BALINGUP	MINNINUP COTTAGES - UNIT 3 - 2022/23 RATES - BIN SERVICE	108.00
INVOICE	SHIRE OF DONNYBROOK BALINGUP	MINNINUP COTTAGES - UNIT 6 - 2022/23 RATES - BIN SERVICE	108.00
INVOICE	SHIRE OF DONNYBROOK BALINGUP	W&S ADMIN - 2022/23 RATES - BIN SERVICE	346.00
INVOICE	SHIRE OF DONNYBROOK BALINGUP	ARGYLE/IRISHTOWN BFB - 2022/23 RATES - BIN SERVICE	295.00
INVOICE	SHIRE OF DONNYBROOK BALINGUP	LANGLEY VILLAS - UNIT 9 - 2022/23 RATES - BIN SERVICE	108.00
INVOICE	SHIRE OF DONNYBROOK BALINGUP	LANGLEY VILLAS - UNIT 8 - 2022/23 RATES - BIN SERVICE	108.00
INVOICE	SHIRE OF DONNYBROOK BALINGUP	LANGLEY VILLAS - UNIT 7 - 2022/23 RATES - BIN SERVICE	108.00
INVOICE	SHIRE OF DONNYBROOK BALINGUP	DONNYBROOK SES - 2022/23 RATES - BIN SERVICE	323.00
INVOICE	SHIRE OF DONNYBROOK BALINGUP	PRESTON VILLAGE - 2022/23 RATES - BIN SERVICE	4051.00
INVOICE	SHIRE OF DONNYBROOK BALINGUP	DBK REC CTR - 2022/23 RATES - BIN SERVICE	591.00
INVOICE	SHIRE OF DONNYBROOK BALINGUP	MUMBALLUP BFB - 2022/23 RATES - BIN SERVICE	295.00
INVOICE	SHIRE OF DONNYBROOK BALINGUP	BRAZIER/KIRUP BFB - 2022/23 RATES - BIN SERVICE	295.00
INVOICE	SHIRE OF DONNYBROOK BALINGUP	MULLALYUP BFB - 2022/23 RATES - BIN SERVICE	295.00
INVOICE	SHIRE OF DONNYBROOK BALINGUP	BEELERUP BFB - 2022/23 RATES - BIN SERVICE	295.00
INVOICE	SHIRE OF DONNYBROOK BALINGUP	THOMPSON BROOK BFB - 2022/23 RATES - BIN SERVICE	295.00
INVOICE	SHIRE OF DONNYBROOK BALINGUP	BALINGUP HALL - 2022/23 RATES - BIN SERVICE	295.00
INVOICE	SHIRE OF DONNYBROOK BALINGUP	LOWDEN BFB - 2022/23 RATES - BIN SERVICE	295.00
INVOICE	SHIRE OF DONNYBROOK BALINGUP	LANGLEY VILLAS - UNIT 6 - 2022/23 RATES - BIN SERVICE	108.00
INVOICE	SHIRE OF DONNYBROOK BALINGUP	LANGLEY VILLAS - UNIT 5 - 2022/23 RATES - BIN SERVICE	108.00
INVOICE	SHIRE OF DONNYBROOK BALINGUP	ADMIN OFFICE - 2022/23 RATES - BIN SERVICE	1380.00
INVOICE	SHIRE OF DONNYBROOK BALINGUP	LANGLEY VILLAS - UNIT 4 - 2022/23 RATES - BIN SERVICE	108.00
INVOICE	SHIRE OF DONNYBROOK BALINGUP	LANGLEY VILLAS - UNIT 3 - 2022/23 RATES - BIN SERVICE	108.00
INVOICE	SHIRE OF DONNYBROOK BALINGUP	LANGLEY VILLAS - UNIT 2 - 2022/23 RATES - BIN SERVICE	108.00
INVOICE	SHIRE OF DONNYBROOK BALINGUP	LANGLEY VILLAS - UNIT 1 - 2022/23 RATES - BIN SERVICE	108.00
NVOICE	SHIRE OF DONNYBROOK BALINGUP	MINNINUP COTTAGES - UNIT 2 - 2022/23 RATES - BIN SERVICE	108.00

INVOICE	SPECTRUM SUPER	EMPLOYEE SUPER DEDUCTIONS	29.29
DD26742.1	SUPERESTATE	PAYMENT	-228.28
INVOICE	SUPERESTATE	EMPLOYEE SUPER DEDUCTIONS	228.28
DD26742.2	MLC PLUM SUPER	PAYMENT	-400.68
INVOICE	MLC PLUM SUPER	EMPLOYEE SUPER DEDUCTIONS	400.68
DD26742.3	CBUS SUPER	PAYMENT	-648.90
INVOICE	CBUS SUPER	EMPLOYEE SUPER DEDUCTIONS	389.34
INVOICE	CBUS SUPER	EMPLOYEE SUPER DEDUCTIONS	259.56
DD26742.4	SUPERWRAP - PERSONAL SUPER PLAN	PAYMENT	-310.32
INVOICE	SUPERWRAP - PERSONAL SUPER PLAN	EMPLOYEE SUPER DEDUCTIONS	310.32
DD26742.5	BT PANORAMA SUPER	PAYMENT	-27.71
INVOICE	BT PANORAMA SUPER	EMPLOYEE SUPER DEDUCTIONS	27.71
DD26742.6	REST SUPERANNUATION	PAYMENT	-87.36
INVOICE	REST SUPERANNUATION	EMPLOYEE SUPER DEDUCTIONS	87.36
DD26742.7	AWARE SUPER	PAYMENT	-19049.91
INVOICE	AWARE SUPER	EMPLOYEE SUPER DEDUCTIONS	300.00
INVOICE	AWARE SUPER	EMPLOYEE SUPER DEDUCTIONS	350.00
INVOICE	AWARE SUPER	EMPLOYEE SUPER DEDUCTIONS	1091.73
INVOICE	AWARE SUPER	EMPLOYEE SUPER DEDUCTIONS	14819.97
INVOICE	AWARE SUPER	EMPLOYEE SUPER DEDUCTIONS	402.88
INVOICE	AWARE SUPER	EMPLOYEE SUPER DEDUCTIONS	121.28
INVOICE	AWARE SUPER	EMPLOYEE SUPER DEDUCTIONS	240.65
INVOICE	AWARE SUPER	EMPLOYEE SUPER DEDUCTIONS	313.20
INVOICE	AWARE SUPER	EMPLOYEE SUPER DEDUCTIONS	250.00
INVOICE	AWARE SUPER	EMPLOYEE SUPER DEDUCTIONS	26.96
INVOICE	AWARE SUPER	EMPLOYEE SUPER DEDUCTIONS	768.79
INVOICE	AWARE SUPER	EMPLOYEE SUPER DEDUCTIONS	150.81
INVOICE	AWARE SUPER	EMPLOYEE SUPER DEDUCTIONS	49.76
INVOICE	AWARE SUPER	EMPLOYEE SUPER DEDUCTIONS	163.88
DD26742.8	AUSTRALIAN SUPER	PAYMENT	-2638.35
INVOICE	AUSTRALIAN SUPER	EMPLOYEE SUPER DEDUCTIONS	135.65
INVOICE	AUSTRALIAN SUPER	EMPLOYEE SUPER DEDUCTIONS	2502.70
	•	•	

DD26742.9	COLONIAL FIRSTCHOICE WHOLESALE PERSONAL SUPER	PAYMENT	-60.34
INVOICE	COLONIAL FIRSTCHOICE WHOLESALE PERSONAL SUPER	EMPLOYEE SUPER DEDUCTIONS	60.34
DD26760.1	SPECTRUM SUPER	PAYMENT	-26.23
INVOICE	SPECTRUM SUPER	EMPLOYEE SUPER DEDUCTIONS	26.23
DD26760.2	PRIME SUPER PTY LTD	PAYMENT	-250.24
INVOICE	PRIME SUPER PTY LTD	EMPLOYEE SUPER DEDUCTIONS	250.24
DD26760.3	SUPERESTATE	PAYMENT	-211.97
INVOICE	SUPERESTATE	EMPLOYEE SUPER DEDUCTIONS	211.97
DD26760.4	MLC PLUM SUPER	PAYMENT	-357.13
INVOICE	MLC PLUM SUPER	EMPLOYEE SUPER DEDUCTIONS	357.13
DD26760.5	CBUS SUPER	PAYMENT	-574.85
INVOICE	CBUS SUPER	EMPLOYEE SUPER DEDUCTIONS	344.91
INVOICE	CBUS SUPER	EMPLOYEE SUPER DEDUCTIONS	229.94
DD26760.6	SUPERWRAP - PERSONAL SUPER PLAN	PAYMENT	-328.70
INVOICE	SUPERWRAP - PERSONAL SUPER PLAN	EMPLOYEE SUPER DEDUCTIONS	328.70
DD26760.7	BT PANORAMA SUPER	PAYMENT	-28.48
INVOICE	BT PANORAMA SUPER	EMPLOYEE SUPER DEDUCTIONS	28.48
DD26760.8	UNISUPER	PAYMENT	-123.41
INVOICE	UNISUPER	EMPLOYEE SUPER DEDUCTIONS	123.41
DD26760.9	REST SUPERANNUATION	PAYMENT	-541.40
INVOICE	REST SUPERANNUATION	EMPLOYEE SUPER DEDUCTIONS	541.40
DD26742.10	MLC NOMINEES PTY LTD	PAYMENT	-60.43
INVOICE	MLC NOMINEES PTY LTD	EMPLOYEE SUPER DEDUCTIONS	60.43
DD26742.11	BT SUPER FOR LIFE	PAYMENT	-549.00
INVOICE	BT SUPER FOR LIFE	EMPLOYEE SUPER DEDUCTIONS	549.00
DD26742.12	COMMONWEALTH BANK GROUP SUPER	PAYMENT	-272.94
INVOICE	COMMONWEALTH BANK GROUP SUPER	EMPLOYEE SUPER DEDUCTIONS	272.94
DD26742.13	HOSTPLUS	PAYMENT	-588.90
INVOICE	HOSTPLUS	EMPLOYEE SUPER DEDUCTIONS	588.90
DD26742.14	PRIME SUPER PTY LTD	PAYMENT	-254.69

INVOICE	PRIME SUPER PTY LTD	EMPLOYEE SUPER DEDUCTIONS	254.69
DD26760.10	AWARE SUPER	PAYMENT	-17951.13
INVOICE	AWARE SUPER	EMPLOYEE SUPER DEDUCTIONS	300.00
INVOICE	AWARE SUPER	EMPLOYEE SUPER DEDUCTIONS	350.00
INVOICE	AWARE SUPER	EMPLOYEE SUPER DEDUCTIONS	14010.04
INVOICE	AWARE SUPER	EMPLOYEE SUPER DEDUCTIONS	988.80
INVOICE	AWARE SUPER	EMPLOYEE SUPER DEDUCTIONS	372.37
INVOICE	AWARE SUPER	EMPLOYEE SUPER DEDUCTIONS	123.68
INVOICE	AWARE SUPER	EMPLOYEE SUPER DEDUCTIONS	214.41
INVOICE	AWARE SUPER	EMPLOYEE SUPER DEDUCTIONS	279.02
INVOICE	AWARE SUPER	EMPLOYEE SUPER DEDUCTIONS	250.00
INVOICE	AWARE SUPER	EMPLOYEE SUPER DEDUCTIONS	24.59
INVOICE	AWARE SUPER	EMPLOYEE SUPER DEDUCTIONS	710.30
INVOICE	AWARE SUPER	EMPLOYEE SUPER DEDUCTIONS	134.42
INVOICE	AWARE SUPER	EMPLOYEE SUPER DEDUCTIONS	47.44
INVOICE	AWARE SUPER	EMPLOYEE SUPER DEDUCTIONS	146.06
DD26760.11	AUSTRALIAN SUPER	PAYMENT	-2708.50
INVOICE	AUSTRALIAN SUPER	EMPLOYEE SUPER DEDUCTIONS	137.85
INVOICE	AUSTRALIAN SUPER	EMPLOYEE SUPER DEDUCTIONS	2570.65
DD26760.12	COLONIAL FIRSTCHOICE WHOLESALE PERSONAL SUPER	PAYMENT	-32.91
INVOICE	COLONIAL FIRSTCHOICE WHOLESALE PERSONAL SUPER	EMPLOYEE SUPER DEDUCTIONS	32.91
DD26760.13	MLC NOMINEES PTY LTD	PAYMENT	-28.48
INVOICE	MLC NOMINEES PTY LTD	EMPLOYEE SUPER DEDUCTIONS	28.48
DD26760.14	BT SUPER FOR LIFE	PAYMENT	-526.17
INVOICE	BT SUPER FOR LIFE	EMPLOYEE SUPER DEDUCTIONS	526.17
DD26760.15	COMMONWEALTH BANK GROUP SUPER	PAYMENT	-242.78
INVOICE	COMMONWEALTH BANK GROUP SUPER	EMPLOYEE SUPER DEDUCTIONS	242.78
DD26760.16	HOSTPLUS	PAYMENT	-505.42
INVOICE	HOSTPLUS	EMPLOYEE SUPER DEDUCTIONS	505.42
DD26760.17	AMP LIFE LIMITED	PAYMENT	-97.74

INVOICE	AMP LIFE LIMITED	EMPLOYEE SUPER DEDUCTIONS	97.74
		TOTAL PAYMENTS	1496991.42
		TOTAL INVOICES	-1496991.42

Statement of Financial Activity 31/10/2022



TABLE OF CONTENTS

	Page
Rate Setting Statement	1
Material Variances	2-3
Net Current Assets	4
Statement of Comprehensive Income by Nature and Type and Program	5-7
Detailed Statement of Comprehensive Income by Program	8-27
Capital Expenditure by Program (including Funding Sources)	28-35
Plant Replacement Program	36-37
Investments	38
Statement of Reserves	39-44
Grant Income	45
Borrowings	46
Trust Funds	47
Public Works Overheads	48
Plant Operation Costs	49



SHIRE OF DONNYBROOK BALINGUP RATE SETTING STATEMENT 31/10/2022

New No. New	——— Shire of — Donnybrook Balingup	2022/2023	2022/2023	2022/2023	2022/2023	2022/2023
REVENUES		Original Budget	Budget	Current	VTD Budget	Actual
Revenues						
Governance 33,029 0 33,029 10,990 30,566 Ceneral Purpose Funding 7,217,459 6,745,285 Law, Order, Public Safety 1,737,631 (1,146,785) 590,846 187,239 163,756 Health 151,329 0 151,329 50,427 41,159 Education and Welfare 1,715,358 0 1,715,358 30,014 817,094 Community Amenities 878,063 0 60,088,035 116,610 101,042 Commonity Amenities 878,063 0 4,535,915 982,964 807,060 Commonity Amenities 207,620 0 207,620 69,917 66,992 Cherry Property and Services 207,620 0 207,620 69,170 66,917 Cherry Property and Services 176,427 1,086,290 21,665,177 899,375 99,336 EXPENSES 50 1,176,304 33,508 (1,142,796) (410,992) (399,199 Governance (1,176,304) 33,508 (1,142,796) (410,992)		\$	\$	\$	\$	\$
General Purpose Funding 7,217,459 6,095 7,277,954 6,699,422 6,745,285 Health 115,329 0 151,329 50,427 41,159 Education and Welfare 1,715,588 0 1,715,388 93,945 170,094 Recreation and Culture 6,098,685 0 6,098,685 116,410 101,142 Economic Services 207,620 0 207,620 69,70 66,098 Cother Property and Services 176,427 0 176,427 89,934 9,00 Covernance 11,765,304 33,508 11,427,98 411,993 30,365 General Purpose Funding (240,156) 0 207,620 69,77 66,092 General Purpose Funding (240,156) 0 (240,156) 80,307 (399,199 General Purpose Funding (240,156) 0 (240,156) 80,307 (399,199 General Purpose Funding (240,156) 0 (240,156) 80,307 (399,199 General Purpose Funding (240,156)			_			
Law, Order, Public Safety 1,73/,831 (1,146,785) 590,846 187,239 163,556 Health 151,329 151,328 0 17,15,358 39,345 170,094 Community Amenilies 878,063 0 678,063 39,345 170,094 Recreation and Culture 6,098,635 0 6,098,635 116,410 101,042 Conomic Services 207,620 0 207,620 69,170 66,092 Cherry Property and Services 176,427 0 176,427 58,794 93,304 EXPENSES 22,751,467 33,508 (1,142,796) 410,992 ,098,175 Governance (1,176,304) 33,508 (1,412,996) 4410,992 ,098,189 Governance (1,467,993) 0 (1,467,993) 0 (1,467,993) 627,156 (29,381) Health (264,558) 0 (286,589) (292,484) (32,771) (173,100) Community Amenities (2,152,807) 0 (2,152,807) (2,152,807) (2,152,807) <td></td> <td>,</td> <td></td> <td>,</td> <td>,</td> <td>,</td>		,		,	,	,
Feath			,			
Education and Welfare			* * * * * * * * * * * * * * * * * * * *	,	,	,
Community Amenities 878,063 0 679,063 800,614 817,803 Recreation and Culture 6,098,635 0 6,098,635 116,410 101,042 Transport 4,535,915 0 4,535,915 982,364 807,060 Conomic Services 207,620 0 207,620 69,170 66,092 Other Property and Services 176,427 0 176,427 80,93 9,304 SCAPENSES 22,751,467 (1,086,290) 21,665,177 9,099,375 9,036,155 EXPENSES 33,508 (1,142,798) (410,992) (399,199) 69,076 (89,503) (80,077) (89,503) (80,077) (89,503) (99,438) (80,196) (80,077) (89,503) (80,077) (89,503) (91,066) (91,066) (80,077) (89,503) (80,707) (89,503) (80,707) (89,503) (80,707) (89,503) (80,712) (89,304) (80,077) (89,503) (72,576) (80,007) (89,503) (72,576) (80,007) (80,503)		,			,	,
Recreation and Culture					,	,
Transport 4,535,915 0	•	,		,	,	,
Property and Services				, ,		,
Number N	•			, ,	,	,
Page		,	-	,	,	,
Campain Camp	Other Property and Services			- ,	, -	
Governance (1,176,304) 33,508 (1,142,766) (410,992) (399,199) General Purpose Funding (240,156) 0 (240,156) (80,307) (69,563) Law, Order, Public Safety (1,467,993) 0 (264,558) (91,026) (272,578) Health (284,558) 0 (264,558) (91,026) (72,578) Education and Welfare (920,484) 0 (290,484) (326,771) (173,100) Community Amenities (2,152,807) 0 (2,152,807) (722,061) (510,420) Recreation and Culture (4,374,723) 0 (4,374,723) (1,494,921) (905,922) Transport (50,97,166) 0 (568,195) (192,997) (183,000) Cherry Froperty and Services (588,195) 0 (568,195) (192,997) (183,000) Other Property and Services (568,195) 0 (568,195) (192,997) (183,000) Other Property and Services (16,438,811) 33,508 (16,405,303) (5,914,604) (192,997)		22,751,467	(1,086,290)	21,665,177	9,069,375	9,036,155
General Purpose Funding (240,156) 0 (240,156) (80,307) (69,563) Law, Order, Public Safety (1,467,993) 0 (1,467,993) (527,196) (294,381) Health (264,558) 0 (264,558) (91,026) (72,578) Education and Welfare (920,484) 0 (920,484) (326,771) (173,100) Community Amenities (2,152,807) 0 (2,152,807) (72,2061) (510,420) Recreation and Culture (4,374,723) 0 (4,374,723) (1,494,921) (905,922) Transport (50,97,166) 0 (5,097,166) (176,586) (733,796) Economic Services (166,438,811) 33,508 (16,405,303) (5,763,492) (3,747,584) Adjustments for Cash Budget Requirements: Ron-Cash Expenditure and Revenue (Profit)Loss on Asset Disposals (27,576) 0 (27,576) (9,190) 0 Depreciation on Assets (5,98,766) 0 (2,897,766) (96,579) (130,207) <					,	,,
Law, Order, Public Safety						
Health						
Education and Welfare (920,484) 0 (920,484) (326,771) (173,100) Community Amenities (2,152,807) 0 (2,152,807) (722,061) (510,420) Recreation and Culture (4,374,723) 0 (5,097,166) (1,765,886) (733,796) Economic Services (568,195) 0 (568,195) (192,997) (183,000) Other Property and Services (176,427) 0 (176,427) (151,335) (132,625) Commission of Cash Budget Requirements: (176,427) 0 (176,427) (151,335) (132,625) Non-Cash Expenditure and Revenue (176,427) 0 (27,576) (9,190) 0 Pepreciation on Assets 5,798,081 0 (27,576) (9,190) 0 Capital Expenditure and Revenue (179,32,686) 0 (2,897,766) (9,190) 0 Infrastructure - Bridges (1,932,686) 0 (2,897,766) (965,799) (130,207) Infrastructure - Bridges (1,932,686) 0 (2,897,766) (965,799)			-			
Community Amenities (2,152,807) 0 (2,152,807) (722,061) (510,420) Recreation and Culture (4,374,723) 0 (4,374,723) (1,494,921) (905,922) Transport (5,097,166) 0 (5,097,166) (1,765,886) (733,796) Economic Services (568,195) 0 (568,195) (192,997) (183,000) Other Property and Services (176,427) 0 (176,427) (151,335) (132,625) Adjustments for Cash Budget Requirements: (16,438,811) 33,508 (16,405,303) (5,763,492) (3,474,584) Profit)/Loss on Asset Disposals (27,576) 0 0 (27,576) (9,190) 0 Pepreciation on Assets 5,798,081 0 5,798,081 1,932,440 0 Capital Expenditure and Revenue Infrastructure - Roads (2,897,766) 0 (2,897,766) (965,799) (130,207) Infrastructure - Bridges (1,932,686) 0 (1,932,686) (644,161) 0 Infrastructure - Footpaths		, , ,				
Recreation and Culture (4,374,723) 0 (4,374,723) (1,494,921) (905,922) Transport (5,097,166) 0 (5,097,166) (1,765,886) (733,796) Economic Services (568,195) 0 (568,195) (192,997) (183,000) Other Property and Services (176,427) 0 (176,427) (151,335) (132,625) Adjustments for Cash Budget Requirements: (16,438,811) 33,508 (16,405,303) (5,63,492) (3,474,584) Mon-Cash Expenditure and Revenue (27,576) 0 (27,576) (9,190) 0 Depreciation on Assets 5,798,081 0 5,798,081 1,932,440 0 Capital Expenditure and Revenue (2,897,766) 0 (2,897,861) 1,932,440 0 Infrastructure - Roads (2,897,766) 0 (2,897,661) (965,799) (130,207) Infrastructure - Bridges (1,932,686) 0 (1,932,686) (64,161) 0 0 Infrastructure - Footpaths (221,590) (221,590) (239,367)			-			
Transport (5,097,166) 0 (5,097,166) (17,65,886) (733,796) Economic Services (568,195) 0 (568,195) (192,997) (183,000) Other Property and Services (176,427) 0 (176,427) (151,335) (132,625) Adjustments for Cash Budget Requirements: Non-Cash Expenditure and Revenue (Profit)/Loss on Asset Disposals (27,576) 0 (27,576) (9,190) 0 Depreciation on Asset Disposals (27,576) 0 5,798,081 1,932,440 0 Perpeciation on Asset Disposals (27,576) 0 (2,897,766) (9,190) 0 Depreciation on Asset Services 5,798,081 0 5,798,081 1,932,440 0 Capital Expenditure and Revenue Infrastructure - Roads (1,932,686) 0 (2,897,766) (965,799) (130,207) Infrastructure - Bridges (1,932,686) 0 (2,897,766) (965,799) (130,207) Infrastructure - Footpaths (221,590) 0 (221,59	•					
Conomic Services						
Other Property and Services (176,427) 0 (176,427) (151,335) (132,625) Adjustments for Cash Budget Requirements: Non-Cash Expenditure and Revenue (Profit)/Loss on Asset Disposals (27,576) 0 (27,576) (9,190) 0 Capital Expenditure and Revenue (27,576) 0 (27,576) (9,190) 0 Infrastructure - Roads (2,897,766) 0 (2,897,766) (965,799) (130,207) Infrastructure - Bridges (1,932,686) 0 (1,932,686) (644,161) 0 Infrastructure - Footpaths (221,590) 0 (223,9367) (79,754) (21,270) Plant And Equipment (899,341) (335,4259) (291,402)	·		-			
Adjustments for Cash Budget Requirements: Non-Cash Expenditure and Revenue (Profit)/Loss on Asset Disposals (27,576) 0 (27,576) 0,798,081 (9,190) 0 Depreciation on Assets 5,798,081 (0 5,798,081 1,932,440 0 Capital Expenditure and Revenue Infrastructure - Roads (2,897,766) (0 (2,897,766) (965,799) (130,207) Infrastructure - Bridges Infrastructure - Bridges (1,932,686) (0 (2,897,766) (644,161) (0 (130,207) Infrastructure - Bridges (1,932,686) (0 (221,590) (73,851) (132,644) Infrastructure - Other (239,367) (0 (239,367) (79,754) (21,270) Plant And Equipment (899,341) (33,508) (153,349) (51,102) (35,660) Land (0 (0 0 0 0 0 0 0 0 0 0 0 0 0 0 0 0 0		The second secon	-			
Adjustments for Cash Budget Requirements: Non-Cash Expenditure and Revenue (Profit)/Loss on Asset Disposals (27,576) 0 (27,576) (9,190) 0 Depreciation on Assets 5,798,081 0 5,798,081 1,932,440 0 DEPRECIATION (Profit)/Loss on Asset Disposals (28,87,766) 0 (2,897,766) 1,932,440 0 DEPRECIATION (PROFITE PROFITE	Other Property and Services					
Non-Cash Expenditure and Revenue (Profit)/Loss on Asset Disposals (27,576) 0 (27,576) (9,190) 0 Depreciation on Assets 5,798,081 0 5,798,081 1,932,440 0 Capital Expenditure and Revenue Infrastructure - Roads (2,897,766) 0 (2,897,766) (965,799) (130,207) Infrastructure - Bridges (1,932,686) 0 (1,932,686) (644,161) 0 Infrastructure - Footpaths (221,590) 0 (221,590) (73,851) (132,644) Infrastructure - Other (239,367) 0 (239,367) (79,754) (21,270) Plant And Equipment (899,341) 0 (899,341) (354,259) (291,402) Furniture And Equipment (119,841) (33,508) (153,349) (51,102) (35,660) Land 0 0 0 0 0 0 0 Euriture And Equipment (119,841) (33,508) (153,349) (51,102) (35,660) 1 Buildings <t< td=""><td></td><td>(16,438,811)</td><td>33,508</td><td>(16,405,303)</td><td>(5,763,492)</td><td>(3,474,584)</td></t<>		(16,438,811)	33,508	(16,405,303)	(5,763,492)	(3,474,584)
(Profit)/Loss on Asset Disposals (27,576) 0 (27,576) (9,190) 0 Depreciation on Assets 5,798,081 0 5,798,081 1,932,440 0 Capital Expenditure and Revenue Infrastructure - Roads (2,897,766) 0 (2,897,766) (965,799) (130,207) Infrastructure - Bridges (1,932,686) 0 (1,932,686) (644,161) 0 Infrastructure - Footpaths (221,590) 0 (221,590) (73,851) (132,644) Infrastructure - Other (239,367) 0 (239,367) (79,754) (21,270) Plant And Equipment (899,341) (33,508) (153,349) (51,102) (35,660) Land 0 0 0 0 0 0 0 Buildings (12,680,662) 1,337,221 (11,343,441) (637,744) (140,160) Proceeds from Disposal of Assets Plant and Equipment 287,260 287,260 117,864 117,864 Equipment (109,902) 0 (63,577) <						
Depreciation on Assets 5,798,081 0 5,798,081 1,932,440 0 Capital Expenditure and Revenue Infrastructure - Roads (2,897,766) 0 (2,897,766) (965,799) (130,207) Infrastructure - Bridges (1,932,686) 0 (1,932,686) (644,161) 0 Infrastructure - Footpaths (221,590) 0 (221,590) (73,851) (132,644) Infrastructure - Other (239,367) 0 (239,367) (79,754) (21,270) Plant And Equipment (899,341) 0 (899,341) (354,259) (291,402) Furniture And Equipment (119,841) (33,508) (153,349) (51,102) (35,660) Land 0 0 0 0 0 0 0 Buildings (12,680,662) 1,337,221 (11,343,441) (637,744) (140,160) Proceeds from Disposal of Assets Plant and Equipment 287,260 0 287,260 117,864 117,864 Repayment of Debentures (109,902) 0 (63,57	•		_		,v	
Capital Expenditure and Revenue Infrastructure - Roads (2,897,766) 0 (2,897,766) (965,799) (130,207) Infrastructure - Bridges (1,932,686) 0 (1,932,686) (644,161) 0 Infrastructure - Footpaths (221,590) 0 (221,590) (73,851) (132,644) Infrastructure - Other (239,367) 0 (239,367) (79,754) (21,270) Plant And Equipment (899,341) 0 (899,341) (354,259) (291,402) Furniture And Equipment (119,841) (33,508) (153,349) (51,102) (35,660) Land 0 0 0 0 0 0 0 Buildings (12,680,662) 1,337,221 (11,343,441) (637,744) (140,160) Proceeds from Disposal of Assets Plant and Equipment 287,260 0 287,260 117,864 117,864 Repayment of Debentures (109,902) 0 (63,577) (32,683) (32,683) Principal elements of finance lease payments (15,03					* * * * *	
Infrastructure - Roads (2,897,766) 0 (2,897,766) (965,799) (130,207) Infrastructure - Bridges (1,932,686) 0 (1,932,686) (644,161) 0 Infrastructure - Footpaths (221,590) 0 (221,590) (73,851) (132,644) Infrastructure - Other (239,367) 0 (239,367) (79,754) (21,270) Plant And Equipment (899,341) 0 (899,341) (354,259) (291,402) Furniture And Equipment (119,841) (33,508) (153,349) (51,102) (35,660) Land 0 117,8	•	5,798,081	0	5,798,081	1,932,440	0
Infrastructure - Bridges (1,932,686) 0 (1,932,686) (644,161) 0 Infrastructure - Footpaths (221,590) 0 (221,590) (73,851) (132,644) Infrastructure - Other (239,367) 0 (239,367) (79,754) (21,270) Plant And Equipment (899,341) 0 (899,341) (354,259) (291,402) Furniture And Equipment (119,841) (33,508) (153,349) (51,102) (35,660) Land 0 0 0 0 0 0 0 Buildings (12,680,662) 1,337,221 (11,343,441) (637,744) (140,160) Proceeds from Disposal of Assets Plant and Equipment 287,260 0 287,260 117,864 117,864 Repayment of Debentures (109,902) 0 (63,577) (32,683) (32,683) Principal elements of finance lease payments (15,032) 0 (15,032) (5,012) (5,645) Repayment of Lease Liability (275,000) 0 (275,000) (275,000)	•					
Infrastructure - Footpaths (221,590) 0 (221,590) (73,851) (132,644) Infrastructure - Other (239,367) 0 (239,367) (79,754) (21,270) Plant And Equipment (899,341) 0 (899,341) (354,259) (291,402) Furniture And Equipment (119,841) (33,508) (153,349) (51,102) (35,660) Land 0 0 0 0 0 0 0 Buildings (12,680,662) 1,337,221 (11,343,441) (637,744) (140,160) Proceeds from Disposal of Assets Plant and Equipment 287,260 0 287,260 117,864 117,864 Repayment of Debentures (109,902) 0 (63,577) (32,683) (32,683) Principal elements of finance lease payments (15,032) 0 (15,032) (5,012) (5,645) Repayment of Lease Liability (275,000) 0 (275,000) (275,000) (275,000) 0 0 Proceeds from New Debentures 3,000,000 0 <t< td=""><td></td><td>· · · · · · · · · · · · · · · · · · ·</td><td></td><td></td><td></td><td></td></t<>		· · · · · · · · · · · · · · · · · · ·				
Infrastructure - Other	<u> </u>	* * * * * * * * * * * * * * * * * * * *				
Plant And Equipment (899,341) 0 (899,341) (354,259) (291,402) Furniture And Equipment (119,841) (33,508) (153,349) (51,102) (35,660) Land 0 0 0 0 0 0 Buildings (12,680,662) 1,337,221 (11,343,441) (637,744) (140,160) Proceeds from Disposal of Assets Plant and Equipment 287,260 0 287,260 117,864 117,864 Equipment (109,902) 0 (63,577) (32,683) (32,683) Principal elements of finance lease payments (15,032) 0 (15,032) (5,012) (5,645) Repayment of Lease Liability (275,000) 0 (275,000) (275,000) (275,000) (310,000) Proceeds from New Debentures 3,000,000 0 2,500,000 0 0 0 Proceeds from new Leases 275,000 0 275,000 310,000 0 275,000 310,000 0 275,000 310,000 0 0	•					
Furniture And Equipment (119,841) (33,508) (153,349) (51,102) (35,660) Land 0 0 0 0 0 0 0 Buildings (12,680,662) 1,337,221 (11,343,441) (637,744) (140,160) Proceeds from Disposal of Assets Plant and Equipment 287,260 0 287,260 117,864 117,864 Equipment (109,902) 0 (63,577) (32,683) (32,683) Principal elements of finance lease payments (15,032) 0 (15,032) (5,012) (5,645) Repayment of Lease Liability (275,000) 0 (275,000) (275,000) (310,000) Proceeds from New Debentures 3,000,000 0 2,500,000 0 0 Proceeds from new Leases 275,000 0 275,000 275,000 310,000 Self-Supporting Loan Principal Income 9,396 0 9,396 4,666 4,795 Loan Principal Income 13,333 0 13,333 4,444 4,444 <tr< td=""><td></td><td></td><td></td><td></td><td></td><td></td></tr<>						
Land 0 0 0 0 0 Buildings (12,680,662) 1,337,221 (11,343,441) (637,744) (140,160) Proceeds from Disposal of Assets Plant and Equipment 287,260 0 287,260 117,864 117,864 Repayment of Debentures (109,902) 0 (63,577) (32,683) (32,683) Principal elements of finance lease payments (15,032) 0 (15,032) (5,012) (5,645) Repayment of Lease Liability (275,000) 0 (275,000) (275,000) (310,000) Proceeds from New Debentures 3,000,000 0 2,500,000 0 0 Proceeds from new Leases 275,000 0 275,000 275,000 310,000 Self-Supporting Loan Principal Income 9,396 0 9,396 4,666 4,795 Loan Principal Income 13,333 0 13,333 4,444 4,444 Transfers To Reserves (Restricted Assets) (779,400) 0 (779,400) 0 (39,443)						
Buildings (12,680,662) 1,337,221 (11,343,441) (637,744) (140,160) Proceeds from Disposal of Assets Plant and Equipment 287,260 0 287,260 117,864 117,864 Repayment of Debentures (109,902) 0 (63,577) (32,683) (32,683) Principal elements of finance lease payments (15,032) 0 (15,032) (5,012) (5,645) Repayment of Lease Liability (275,000) 0 (275,000) (275,000) (275,000) (310,000) Proceeds from New Debentures 3,000,000 0 2,500,000 0 0 Proceeds from new Leases 275,000 0 275,000 275,000 310,000 Self-Supporting Loan Principal Income 9,396 0 9,396 4,666 4,795 Loan Principal Income 13,333 0 13,333 4,444 4,444 Transfers To Reserves (Restricted Assets) (779,400) 0 (779,400) 0 (39,443)	• •					
Proceeds from Disposal of Assets Plant and Equipment 287,260 0 287,260 117,864 117,864 Repayment of Debentures (109,902) 0 (63,577) (32,683) (32,683) Principal elements of finance lease payments (15,032) 0 (15,032) (5,012) (5,645) Repayment of Lease Liability (275,000) 0 (275,000) (275,000) (275,000) (310,000) Proceeds from New Debentures 3,000,000 0 2,500,000 0 0 Proceeds from new Leases 275,000 0 275,000 275,000 310,000 Self-Supporting Loan Principal Income 9,396 0 9,396 4,666 4,795 Loan Principal Income 13,333 0 13,333 4,444 4,444 Transfers To Reserves (Restricted Assets) (779,400) 0 (779,400) 0 (39,443)						-
Equipment 287,260 0 287,260 117,864 117,864 Repayment of Debentures (109,902) 0 (63,577) (32,683) (32,683) Principal elements of finance lease payments (15,032) 0 (15,032) (5,012) (5,645) Repayment of Lease Liability (275,000) 0 (275,000) (275,000) (310,000) Proceeds from New Debentures 3,000,000 0 2,500,000 0 0 Proceeds from new Leases 275,000 0 275,000 275,000 310,000 Self-Supporting Loan Principal Income 9,396 0 9,396 4,666 4,795 Loan Principal Income 13,333 0 13,333 4,444 4,444 Transfers To Reserves (Restricted Assets) (779,400) 0 (779,400) 0 (39,443)	•	(12,680,662)	1,337,221	(11,343,441)	(637,744)	(140,160)
Equipment Repayment of Debentures (109,902) 0 (63,577) (32,683) (32,683) Principal elements of finance lease payments (15,032) 0 (15,032) (5,012) (5,645) Repayment of Lease Liability (275,000) 0 (275,000) (275,000) (275,000) (310,000) Proceeds from New Debentures 3,000,000 0 2,500,000 0 0 Proceeds from new Leases 275,000 0 275,000 310,000 Self-Supporting Loan Principal Income 9,396 0 9,396 4,666 4,795 Loan Principal Income 13,333 0 13,333 4,444 4,444 Transfers To Reserves (Restricted Assets) (779,400) 0 (779,400) 0 (39,443)	•	287.260	0	287.260	117.864	117.864
Principal elements of finance lease payments (15,032) 0 (15,032) (5,012) (5,645) Repayment of Lease Liability (275,000) 0 (275,000) (275,000) (275,000) (310,000) Proceeds from New Debentures 3,000,000 0 2,500,000 0 0 Proceeds from new Leases 275,000 0 275,000 275,000 310,000 Self-Supporting Loan Principal Income 9,396 0 9,396 4,666 4,795 Loan Principal Income 13,333 0 13,333 4,444 4,444 Transfers To Reserves (Restricted Assets) (779,400) 0 (779,400) 0 (39,443)		,		•	•	*
Repayment of Lease Liability (275,000) 0 (275,000) (275,000) (310,000) Proceeds from New Debentures 3,000,000 0 2,500,000 0 0 Proceeds from new Leases 275,000 0 275,000 275,000 310,000 Self-Supporting Loan Principal Income 9,396 0 9,396 4,666 4,795 Loan Principal Income 13,333 0 13,333 4,444 4,444 Transfers To Reserves (Restricted Assets) (779,400) 0 (779,400) 0 (39,443)						
Proceeds from New Debentures 3,000,000 0 2,500,000 0 0 Proceeds from new Leases 275,000 0 275,000 275,000 310,000 Self-Supporting Loan Principal Income 9,396 0 9,396 4,666 4,795 Loan Principal Income 13,333 0 13,333 4,444 4,444 Transfers To Reserves (Restricted Assets) (779,400) 0 (779,400) 0 (39,443)	. , ,				* * * * *	* * * *
Proceeds from new Leases 275,000 0 275,000 275,000 310,000 Self-Supporting Loan Principal Income 9,396 0 9,396 4,666 4,795 Loan Principal Income 13,333 0 13,333 4,444 4,444 Transfers To Reserves (Restricted Assets) (779,400) 0 (779,400) 0 (39,443)						
Self-Supporting Loan Principal Income 9,396 0 9,396 4,666 4,795 Loan Principal Income 13,333 0 13,333 4,444 4,444 Transfers To Reserves (Restricted Assets) (779,400) 0 (779,400) 0 (39,443)						
Loan Principal Income 13,333 0 13,333 4,444 4,444 Transfers To Reserves (Restricted Assets) (779,400) 0 (779,400) 0 (39,443)				•		,
Transfers To Reserves (Restricted Assets) (779,400) 0 (779,400) 0 (39,443)	• .					,
	•	,		•	,	,
Transfers (From December (Destricted Assets) 2.070.005 (400.400) 4.400.400 0.005 0.050.000	•					* * *
	Transfers /From Reserves (Restricted Assets)	2,679,985	(190,436)	1,198,468	0	95,058
Estimated Surplus/(Deficit) July 1 B/Fwd 1,822,450 0 1,822,450 1,822,450 1,831,936						
Estimated Surplus/(Deficit) (0) 60,495 (1,697,594) 4,329,748 6,786,555	Estimated Surplus/(Deficit)	(0)	60,495	(1,697,594)	4,329,748	6,786,555



Material Variance Reporting 31/10/2022

Pursuant to Regulation 34(5) of the Local Government (Financial Management) Regulations 1996, Council adopted a material variance for reporting of \$10,000 for 2022-2023

Operating Revenues VARIANCE Reimbursement trainee costs \$12.5k over and insurance Governance 19,570 rebates \$7k over. Financial Assistance Grant \$15k over budget, Rates instalment General Purpose Funding 45,862 interest \$12k over, Interim rates \$11k under, Debt recovery \$13k over, Rates instalment charges \$17k over. ESL Grant \$50k over, Reimbursements \$14k over, CESM Salaries \$6k under, ESL Operating Expenses \$16k over, FC Insurance \$18k under, CESM Reimbursement Fees \$16k Law, Order, Public Safety under, Bushfire Mitigation Grant \$41k under, Dog Registrations \$17k under and Standpipe water \$8k under Tuia ACFI Subsidy \$7k over budget, Preston Vill Amenities 76,149 Fees \$27k over, Prest Village reimb \$30k over, Preston Village Education & Welfare Reserve Fund fee \$11k over Sanitation Refuse Income \$8k over, T/Plan Fees \$8k over and Community Amenities 17,189 Cemetery Fees \$2k over Dbk Rec Fees & Charges \$5k under, Property Fees & Charges \$4k under, Heritage Grant \$7k over, LRCI Grant Funding \$14k Recreation and Culture Blackspot \$53k over, LRCI \$147k under, Commodity Funding \$17k over, Contrib to Asset \$63k under, RRG \$43k over and Transport (175,304)and RTR funding \$68k under, MRD Direct Grant \$15k over, Reimb \$15k under and P/L Sale of Asset \$11k under. Reimb \$40k over budget, Contrib \$5.5k over, P/L Sale of Asset Other Property and Service \$8k under, Plant Op Inc \$3k under. **Operating Expenses VARIANCE** Members of Council Op Exp \$38k under, Admin General Exp 11,793 Governance \$19k under, Governance \$46.5k over General Purpose Funding 10,744 Rates Expenditure under Fire Prevention Expenses \$206.5k under, Other Law & Order Law, Order, Public Safety 232,815 Expenses \$25.5k under Health Insp Expenses \$5.5k under, Other Health Expenses Health 18,448 \$12.5k under Preston Village Expenses \$18.5k under, Tuia Lodge Expenses \$58.5k under, Community & Youth \$53k under, Other Education and Welfare Education \$4k under and Other Welfare \$18.5k under Sanitation Refuse Expenses \$150k under, Town Planning Expenses \$22k under and Other Community Amenities \$30k Community Amenities under, Urban Stormwater \$4k under and Protection Environment \$4k under Hall Expenditure \$61K under, Rec Centre \$129k under, Other Recreation and Culture Rec & Sport \$322k under, Libraries \$57k under and Other Culture \$20k under 1,032,090 Depreciation \$795k under and Mtce Expenses \$237k under Transport

18,710

Other Property and Services

PWO Costs \$79k over, Plant Costs \$66k under



SHIRE OF DONNYBROOK BALINGUP Material Variance Reporting 31/10/2022

Pursuant to Regulation 34(5) of the Local Government (Financial Management) Regulations 1996, Council adopted a material variance for reporting of \$10,000 for 2022-2023

Adjustment for Cash Budget Requirements: VARIANCE

Depreciation on Assets	(1,932,440)	Depreciation not yet run
Capital Expenditure and Revenue		
Infrastructure - Roads	835,592	Roadworks Gen \$143k under, RRG \$323k under, RTR \$40k under, Blackspot \$201k under and Commodity Route \$128k under
Infrastructure - Bridges	644,161	Bridgworks \$644k under
Infrastructure - Footpaths	(58,793)	Footpaths \$58k over
Infrastructure - Other	58,484	Egan Park Infras \$28k under, Cemeteries \$7.5k under, Balingup Avenue of Honour \$4k under, Other Infras Dbk \$7.5k under, Parks & Garden \$10k under
Plant And Equipment	62,857	Plant purchases \$63k under
Furniture And Equipment	15,442	Admin F&E \$22k under, Rec Centre \$7k over
Buildings	497,584	Admin Bldgs \$6.5k over, Depot Building \$19.5k under, Rec Centre \$20k under, CRC Buildings \$8.5k over, Public Toilets \$16.5k under, Station Square \$8.5k under, Brookhampton Hall \$16.5k under, Balingup Hall \$9.5k under, Kirup Rec \$7.5k under, Transit Park \$20.5k under, VC Mitchell \$8k over, SHERP \$398k under
Repayment of Lease Liability	(35,000)	Timing for sale of Unit 4 Preston Village
Proceeds from new Leases	35,000	Timing for sale of Unit 4 Preston Village



SHIRE OF DONNYBROOK BALINGUP NET CURRENT ASSETS 31/10/2022

Donnybrook Balingup	0000/0000 VTD
Composition of Estimated Net Current Asset Position	2022/2023 YTD Actual
CURRENT ASSETS	Actual
Cash At Bank - Municipal Fund	3,570,703
Petty Cash On Hand	960
Cash At Bank - Reserve Fund	(1,558)
Cash At Bank - Reserve Fund Investments	5,265,324
Cash At Bank - Municipal Fund Investments	4,514,623
Cash At Bank - Trust Fund	56,967 13,407,018
Sub Total Cash	13,407,016
Accounts Receivable - Rates Debtors Total	2,517,704
Accounts Receivable - Rates Debtors Esl Total	123,809
Sundry Debtors Other	120,428
Gst Asset Account	52,211
Prepayments Total	(1,100)
Inventories - Stock On Hand Total	232,854
Total Current Assets	16,452,925
LESS: CURRENT LIABILITIES	
Provsn For Annual Leave	(417,614)
Prov For Lsl	(438,729)
Bonds / Deposits - Tuia Lodge Rad	(300,000)
Bonds / Deposits - Bcitf & Brb	(10,843)
Bonds / Deposits - Extractive Industry License Bonds	(114,611)
Bonds / Deposits - Developer Retention Bonds	(84,183)
Bonds / Deposits - Transportable Building Bonds	(20,000)
Bonds / Deposits - Sundry Bonds / Deposits	(28,713)
Bonds / Deposits - Pump Track Retention	(7,140)
Bonds / Deposits (Current Liability - Restricted) - Hockey Pitch Re	(8,941)
Sundry Creditors	(178,455)
Paye Account	(82,063)
Sdy Debtors Rates -Excess	(61,107)
Contract Liability (Current) - Grant Revenue	(1,651,971)
Contract Liability (Current) - Contribution To Works	(635,269)
Lease Liability - Current Total	(15,032)
Gst Liability Account	(21,431)
Esl Levied	(234,567)
Current Liability (Clay Stock Pile)	(50,000)
Current Loan Liability	(65,983)
,	(4,426,653)
NET CURRENT ASSET POSITION	12,026,272
Less: Cash - Restricted Reserves Less: Cash - Restricted Trust	(5,263,766) (56,967)
Add: Current Portion Lease Liabilities	15,032
Add: Current Portion Borrowings	65,983
S	,
ESTIMATED SURPLUS/(DEFICIENCY) C/FWD	6,786,555



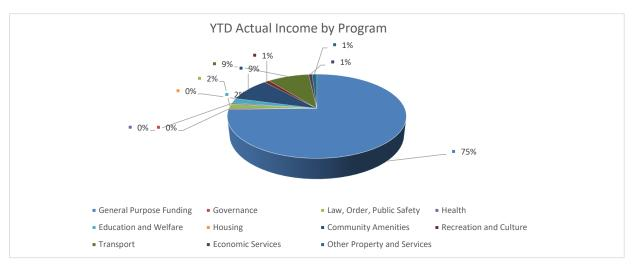
SHIRE OF DONNYBROOK BALINGUP STATEMENT OF COMPREHENSIVE INCOME BY NATURE AND TYPE 31/10/2022

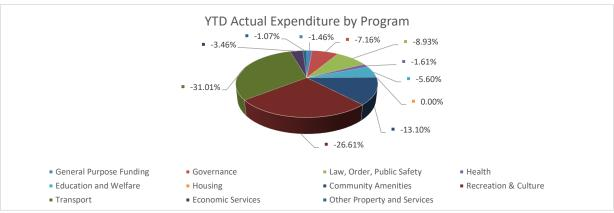
Donnybrook Balingup		2022/2023	2022/2023	2022/2023	2022/2023	2022/2023
		2022/2023			2022/2023	2022/2023
		Original Budget	Budget Amendments	Current Budget	YTD Budget	Actual
		\$	\$	\$	\$	\$
REVENUE						
Rates		6,535,076	0	6,535,076	6,514,650	6,501,836
Operating Grants		1,486,301	60,495	1,546,796	533,949	623,138
Subsidies and Contributions		19,790	0	19,790	6,579	45,077
Fees and Charges		1,885,721	0	1,885,721	1,160,415	1,187,008
Service Charges		0	0	0	0	0
Interest Earnings		99,410	0	99,410	33,123	50,048
Other Revenue		408	0	408	133	104
	Revenue	10,026,707	60,495	10,087,202	8,248,849	8,407,211
EXPENSES						
Employee Costs		(5,779,016)	41,000	(5,738,016)	(4.040.264)	(1,892,767)
Materials and Contracts			-		(1,942,361)	* * * * * *
		(3,605,082)	(7,492)	(3,612,574)	(1,203,396)	(1,110,161.41)
Utility Charges		(461,585)	0	(461,585)	(153,683)	(120,802)
Depreciation		(5,798,081)	0	(5,798,081)	(1,932,440)	0
Interest Expenses		(85,448)	0	(85,448)	(3,419)	(3,140)
Insurance Expenses		(434,693)	0	(434,693)	(434,628)	(228,027)
Other Expenditure	_	(243,008)	0	(243,008)	(82,937)	(119,487.75)
	Expense	(16,406,912)	33,508	(16,373,404)	(5,752,864)	(3,474,385)
	NET	(6,380,206)	94,003	(6,286,203)	2,495,985	4,932,827
Non-Operating Grants		12,476,684	(1,146,785)	11,329,899	737,849	628,745
Subsidies and Contributions		188,601	0	188,601	62,859	0
Profit on Asset Disposals		57,531	0	57,531	19,173	0
Loss on Asset Disposals		(29,955)	0	(29,955)	(9,983)	0
NET RESULT		6,312,656	(1,052,782)	5,259,874	3,305,883	5,561,571
Other Comprehensive Incom	me	0			0	0
TOTAL COMPREHENSIVE I	NCOME	6,312,656	(1,052,782)	5,259,874	3,305,883	5,561,571



SHIRE OF DONNYBROOK BALINGUP STATEMENT OF COMPREHENSIVE INCOME BY PROGRAM 31/10/2022

	2022/2023	2022/2023 Budget	2022/2023 Current	2022/2023	2022/2023
	Original Budget	Amendments	Budget	YTD Budget	Actual
	\$	\$	\$	\$	\$
REVENUE					
General Purpose Funding	7,217,459	60,495	7,277,954	6,699,422	6,745,285
Governance	33,029	0	33,029	10,990	30,560
Law, Order, Public Safety	1,737,631	(1,146,785)	590,846	187,239	163,756
Health	151,329	0	151,329	50,427	41,159
Education and Welfare	1,715,358	0	1,715,358	93,945	170,094
Housing	0	0	0	0	0
Community Amenities	878,063	0	878,063	800,614	817,803
Recreation and Culture	6,098,635	0	6,098,635	116,410	101,042
Transport	4,535,915	0	4,535,915	982,364	807,060
Economic Services	207,620	0	207,620	69,170	66,092
Other Property and Services	176,427	0	176,427	58,794	93,304
	22,751,467	(1,086,290)	21,665,177	9,069,375	9,036,155
EXPENSES					
General Purpose Funding	(240,156)	0	(240,156)	(80,307)	(69,563)
Governance	(1,176,304)	33,508	(1,142,796)	(410,992)	(399,199)
Law, Order, Public Safety	(1,467,993)	0	(1,467,993)	(527,196)	(294,381)
Health	(264,558)	0	(264,558)	(91,026)	(72,578)
Education and Welfare	(920,484)	0	(920,484)	(326,771)	(173,100)
Housing	0	0	0	0	0
Community Amenities	(2,152,807)	0	(2,152,807)	(722,061)	(510,420)
Recreation & Culture	(4,374,723)	0	(4,374,723)	(1,494,921)	(905,922)
Transport	(5,097,166)	0	(5,097,166)	(1,765,886)	(733,796)
Economic Services	(568,195)	0	(568,195)	(192,997)	(183,000)
Other Property and Services	(176,427)	0	(176,427)	(151,335)	(132,625)
	(16,438,811)	33,508	(16,405,303)	(5,763,492)	(3,474,584)
NET RESULT	6,312,656	(1,052,782)	5,259,874	3,305,883	5,561,571
Other Comprehensive Income	0	0	0	0	0
TOTAL COMPREHENSIVE INCOME	6,312,656	(1,052,782)	5,259,874	3,305,883	5,561,571





	Job	Description	2022/2023 Orginal Budget \$	Budget Amendments \$	2022/2023 Current Budget \$	2022/2023 YTD Budget \$	2022/2023 Actual \$
	l Purpose	Funding Expenditure					
0076		ADMIN SALARIES REALLOCATED TO RATES	28,651	0	28,651	9,547	8,877
0126		GEN ADMIN COSTS REALLOCATED TO RATES	19,516		19,516	6,502	7,468
0131		RATES WRITTEN OFF	1,944		1,944	645	200
0142 1932		SALARIES - RATING	59,948 95.000		59,948 95,000	19,978 31,662	20,006 3,159
1952		RATING VALUATIONS POSTAGE & STATIONERY	16,640		16,640	5,545	8,870
1962		LEGAL COSTS (RATES)	5,400		5,400	1,797	17,581
1972		ADVERTISING & OTHER EXP.	5,824		5,824	1,940	0
5022		TRAINING EXPENSES - RATING	1,534		1,534	508	0
5842		SUPERANNUATION (RATES)	3,973	0	3,973	1,321	2,620
6102		EMPLOYEE INSURANCE - WORKERS COMPENSATION	1,726	0	1,726	862	782
	Ļ	Total Operating Income Rate Revenue	240,156	0	240,156	80,307	69,563
Genera	l Purpose		.,		, , ,	,	
	evenue - I						
0011		RATES - GENERAL RATES LEVIED	(6,599,115)	0	(6,599,115)	(6,599,115)	(6,599,117)
0031 0061		INTEREST - RATES INSTALMENT INTEREST - ARREARS	(17,340)	0	(17,340) (39,375)	(5,778)	(18,037) (11,119)
0070		RATE CONCESSION	94,683		94,683	94,683	94,683
0071		RATES - INTERIM & BACK RATES	(35,504)	0	(35,504)	(11,832)	(838)
0081		LESS: RATES - DISCOUNTS / CONCESSIONS	2,916	0	2,916	969	3,236
0101		INTEREST - DEFERRED PENSIONERS	(1,515)	0	(1,515)	(504)	0
0121		REIMBURSEMENT - DEBT RECOVERY FEES & CHARGES - RATES INSTALMENTS /	(2,500)	0	(2,500)	(832)	(14,251)
2163		PAYMENT ARRANGEMENTS	(25,500)	0	(25,500)	(8,498)	(25,678)
		Total Operating Income Rate Revenue	(6,623,250)	0	(6,623,250)	(6,544,027)	(6,571,122)
0091 1031		GRANTS - LGGC FINANCIAL ASSISTANCE GRANTS GRANTS - LGGC LOCAL ROAD GRANT	(332,660)	(59,991) (504)	(392,651) (179,767)	(83,165) (44,815)	(98,163)
1001		Total Operating Income General Purpose Grants	(511,923)	(60,495)	(572,418)	(127,980)	(143,105)
Genera	l Purpose	Funding - Schedule 3	(511,923)	(60,495)	(572,418)	(127,980)	(143,105)
Genera Other G	l Purpose General Pu	Funding - Schedule 3 urpose Funding - Income					
Genera Other G	l Purpose General Pu	Funding - Schedule 3 urpose Funding - Income FEES & CHARGES	(40,290)	0	(40,290)	(13,428)	(9,914)
Genera Other G 0643 0911	l Purpose General Pu	Funding - Schedule 3 urpose Funding - Income FEES & CHARGES OTHER REVENUE FEES & CHARGES (GST FREE) - SPECIAL SERIES					
Genera Other G 0643 0911	l Purpose Seneral Pu	Funding - Schedule 3 urpose Funding - Income FEES & CHARGES OTHER REVENUE	(40,290) (408)	0 0	(40,290) (408)	(13,428) (133)	(9,914) (104)
Genera Other G 0643 0911 0981 4881	l Purpose Seneral Pu	Funding - Schedule 3 Irpose Funding - Income FEES & CHARGES OTHER REVENUE FEES & CHARGES (GST FREE) - SPECIAL SERIES NUMBER PLATES	(40,290) (408) (408)	0 0	(40,290) (408) (408)	(13,428) (133) (133)	(9,914) (104) (150)
Genera Other G 0643 0911 0981 4881	l Purpose General Pu	Funding - Schedule 3 JIPOSE FUNDING - Income FEES & CHARGES OTHER REVENUE FEES & CHARGES (GST FREE) - SPECIAL SERIES NUMBER PLATES INTEREST - MUNICIPAL FUND	(40,290) (408) (408) (16,180)	0 0 0	(40,290) (408) (408) (16,180)	(13,428) (133) (133) (5,390)	(9,914) (104) (150) (843) (20,048)
Genera Other G 0643 0911 0981 4881	I Purpose General Pu	Funding - Schedule 3 Jarpose Funding - Income FEES & CHARGES OTHER REVENUE FEES & CHARGES (GST FREE) - SPECIAL SERIES NUMBER PLATES INTEREST - MUNICIPAL FUND INTEREST - RESERVE FUND Total Operating Income General Purpose Funding Summary of Operations - General Purpose Funding Rate Revenue Sub Total Operating Expenditure	(40,290) (408) (408) (16,180) (25,000) (82,286)	0 0 0 0 0	(40,290) (408) (408) (16,180) (25,000) (82,286)	(13,428) (133) (133) (5,390) (8,331) (27,415)	(9,914) (104) (150) (843) (20,048) (31,058)
Genera Other G 0643 0911 0981 4881	I Purpose General Pu	Funding - Schedule 3 Jarpose Funding - Income FEES & CHARGES OTHER REVENUE FEES & CHARGES (GST FREE) - SPECIAL SERIES NUMBER PLATES INTEREST - MUNICIPAL FUND INTEREST - RESERVE FUND Total Operating Income General Purpose Funding Summary of Operations - General Purpose Funding Rate Revenue	(40,290) (408) (408) (16,180) (25,000) (82,286) 240,156 (6,623,250)	0 0 0 0 0	(40,290) (408) (408) (16,180) (25,000) (82,286) 240,156 (6,623,250)	(13,428) (133) (133) (5,390) (8,331) (27,415) (80,307) (6,544,027)	(9,914) (104) (150) (843) (20,048) (31,058)
Genera Other G 0643 0911 0981 4881	I Purpose General Pu	Funding - Schedule 3 Jarpose Funding - Income FEES & CHARGES OTHER REVENUE FEES & CHARGES (GST FREE) - SPECIAL SERIES NUMBER PLATES INTEREST - MUNICIPAL FUND INTEREST - RESERVE FUND Total Operating Income General Purpose Funding Rate Revenue Sub Total Operating Expenditure Sub Total Operating Income	(40,290) (408) (408) (16,180) (25,000) (82,286)	0 0 0 0 0	(40,290) (408) (408) (16,180) (25,000) (82,286)	(13,428) (133) (133) (5,390) (8,331) (27,415)	(9,914) (104) (150) (843) (20,048) (31,058)
Genera Other G	I Purpose General Pu	Funding - Schedule 3 Jarpose Funding - Income FEES & CHARGES OTHER REVENUE FEES & CHARGES (GST FREE) - SPECIAL SERIES NUMBER PLATES INTEREST - MUNICIPAL FUND INTEREST - RESERVE FUND Total Operating Income General Purpose Funding Summary of Operations - General Purpose Funding Rate Revenue Sub Total Operating Expenditure Sub Total Operating Income General Purpose Grants	(40,290) (408) (408) (16,180) (25,000) (82,286) 240,156 (6,623,250) (6,383,095)	0 0 0 0 0	(40,290) (408) (408) (16,180) (25,000) (82,286) 240,156 (6,623,250) (6,383,095)	(13,428) (133) (133) (5,390) (8,331) (27,415) (27,415)	(9,914) (104) (150) (843) (20,048) (31,058) (6,571,122) (6,501,559)
Genera Other G 0643 0911 0981 4881	I Purpose General Pu	Funding - Schedule 3 Jarpose Funding - Income FEES & CHARGES OTHER REVENUE FEES & CHARGES (GST FREE) - SPECIAL SERIES NUMBER PLATES INTEREST - MUNICIPAL FUND INTEREST - RESERVE FUND Total Operating Income General Purpose Funding Rate Revenue Sub Total Operating Expenditure Sub Total Operating Income	(40,290) (408) (408) (16,180) (25,000) (82,286) 240,156 (6,623,250)	0 0 0 0 0	(40,290) (408) (408) (16,180) (25,000) (82,286) 240,156 (6,623,250)	(13,428) (133) (133) (5,390) (8,331) (27,415) (80,307) (6,544,027)	(9,914) (104) (150) (843) (20,048) (31,058) (6,571,122) (6,501,559)
Genera Other G 0643 0911 0981 4881	I Purpose General Pu	Funding - Schedule 3 Jarpose Funding - Income FEES & CHARGES OTHER REVENUE FEES & CHARGES (GST FREE) - SPECIAL SERIES NUMBER PLATES INTEREST - MUNICIPAL FUND INTEREST - RESERVE FUND Total Operating Income General Purpose Funding Rate Revenue Sub Total Operating Expenditure Sub Total Operating Income General Purpose Grants Sub Total Operating Expenditure	(40,290) (408) (408) (16,180) (25,000) (82,286) 240,156 (6,623,250) (6,383,095)	0 0 0 0 0 0	(40,290) (408) (408) (16,180) (25,000) (82,286) 240,156 (6,623,250) (6,383,095)	(13,428) (133) (133) (5,390) (8,331) (27,415) 80,307 (6,544,027) (6,463,720)	(9,914) (104) (150) (843) (20,048) (31,058) (6,571,122) (6,501,559)
Genera Other G 0643 0911 0981 4881	I Purpose General Pu	Funding - Schedule 3 Jirpose Funding - Income FEES & CHARGES OTHER REVENUE FEES & CHARGES (GST FREE) - SPECIAL SERIES NUMBER PLATES INTEREST - MUNICIPAL FUND INTEREST - RESERVE FUND Total Operating Income General Purpose Funding Rate Revenue Sub Total Operating Expenditure Sub Total Operating Income General Purpose Grants Sub Total Operating Expenditure Sub Total Operating Expenditure	(40,290) (408) (408) (16,180) (25,000) (82,286) (82,286) (6,623,250) (6,383,095) (511,923) (511,923)	0 0 0 0 0 0 0 0 0 0 (60,495)	(40,290) (408) (408) (16,180) (25,000) (82,286) 240,156 (6,623,250) (6,383,095)	(13,428) (133) (133) (5,390) (8,331) (27,415) (27,415) 80,307 (6,544,027) (6,463,720)	(9,914) (104) (150) (843) (20,048) (31,058) 69,563 (6,571,122) (6,501,559)
Genera Other G 0643 0911 0981 4881	I Purpose General Pu	Funding - Schedule 3 Jarpose Funding - Income FEES & CHARGES OTHER REVENUE FEES & CHARGES (GST FREE) - SPECIAL SERIES NUMBER PLATES INTEREST - MUNICIPAL FUND INTEREST - RESERVE FUND Total Operating Income General Purpose Funding Summary of Operations - General Purpose Funding Rate Revenue Sub Total Operating Expenditure Sub Total Operating Income General Purpose Grants Sub Total Operating Expenditure	(40,290) (408) (408) (16,180) (25,000) (82,286) (82,286) (6,623,250) (6,383,095) (511,923) (511,923)	0 0 0 0 0 0 0 0 0 (60,495) (60,495)	(40,290) (408) (408) (16,180) (25,000) (82,286) (82,286) (6,623,250) (6,383,095) (6,383,095)	(13,428) (133) (133) (5,390) (8,331) (27,415) (27,415) (6,544,027) (6,463,720) (127,980) (127,980)	(9,914) (104) (150) (843) (20,048) (31,058) (6,571,122) (6,501,559) (143,105) (143,105)
Genera Other G 0643 0911 0981 4881	I Purpose General Pu	Funding - Schedule 3 Jirpose Funding - Income FEES & CHARGES OTHER REVENUE FEES & CHARGES (GST FREE) - SPECIAL SERIES NUMBER PLATES INTEREST - MUNICIPAL FUND INTEREST - RESERVE FUND Total Operating Income General Purpose Funding Rate Revenue Sub Total Operating Expenditure Sub Total Operating Income General Purpose Grants Sub Total Operating Expenditure Sub Total Operating Expenditure	(40,290) (408) (408) (16,180) (25,000) (82,286) (82,286) (6,623,250) (6,383,095) (511,923) (511,923)	0 0 0 0 0 0 0 0 0 (60,495) (60,495)	(40,290) (408) (408) (16,180) (25,000) (82,286) (82,286) (6,623,250) (6,383,095) (6,383,095) (572,418) (572,418)	(13,428) (133) (133) (5,390) (8,331) (27,415) (6,544,027) (6,463,720) (127,980) (127,980) (127,980)	(9,914) (104) (150) (843) (20,048) (31,058) (6,571,122) (6,501,559) (143,105) (143,105)
Genera Other G 0643 0911 0981 4881	I Purpose General Pu	Funding - Schedule 3 Jarpose Funding - Income FEES & CHARGES OTHER REVENUE FEES & CHARGES (GST FREE) - SPECIAL SERIES NUMBER PLATES INTEREST - MUNICIPAL FUND INTEREST - RESERVE FUND Total Operating Income General Purpose Funding Summary of Operations - General Purpose Funding Rate Revenue Sub Total Operating Expenditure Sub Total Operating Income General Purpose Grants Sub Total Operating Expenditure	(40,290) (408) (408) (16,180) (25,000) (82,286) (82,286) (6,623,250) (6,383,095) (511,923) (511,923)	0 0 0 0 0 0 0 0 0 (60,495) (60,495)	(40,290) (408) (408) (16,180) (25,000) (82,286) (82,286) (6,623,250) (6,383,095) (6,383,095)	(13,428) (133) (133) (5,390) (8,331) (27,415) (27,415) (6,544,027) (6,463,720) (127,980) (127,980)	(9,914) (104) (150) (843) (20,048) (31,058) (6,571,122) (6,501,559) (143,105) (143,105)
Genera Other G 0643 0911 0981 4881	I Purpose General Pu	Funding - Schedule 3 Jarpose Funding - Income FEES & CHARGES OTHER REVENUE FEES & CHARGES (GST FREE) - SPECIAL SERIES NUMBER PLATES INTEREST - MUNICIPAL FUND INTEREST - RESERVE FUND Total Operating Income General Purpose Funding Summary of Operations - General Purpose Funding Rate Revenue Sub Total Operating Expenditure Sub Total Operating Income General Purpose Grants Sub Total Operating Expenditure	(40,290) (408) (408) (16,180) (25,000) (82,286) (82,286) (6,623,250) (6,383,095) (6,383,095) (511,923) (511,923) (82,286) (82,286)	0 0 0 0 0 0 0 0 (60,495) (60,495)	(40,290) (408) (408) (16,180) (25,000) (82,286) (82,286) (6,623,250) (6,383,095) (6,383,095) (6,72,418) (572,418) (572,418) (82,286) (82,286)	(13,428) (133) (133) (5,390) (8,331) (27,415) 80,307 (6,544,027) (6,463,720) 0 (127,980) (127,980) 0 (27,415) (27,415)	(9,914) (104) (150) (843) (20,048) (31,058) (6,571,122) (6,501,559) (143,105) (143,105) (31,058) (31,058)
Genera Other G 0643 0911 0981 4881	I Purpose General Pu	Funding - Schedule 3 Jarpose Funding - Income FEES & CHARGES OTHER REVENUE FEES & CHARGES (GST FREE) - SPECIAL SERIES NUMBER PLATES INTEREST - MUNICIPAL FUND INTEREST - RESERVE FUND Total Operating Income General Purpose Funding Summary of Operations - General Purpose Funding Rate Revenue Sub Total Operating Expenditure Sub Total Operating Income General Purpose Grants Sub Total Operating Expenditure	(40,290) (408) (408) (16,180) (25,000) (82,286) (82,286) (6,623,250) (6,383,095) (511,923) (511,923)	0 0 0 0 0 0 0 0 (60,495) (60,495)	(40,290) (408) (408) (16,180) (25,000) (82,286) (82,286) (6,623,250) (6,383,095) (6,383,095) (572,418) (572,418)	(13,428) (133) (133) (5,390) (8,331) (27,415) (6,544,027) (6,463,720) (127,980) (127,980) (127,980)	(9,914) (104) (150) (843) (20,048) (31,058) (6,571,122) (6,501,559) (143,105) (143,105)

	Job	Description	2022/2023 Orginal Budget \$	Budget Amendments \$	2022/2023 Current Budget \$	2022/2023 YTD Budget \$	2022/2023 Actual \$
	ance - Sc						
0122	ers of Cou	ncil - Expenditure SALARIES	257,941	0	257,941	85,970	78,749
0132		REFRESHMENT & ENTERTAIN	10,400	0	10,400	3,465	1,596
0146		ADMIN BLDG COSTS REALLOCATED TO GOVERNANCE	61,434	0	61,434	20,474	23,507
0162		CR ALLOWANCES - TRAVEL	6,000	0	6,000	1,500	1,069
0172		CR ALLOWANCES -PRESIDENTIAL	12,823	0	12,823	3,206	3,206
0192		CONFERENCE EXPENSES	5,200	0	5,200	1,732	10,208
0202 0222		COUNCILLOR'S INSURANCE COUNCIL STATIONERY/GIFTS	9,801 3,160	0	9,801 3,160	9,800 1,052	4,553
0232		CR ALLOWANCES - MEETING	93,236	0	93,236	23,309	20,783
0242		CR ALLOWANCES - OTHER	4,000	0	4,000	1,000	253
0252		DONATIONS	59,194	0	59,194	19,726	8,550
0332		DONATION BALINGUP RAIL GROUP	5,000	0	5,000	1,665	C
1222		INFORMATION TECHNOLOGY ALLOWANCE - COUNCILLORS	11,250	0	11,250	2,812	4,981
5532		VOLUNTEER'S FUNCTION	2,080	0	2,080	692	C
5852		SUPERANNUATION	29,866	0	29,866	9,951	10,208
5922		COUNCIL FUNCTIONS EMPLOYEE INSURANCE - WORKERS	12,500	0	12,500	4,165	C
6112		COMPENSATION	11,478	0	11,478	5,738	5,202
6302 6932		DEPRECIATION - GOVERNANCE COUNCILLOR TRAINING	30,850 14.000	0	30,850 14,000	10,279 4,665	(
9722		ADMIN SAL REALLOCATED - MEMBERS GENERAL	3,343	0	3,343	1,112	1,036
		Total Operating Expenditure Members of Council	643,557	0	643,557	212,313	173,903
Membe	nance - Sc ers of Cou	ncil - Income	(400)		(400)	(00)	
0233 0243		FEES & CHARGES REIMBURSEMENTS	(102) (50)	0	(102) (50)	(32) (16)	(530)
0243		Total Operating Income Members of Council	(152)	0	(152)	(48)	(530)
	nance - Sci	hedule 4 Expenditure					` '
Admini 0036		Expenditure ADMIN EMPLOYEE COSTS REALLOCATED	(982,119)	0	(982,119)	(327,338)	
Admini 0036 0066		Expenditure ADMIN EMPLOYEE COSTS REALLOCATED GEN ADMIN COSTS REALLOCATED	(580,916)	0	(580,916)	(193,618)	(222,283)
Admini 0036		Expenditure ADMIN EMPLOYEE COSTS REALLOCATED	, , ,		, , ,		(222,283 526
Admini 0036 0066 0250 0262		Expenditure ADMIN EMPLOYEE COSTS REALLOCATED GEN ADMIN COSTS REALLOCATED LEASE INTEREST EXPENSE - ADMIN ADMIN TRAINING CONFERENCE & COURSE FEES	(580,916) 1,240 53,980	0	(580,916) 1,240 53,980	(193,618) 412 17,989	(222,283) 526 20,485
Admini 0036 0066 0250		Expenditure ADMIN EMPLOYEE COSTS REALLOCATED GEN ADMIN COSTS REALLOCATED LEASE INTEREST EXPENSE - ADMIN	(580,916) 1,240	0	(580,916) 1,240	(193,618) 412	(222,283) 526 20,485 244,801
Admini 0036 0066 0250 0262		Expenditure ADMIN EMPLOYEE COSTS REALLOCATED GEN ADMIN COSTS REALLOCATED LEASE INTEREST EXPENSE - ADMIN ADMIN TRAINING CONFERENCE & COURSE FEES SALARIES (ADM) SUPERANNUATION (ADMIN) EMPLOYEE INSURANCE - WORKERS	(580,916) 1,240 53,980 848,910	0 0 0 (36,000)	(580,916) 1,240 53,980 812,910	(193,618) 412 17,989 270,968	20,485 244,801 27,414
Admini 0036 0066 0250 0262 0272 0282 0292		Expenditure ADMIN EMPLOYEE COSTS REALLOCATED GEN ADMIN COSTS REALLOCATED LEASE INTEREST EXPENSE - ADMIN ADMIN TRAINING CONFERENCE & COURSE FEES SALARIES (ADM) SUPERANNUATION (ADMIN) EMPLOYEE INSURANCE - WORKERS COMPENSATION	(580,916) 1,240 53,980 848,910 83,521 49,688	(36,000) (5,000)	(580,916) 1,240 53,980 812,910 78,521 49,688	(193,618) 412 17,989 270,968 26,172 24,843	20,485 244,801 27,414
Admini 0036 0066 0250 0262 0272 0282		Expenditure ADMIN EMPLOYEE COSTS REALLOCATED GEN ADMIN COSTS REALLOCATED LEASE INTEREST EXPENSE - ADMIN ADMIN TRAINING CONFERENCE & COURSE FEES SALARIES (ADM) SUPERANNUATION (ADMIN) EMPLOYEE INSURANCE - WORKERS	(580,916) 1,240 53,980 848,910 83,521	0 0 0 (36,000) (5,000)	(580,916) 1,240 53,980 812,910 78,521	(193,618) 412 17,989 270,968 26,172	222,283 526 20,485 244,801 27,41 ² 32,079
Admini 0036 0066 0250 0262 0272 0282 0292 0342	stration -	Expenditure ADMIN EMPLOYEE COSTS REALLOCATED GEN ADMIN COSTS REALLOCATED LEASE INTEREST EXPENSE - ADMIN ADMIN TRAINING CONFERENCE & COURSE FEES SALARIES (ADM) SUPERANNUATION (ADMIN) EMPLOYEE INSURANCE - WORKERS COMPENSATION DEPRECIATION (ADM)	(580,916) 1,240 53,980 848,910 83,521 49,688 55,922	(36,000) (5,000) 0	(580,916) 1,240 53,980 812,910 78,521 49,688 55,922	(193,618) 412 17,989 270,968 26,172 24,843 18,637	222,283 526 20,485 244,801 27,414 32,075 (24,283
Admini 0036 0066 0250 0262 0272 0282 0292 0342 0352	stration -	Expenditure ADMIN EMPLOYEE COSTS REALLOCATED GEN ADMIN COSTS REALLOCATED LEASE INTEREST EXPENSE - ADMIN ADMIN TRAINING CONFERENCE & COURSE FEES SALARIES (ADM) SUPERANNUATION (ADMIN) EMPLOYEE INSURANCE - WORKERS COMPENSATION DEPRECIATION (ADM) COMPUTER SOFTWARE COSTS	(580,916) 1,240 53,980 848,910 83,521 49,688 55,922 41,600	(36,000) (5,000) 0	(580,916) 1,240 53,980 812,910 78,521 49,688 55,922 41,600	(193,618) 412 17,989 270,968 26,172 24,843 18,637 13,864	222,283 526 20,485 244,801 27,414 32,079 (0 24,283 31,243
Admini 0036 0066 0250 0262 0272 0282 0292 0342 0352 0362	stration -	ADMIN EMPLOYEE COSTS REALLOCATED GEN ADMIN COSTS REALLOCATED LEASE INTEREST EXPENSE - ADMIN ADMIN TRAINING CONFERENCE & COURSE FEES SALARIES (ADM) SUPERANNUATION (ADMIN) EMPLOYEE INSURANCE - WORKERS COMPENSATION DEPRECIATION (ADM) COMPUTER SOFTWARE COSTS OFFICE & SURROUNDS MTCE.	(580,916) 1,240 53,980 848,910 83,521 49,688 55,922 41,600 84,573	0 0 (36,000) (5,000) 0 0	(580,916) 1,240 53,980 812,910 78,521 49,688 55,922 41,600 84,573	(193,618) 412 17,989 270,968 26,172 24,843 18,637 13,864 32,108	222,283 526 20,485 244,801 27,414 32,079 (24,283 31,243 1,976
Admini 0036 0066 0250 0262 0272 0282 0292 0342 0352 0362 0372 0382 0392	stration -	ADMIN EMPLOYEE COSTS REALLOCATED GEN ADMIN COSTS REALLOCATED LEASE INTEREST EXPENSE - ADMIN ADMIN TRAINING CONFERENCE & COURSE FEES SALARIES (ADM) SUPERANNUATION (ADMIN) EMPLOYEE INSURANCE - WORKERS COMPENSATION DEPRECIATION (ADM) COMPUTER SOFTWARE COSTS OFFICE & SURROUNDS MTCE. OTH OFFICE EXPENSES (A003 PRINTING & STATIONERY COMPUTER MTCE AND AGREEMENTS	(580,916) 1,240 53,980 848,910 83,521 49,688 55,922 41,600 84,573 6,240 15,600 139,272	0 0 (36,000) (5,000) 0 0 0 0 0	(580,916) 1,240 53,980 812,910 78,521 49,688 55,922 41,600 84,573 6,240 15,600 139,272	(193,618) 412 17,989 270,968 26,172 24,843 18,637 13,864 32,108 2,077 5,198 46,418	222,283 526 20,485 244,801 27,414 32,079 (24,283 31,243 1,976 3,563
Admini 0036 0066 0250 0262 0272 0282 0292 0342 0352 0362 0372 0382 0392 0402	stration -	Expenditure ADMIN EMPLOYEE COSTS REALLOCATED GEN ADMIN COSTS REALLOCATED LEASE INTEREST EXPENSE - ADMIN ADMIN TRAINING CONFERENCE & COURSE FEES SALARIES (ADM) SUPERANNUATION (ADMIN) EMPLOYEE INSURANCE - WORKERS COMPENSATION DEPRECIATION (ADM) COMPUTER SOFTWARE COSTS OFFICE & SURROUNDS MTCE. OTH OFFICE EXPENSES (A003 PRINTING & STATIONERY COMPUTER MTCE AND AGREEMENTS UNIFORM ALLOWANCE	(580,916) 1,240 53,980 848,910 83,521 49,688 55,922 41,600 84,573 6,240 15,600 139,272 6,000	0 0 (36,000) (5,000) 0 0 0 0 0 0	(580,916) 1,240 53,980 812,910 78,521 49,688 55,922 41,600 84,573 6,240 15,600 139,272 6,000	(193,618) 412 17,989 270,968 26,172 24,843 18,637 13,864 32,108 2,077 5,198 46,418 1,997	222,283 526 20,485 244,801 27,414 32,079 (24,283 31,243 1,976 3,563 74,827
Admini 0036 0066 0250 0262 0272 0282 0292 0342 0352 0362 0372 0382 0392 0402 0432	stration -	Expenditure ADMIN EMPLOYEE COSTS REALLOCATED GEN ADMIN COSTS REALLOCATED LEASE INTEREST EXPENSE - ADMIN ADMIN TRAINING CONFERENCE & COURSE FEES SALARIES (ADM) SUPERANNUATION (ADMIN) EMPLOYEE INSURANCE - WORKERS COMPENSATION DEPRECIATION (ADM) COMPUTER SOFTWARE COSTS OFFICE & SURROUNDS MTCE. OTH OFFICE EXPENSES (A003 PRINTING & STATIONERY COMPUTER MTCE AND AGREEMENTS UNIFORM ALLOWANCE VEHICLE RUNNING COSTS	(580,916) 1,240 53,980 848,910 83,521 49,688 55,922 41,600 84,573 6,240 15,600 139,272 6,000 23,000	0 0 (36,000) (5,000) 0 0 0 0 0 0	(580,916) 1,240 53,980 812,910 78,521 49,688 55,922 41,600 84,573 6,240 15,600 139,272 6,000 23,000	(193,618) 412 17,989 270,968 26,172 24,843 18,637 13,864 32,108 2,077 5,198 46,418 1,997 7,663	(222,283) 526 20,485 244,801 27,414 32,079 (24,283) 31,243 1,976 3,563 74,827
Admini 0036 0066 0250 0262 0272 0282 0292 0342 0352 0362 0372 0382 0392 0402	stration -	Expenditure ADMIN EMPLOYEE COSTS REALLOCATED GEN ADMIN COSTS REALLOCATED LEASE INTEREST EXPENSE - ADMIN ADMIN TRAINING CONFERENCE & COURSE FEES SALARIES (ADM) SUPERANNUATION (ADMIN) EMPLOYEE INSURANCE - WORKERS COMPENSATION DEPRECIATION (ADM) COMPUTER SOFTWARE COSTS OFFICE & SURROUNDS MTCE. OTH OFFICE EXPENSES (A003 PRINTING & STATIONERY COMPUTER MTCE AND AGREEMENTS UNIFORM ALLOWANCE	(580,916) 1,240 53,980 848,910 83,521 49,688 55,922 41,600 84,573 6,240 15,600 139,272 6,000	0 0 (36,000) (5,000) 0 0 0 0 0 0	(580,916) 1,240 53,980 812,910 78,521 49,688 55,922 41,600 84,573 6,240 15,600 139,272 6,000	(193,618) 412 17,989 270,968 26,172 24,843 18,637 13,864 32,108 2,077 5,198 46,418 1,997	(222,283) 526 20,485 244,801 27,414 32,079 0 24,283 31,243 1,976 3,563 74,827 0 5,714 587
Admini 0036 0066 0250 0262 0272 0282 0292 0342 0352 0362 0372 0382 0392 0402 0432 0452 0532 0542	stration -	Expenditure ADMIN EMPLOYEE COSTS REALLOCATED GEN ADMIN COSTS REALLOCATED LEASE INTEREST EXPENSE - ADMIN ADMIN TRAINING CONFERENCE & COURSE FEES SALARIES (ADM) SUPERANNUATION (ADMIN) EMPLOYEE INSURANCE - WORKERS COMPENSATION DEPRECIATION (ADM) COMPUTER SOFTWARE COSTS OFFICE & SURROUNDS MTCE. OTH OFFICE EXPENSES (A003 PRINTING & STATIONERY COMPUTER MTCE AND AGREEMENTS UNIFORM ALLOWANCE VEHICLE RUNNING COSTS ADVERTISING TELEPHONE & FACSIMILE POSTAGE	(580,916) 1,240 53,980 848,910 83,521 49,688 55,922 41,600 84,573 6,240 15,600 139,272 6,000 23,000 1,040 27,000 5,100	0 0 (36,000) (5,000) 0 0 0 0 0 0 0 0 0	(580,916) 1,240 53,980 812,910 78,521 49,688 55,922 41,600 84,573 6,240 15,600 139,272 6,000 23,000 1,040 27,000 5,100	(193,618) 412 17,989 270,968 26,172 24,843 18,637 13,864 32,108 2,077 5,198 46,418 1,997 7,663 344 8,998 1,697	(222,283) 526 20,485 244,801 27,414 32,079 (24,283) 31,243 1,976 3,563 74,827 (05,714 587 7,545 713
Admini 0036 0066 0250 0262 0272 0282 0292 0342 0352 0362 0372 0382 0392 0402 0432 0452 0532 0542 0562	stration -	ADMIN EMPLOYEE COSTS REALLOCATED GEN ADMIN COSTS REALLOCATED LEASE INTEREST EXPENSE - ADMIN ADMIN TRAINING CONFERENCE & COURSE FEES SALARIES (ADM) SUPERANNUATION (ADMIN) EMPLOYEE INSURANCE - WORKERS COMPENSATION DEPRECIATION (ADM) COMPUTER SOFTWARE COSTS OFFICE & SURROUNDS MTCE. OTH OFFICE EXPENSES (A003 PRINTING & STATIONERY COMPUTER MTCE AND AGREEMENTS UNIFORM ALLOWANCE VEHICLE RUNNING COSTS ADVERTISING TELEPHONE & FACSIMILE POSTAGE OFFICE EQUIPMENT MAINTENANCE	(580,916) 1,240 53,980 848,910 83,521 49,688 55,922 41,600 84,573 6,240 15,600 139,272 6,000 23,000 1,040 27,000 5,100 15,080	0 0 (36,000) (5,000) 0 0 0 0 0 0 0 0 0 0 0	(580,916) 1,240 53,980 812,910 78,521 49,688 55,922 41,600 84,573 6,240 15,600 139,272 6,000 23,000 1,040 27,000 5,100 15,080	(193,618) 412 17,989 270,968 26,172 24,843 18,637 13,864 32,108 2,077 5,198 46,418 1,997 7,663 344 8,998 1,697 5,025	(222,283) 526 20,485 244,801 27,414 32,079 (24,283) 31,243 1,976 3,563 74,827 (5,714 587 7,545 713 1,436
Admini 0036 0066 0250 0262 0272 0282 0292 0342 0352 0362 0372 0382 0392 0402 0432 0452 0532 0542 0562 0582	stration -	Expenditure ADMIN EMPLOYEE COSTS REALLOCATED GEN ADMIN COSTS REALLOCATED LEASE INTEREST EXPENSE - ADMIN ADMIN TRAINING CONFERENCE & COURSE FEES SALARIES (ADM) SUPERANNUATION (ADMIN) EMPLOYEE INSURANCE - WORKERS COMPENSATION DEPRECIATION (ADM) COMPUTER SOFTWARE COSTS OFFICE & SURROUNDS MTCE. OTH OFFICE EXPENSES (A003 PRINTING & STATIONERY COMPUTER MTCE AND AGREEMENTS UNIFORM ALLOWANCE VEHICLE RUNNING COSTS ADVERTISING TELEPHONE & FACSIMILE POSTAGE OFFICE EQUIPMENT MAINTENANCE CONTRACT STAFF WAGES	(580,916) 1,240 53,980 848,910 83,521 49,688 55,922 41,600 84,573 6,240 15,600 139,272 6,000 23,000 23,000 1,040 27,000 5,100 15,080	0 0 (36,000) (5,000) 0 0 0 0 0 0 0 0 0 0 0	(580,916) 1,240 53,980 812,910 78,521 49,688 55,922 41,600 84,573 6,240 15,600 139,272 6,000 23,000 1,040 27,000 5,100 15,080 0	(193,618) 412 17,989 270,968 26,172 24,843 18,637 13,864 32,108 2,077 5,198 46,418 1,997 7,663 344 8,998 1,697 5,025	(222,283) 526 20,485 244,801 27,414 32,079 (24,283) 31,243 1,976 3,563 74,827 (0 5,714 587 7,545 713 1,436
Admini 0036 0066 0250 0262 0272 0282 0292 0342 0352 0362 0372 0382 0392 0402 0432 0452 0532 0542 0562	stration -	ADMIN EMPLOYEE COSTS REALLOCATED GEN ADMIN COSTS REALLOCATED LEASE INTEREST EXPENSE - ADMIN ADMIN TRAINING CONFERENCE & COURSE FEES SALARIES (ADM) SUPERANNUATION (ADMIN) EMPLOYEE INSURANCE - WORKERS COMPENSATION DEPRECIATION (ADM) COMPUTER SOFTWARE COSTS OFFICE & SURROUNDS MTCE. OTH OFFICE EXPENSES (A003 PRINTING & STATIONERY COMPUTER MTCE AND AGREEMENTS UNIFORM ALLOWANCE VEHICLE RUNNING COSTS ADVERTISING TELEPHONE & FACSIMILE POSTAGE OFFICE EQUIPMENT MAINTENANCE	(580,916) 1,240 53,980 848,910 83,521 49,688 55,922 41,600 84,573 6,240 15,600 139,272 6,000 23,000 1,040 27,000 5,100 15,080	0 0 (36,000) (5,000) 0 0 0 0 0 0 0 0 0 0 0	(580,916) 1,240 53,980 812,910 78,521 49,688 55,922 41,600 84,573 6,240 15,600 139,272 6,000 23,000 1,040 27,000 5,100 15,080	(193,618) 412 17,989 270,968 26,172 24,843 18,637 13,864 32,108 2,077 5,198 46,418 1,997 7,663 344 8,998 1,697 5,025	(222,283) 526 20,485 244,801 27,414 32,079 (24,283) 31,243 1,976 3,563 74,827 (5,714 587 7,545 713 1,436 (6) 3,228
Admini 0036 0066 0250 0262 0272 0282 0292 0342 0352 0362 0372 0382 0402 0452 0532 0542 0562 0582 0882 1072	stration -	Expenditure ADMIN EMPLOYEE COSTS REALLOCATED GEN ADMIN COSTS REALLOCATED LEASE INTEREST EXPENSE - ADMIN ADMIN TRAINING CONFERENCE & COURSE FEES SALARIES (ADM) SUPERANNUATION (ADMIN) EMPLOYEE INSURANCE - WORKERS COMPENSATION DEPRECIATION (ADM) COMPUTER SOFTWARE COSTS OFFICE & SURROUNDS MTCE. OTH OFFICE EXPENSES (A003 PRINTING & STATIONERY COMPUTER MTCE AND AGREEMENTS UNIFORM ALLOWANCE VEHICLE RUNNING COSTS ADVERTISING TELEPHONE & FACSIMILE POSTAGE OFFICE EQUIPMENT MAINTENANCE CONTRACT STAFF WAGES BANK CHARGES INSURANCE - OTHER FRINGE BENEFITS TAX	(580,916) 1,240 53,980 848,910 83,521 49,688 55,922 41,600 84,573 6,240 15,600 139,272 6,000 23,000 27,000 5,100 15,080 0 16,120 32,152 29,999	0 (36,000) (5,000) 0 0 0 0 0 0 0 0 0 0 0 0 0 0	(580,916) 1,240 53,980 812,910 78,521 49,688 55,922 41,600 84,573 6,240 15,600 139,272 6,000 23,000 27,000 5,100 15,080 0 16,120 32,152 29,999	(193,618) 412 17,989 270,968 26,172 24,843 18,637 13,864 32,108 2,077 5,198 46,418 1,997 7,663 344 8,998 1,697 5,025 0 5,370 32,150 7,499	(222,283) 526 20,485 244,801 27,414 32,079 (24,283) 31,243 1,976 3,563 74,827 (5,714 587 7,545 713 1,436 (3,228 15,601 14,422
Admini 0036 0066 0250 0262 0272 0282 0292 0342 0352 0362 0372 0382 0402 0432 0452 0532 0542 0562 0582 0852 0882	stration -	ADMIN EMPLOYEE COSTS REALLOCATED GEN ADMIN COSTS REALLOCATED LEASE INTEREST EXPENSE - ADMIN ADMIN TRAINING CONFERENCE & COURSE FEES SALARIES (ADM) SUPERANNUATION (ADMIN) EMPLOYEE INSURANCE - WORKERS COMPENSATION DEPRECIATION (ADM) COMPUTER SOFTWARE COSTS OFFICE & SURROUNDS MTCE. OTH OFFICE EXPENSES (A003 PRINTING & STATIONERY COMPUTER MTCE AND AGREEMENTS UNIFORM ALLOWANCE VEHICLE RUNNING COSTS ADVERTISING TELEPHONE & FACSIMILE POSTAGE OFFICE EQUIPMENT MAINTENANCE CONTRACT STAFF WAGES BANK CHARGES INSURANCE - OTHER FRINGE BENEFITS TAX COMPUTER USER GROUP SUBSCRIPTION	(580,916) 1,240 53,980 848,910 83,521 49,688 55,922 41,600 84,573 6,240 15,600 139,272 6,000 23,000 27,000 5,100 15,080 0 16,120 32,152	0 0 (36,000) (5,000) 0 0 0 0 0 0 0 0 0 0 0 0 0	(580,916) 1,240 53,980 812,910 78,521 49,688 55,922 41,600 84,573 6,240 15,600 139,272 6,000 23,000 1,040 27,000 5,100 15,080 0 16,120 32,152	(193,618) 412 17,989 270,968 26,172 24,843 18,637 13,864 32,108 2,077 5,198 46,418 1,997 7,663 344 8,998 1,697 5,025 0 5,370 32,150	(222,283) 526 20,485 244,801 27,414 32,079 (24,283) 31,243 1,976 3,563 74,827 (5,714 587 7,545 713 1,436 (3,228 15,601 14,422
Admini 0036 0066 0250 0262 0272 0282 0292 0342 0352 0362 0372 0382 0402 0452 0532 0542 0562 0582 0882 1072	stration -	Expenditure ADMIN EMPLOYEE COSTS REALLOCATED GEN ADMIN COSTS REALLOCATED LEASE INTEREST EXPENSE - ADMIN ADMIN TRAINING CONFERENCE & COURSE FEES SALARIES (ADM) SUPERANNUATION (ADMIN) EMPLOYEE INSURANCE - WORKERS COMPENSATION DEPRECIATION (ADM) COMPUTER SOFTWARE COSTS OFFICE & SURROUNDS MTCE. OTH OFFICE EXPENSES (A003 PRINTING & STATIONERY COMPUTER MTCE AND AGREEMENTS UNIFORM ALLOWANCE VEHICLE RUNNING COSTS ADVERTISING TELEPHONE & FACSIMILE POSTAGE OFFICE EQUIPMENT MAINTENANCE CONTRACT STAFF WAGES BANK CHARGES INSURANCE - OTHER FRINGE BENEFITS TAX COMPUTER USER GROUP SUBSCRIPTION CEO NETWORKING & STAFF REWARDS	(580,916) 1,240 53,980 848,910 83,521 49,688 55,922 41,600 84,573 6,240 15,600 139,272 6,000 23,000 27,000 5,100 15,080 0 16,120 32,152 29,999	0 (36,000) (5,000) 0 0 0 0 0 0 0 0 0 0 0 0 0 0	(580,916) 1,240 53,980 812,910 78,521 49,688 55,922 41,600 84,573 6,240 15,600 139,272 6,000 23,000 27,000 5,100 15,080 0 16,120 32,152 29,999	(193,618) 412 17,989 270,968 26,172 24,843 18,637 13,864 32,108 2,077 5,198 46,418 1,997 7,663 344 8,998 1,697 5,025 0 5,370 32,150 7,499	(222,283) 526 20,485 244,801 27,414 32,079 (24,283) 31,243 1,976 3,563 74,827 (5,714 587 7,545 713 1,436 (6) 3,228 15,601 14,422
Admini 0036 0066 0250 0262 0272 0282 0292 0342 0352 0362 0372 0382 0402 0452 0532 0542 0542 0562 0582 0882 1072 1092 5572	stration -	ADMIN EMPLOYEE COSTS REALLOCATED GEN ADMIN COSTS REALLOCATED LEASE INTEREST EXPENSE - ADMIN ADMIN TRAINING CONFERENCE & COURSE FEES SALARIES (ADM) SUPERANNUATION (ADMIN) EMPLOYEE INSURANCE - WORKERS COMPENSATION DEPRECIATION (ADM) COMPUTER SOFTWARE COSTS OFFICE & SURROUNDS MTCE. OTH OFFICE EXPENSES (A003 PRINTING & STATIONERY COMPUTER MTCE AND AGREEMENTS UNIFORM ALLOWANCE VEHICLE RUNNING COSTS ADVERTISING TELEPHONE & FACSIMILE POSTAGE OFFICE EQUIPMENT MAINTENANCE CONTRACT STAFF WAGES BANK CHARGES INSURANCE - OTHER FRINGE BENEFITS TAX COMPUTER USER GROUP SUBSCRIPTION	(580,916) 1,240 53,980 848,910 83,521 49,688 55,922 41,600 84,573 6,240 15,600 139,272 6,000 23,000 1,040 27,000 5,100 15,080 0 16,120 32,152 29,999 728	0 0 (36,000) (5,000) 0 0 0 0 0 0 0 0 0 0 0 0 0 0 0 0 0	(580,916) 1,240 53,980 812,910 78,521 49,688 55,922 41,600 84,573 6,240 15,600 139,272 6,000 23,000 1,040 27,000 5,100 15,080 0 16,120 32,152 29,999 728	(193,618) 412 17,989 270,968 26,172 24,843 18,637 13,864 32,108 2,077 5,198 46,418 1,997 7,663 344 8,998 1,697 5,025 0 5,370 32,150 7,499 240	(222,283) 526 20,485 244,801 27,414 32,075 (24,283) 31,245 1,976 3,563 74,827 (5,714 5887 7,545 71,436 (3,225 15,601 14,422 700
Admini 0036 0066 0250 0262 0272 0282 0292 0342 0352 0362 0372 0382 0402 0432 0452 0532 0542 0562 0582 0882 1072 1092	stration -	ADMIN EMPLOYEE COSTS REALLOCATED GEN ADMIN COSTS REALLOCATED LEASE INTEREST EXPENSE - ADMIN ADMIN TRAINING CONFERENCE & COURSE FEES SALARIES (ADM) SUPERANNUATION (ADMIN) EMPLOYEE INSURANCE - WORKERS COMPENSATION DEPRECIATION (ADM) COMPUTER SOFTWARE COSTS OFFICE & SURROUNDS MTCE. OTH OFFICE EXPENSES (A003 PRINTING & STATIONERY COMPUTER MTCE AND AGREEMENTS UNIFORM ALLOWANCE VEHICLE RUNNING COSTS ADVERTISING TELEPHONE & FACSIMILE POSTAGE OFFICE EQUIPMENT MAINTENANCE CONTRACT STAFF WAGES BANK CHARGES INSURANCE - OTHER FRINGE BENEFITS TAX COMPUTER USER GROUP SUBSCRIPTION CEO NETWORKING & STAFF REWARDS ALLOWANCE	(580,916) 1,240 53,980 848,910 83,521 49,688 55,922 41,600 84,573 6,240 15,600 23,000 1,040 27,000 5,100 15,080 0 16,120 32,152 29,999 728 1,500	0 0 (36,000) (5,000) 0 0 0 0 0 0 0 0 0 0 0 0 0 0 0 0 0	(580,916) 1,240 53,980 812,910 78,521 49,688 55,922 41,600 84,573 6,240 15,600 139,272 6,000 23,000 1,040 27,000 5,100 15,080 0 16,120 32,152 29,999 728 1,500	(193,618) 412 17,989 270,968 26,172 24,843 18,637 13,864 32,108 2,077 5,198 46,418 1,997 7,663 344 8,998 1,697 5,025 0 5,370 32,150 7,499 240 497	(304,294) (222,283) 526 20,485 244,801 27,414 32,079 0 24,283 31,243 1,976 3,563 74,827 0 5,714 587 7,545 713 1,436 0 3,228 15,601 14,422 700 0
Admini 0036 0066 0250 0262 0272 0282 0292 0342 0352 0362 0372 0382 0392 0402 0432 0452 0532 0562 0582 0582 0882 1072 1092 5572	stration -	Expenditure ADMIN EMPLOYEE COSTS REALLOCATED GEN ADMIN COSTS REALLOCATED LEASE INTEREST EXPENSE - ADMIN ADMIN TRAINING CONFERENCE & COURSE FEES SALARIES (ADM) SUPERANNUATION (ADMIN) EMPLOYEE INSURANCE - WORKERS COMPENSATION DEPRECIATION (ADM) COMPUTER SOFTWARE COSTS OFFICE & SURROUNDS MTCE. OTH OFFICE EXPENSES (A003 PRINTING & STATIONERY COMPUTER MTCE AND AGREEMENTS UNIFORM ALLOWANCE VEHICLE RUNNING COSTS ADVERTISING TELEPHONE & FACSIMILE POSTAGE OFFICE EQUIPMENT MAINTENANCE CONTRACT STAFF WAGES BANK CHARGES INSURANCE - OTHER FRINGE BENEFITS TAX COMPUTER USER GROUP SUBSCRIPTION CEO NETWORKING & STAFF REWARDS ALLOWANCE STAFF RECRUITMENT COSTS - ADMIN OCCUPATIONAL SAFETY AND HEALTH (RE-ALLOC.	(580,916) 1,240 53,980 848,910 83,521 49,688 55,922 41,600 84,573 6,240 15,600 139,272 6,000 23,000 1,040 27,000 5,100 15,080 0 16,120 32,152 29,999 728 1,500 10,000	0 0 (36,000) (5,000) 0 0 0 0 0 0 0 0 0 0 0 0 0 0 0 0 0	(580,916) 1,240 53,980 812,910 78,521 49,688 55,922 41,600 84,573 6,240 15,600 139,272 6,000 23,000 1,040 27,000 5,100 15,080 0 16,120 32,152 29,999 728 1,500 10,000	(193,618) 412 17,989 270,968 26,172 24,843 18,637 13,864 32,108 2,077 5,198 46,418 1,997 7,663 344 8,998 1,697 5,025 0 5,370 32,150 7,499 240 497 3,333	(222,283) 526 20,485 244,801 27,414 32,079 (24,283) 31,243 1,976 3,563 74,827 (5,714 587 7,545 713 1,436 (6) 3,226 15,601 14,422 700 (6) 4,685

СОА	Job Description	2022/2023 Orginal Budget \$	Budget Amendments	2022/2023 Current Budget \$	2022/2023 YTD Budget \$	2022/2023 Actual \$
	nce - Schedule 4 ration - Income					
7863	INSURANCE REBATES	(20,000)	0	(20,000)	(6,666)	(13,793
7873	REIMBURSEMENTS - ADMINISTRATION	(11,319)	0	(11,319)	(3,770)	(16,233
	Total Operating Income Administration	(31,319)	0	(31,319)	(10,436)	(30,026
	verance Costs - Expense					
0156	ADMIN SALARIES REALLOCATED TO OTHER GOVERNANCE.	42,967	0	42,967	14,320	13,313
0182	SUBSCRIPTIONS	32,000	0	32,000	10,663	38,18
0206	GEN ADMIN COSTS REALLOC TO OTHER GOVERNANCE	42,527	0	42,527	14,172	16,27
0892	NON-SPECIFIC LEGAL COSTS	15,600	0	15,600	5,198	1,200
0952	AUDIT FEES	51,480	0	51,480	17,157	,
0962	CONSULTANTS FEES	117,312	0	117,312	39,099	95,328
1042	PUBLIC RELATIONS	21,320	0	21,320	7,103	2,99
1082	RESOURCE SHAR/ECON DEV	22,000	0	22,000	7,330	9,75
3772	SALARIES - GOVERNANCE	151,952	0	151.952	50,643	40,56
5862	SUPERANNUATION (GOVERNANCE)	17,107	0	17,107	5,701	4,49
5912	RISK MANAGEMENT	11,440	0	11,440	3,810	,
6122	EMPLOYEE INSURANCE - WORKERS COMPENSATION	7,041	0	7,041	3,520	3,19
9132	EMPLOYEE PROVISIONS - GOVERNANCE	0	0	0	0	(
	Total Operating expenditure Governancve Other	532,746	0	532,746	178,716	225,297
	nce - Schedule 4					
	verance Costs - Income	(000)		(000)	(004)	
0333	CONTRIBUTIONS PEIMPLIPSEMENTS STAFF TELEPLIONE	(800)	0	(800)	(264)	
0901 0921	REIMBURSEMENTS - STAFF TELEPHONE FEES & CHARGES	(150) (204)	0	(150) (204)	(48) (65)	(4
0951	REIMBURSEMENTS - STAFF UNIFORM	(204)	0	(204)	(64)	(4
1041	FEES & CHARGES - GST FREE	(204)	0	(204)	(65)	
	Total Operating Income Governance Other	(1,558)	0	(1,558)	(506)	(4
	Summary of Operations - Governance Program Members of Council					
	Sub Total Operating Expenditure	643,557	0	643,557	212,313	173,90
	Sub Total Operating Income	(152)		(152)	(48)	(530
	Administration =	643,405	0	643,405	212,265	173,37
	Sub Total Operating Expenditure	0	(33,508)	(33,508)	19,963	
	Sub Total Operating Income	(31,319)	(22 508)	(31,319)	(10,436)	(30,026
	Other Governace	(31,319)	(33,508)	(64,827)	9,527	(30,026
	Sub Total Operating Expenditure	532,746		532,746		225,29
	Sub Total Operating Income	(1,558)	0	(1,558)	(506)	(4
	=	531,188	0	531,188	178,210	225,29
	Total Operating Expenditure	1,176,304	(33.508)	1,142,796	410.992	399 199
	Total Operating Expenditure Total Operating Income	1,176,304 (33,029)	(33,508)	1,142,796 (33,029)	410,992 (10,990)	399,199 (30,560

COA	Job	Description	2022/2023 Orginal Budget \$	Budget Amendments	2022/2023 Current Budget \$	2022/2023 YTD Budget \$	2022/2023 Actual \$
Law, O	rder & Pul	olic Safety - Schedule 5 Expenditure					
0216	evention -	ADMIN SALARIES REALLOC TO FIRE CONTROL	63.439	0	63,439	21,142	19,656
		GENERAL ADMIN COSTS REALLOC TO FIRE	,		,	,	
0266		CONTROL	31,960	0	31,960	10,651	12,229
0632		FIRE CONTROL EXPENSES	43,000	0	43,000	17,238	(6,385)
0642		INSURANCE (FC)	45,308	0	45,308	45,306	27,064
0672		PUBLIC STANDPIPES	25,000	0	25,000	8,330	904
0682		BUSH FIRE MITIGATION - SHIRE	10,400	0	10,400	3,465	42
1062 1132		DEPRECIATION (FC) CESM - EMERGENCY MGMT SALS	59,666 123,616	0	59,666 123,616	19,886 41,200	47,936
1172		ARGYLE IRISHTOWN BFB STATION PLANNING AND	18,430	0	18,430	6,142	47,930
		STUDIES			·	,	
3572 5142		FURNITURE & EQUIPMENT UNDER THRESHOLD ESL OPERATING EXPENSES SHIRE	2,373 177.235	0	2,373 177,235	788 60.340	76,494
5142		DEPRECIATION ON BRIGADE PLANT	349,965	0	349,965	116,643	<u>76,494</u> 0
6402		CESM SUPERANNUATION	13.611	0	13,611	4,534	3,486
6412		CESM OFFICE EXPENSES	23,508	0	23,508	8,940	10,587
6962		BUSH FIRE MITIGATION - SEMC	133,316	0	133,316	44,430	9,516
7382		REGIONAL BUSHFIRE MITIGATION CO-ORDINATOR - CONTRIBUTION	19,135	0	19,135	6,374	1,166
		Total Operating Expenditure Fire Prevention	1,139,963	0	1,139,963	415,409	202,695
	rder & Pul	olic Safety - Schedule 5 Income					
0703		FEES & CHARGES - FINES	(2,000)	0	(2,000)	(664)	0
0745		REIMBURSEMENTS	(1,000)	0	(1,000)	(332)	(14,624)
0773		CONTRIBUTIONS	(1,000)	0	(1,000)	(332)	(265)
0783		FEES & CHARGES - SALE OF STANDPIPE WATER	(30,000)	0	(30,000)	(9,999)	(1,919)
1011		FEES & CHARGES - ESL COMMISSION	(4,000)	0	(4,000)	(4,000)	(4,000)
5123		GRANTS - VBFB ESL OPERATING GRANT	(222,255)	0	(222,255)	(55,563)	(106,023)
5983		REIMBURSEMENTS - DFES FOR CESM	(102,468)	0	(102,468)	(34,150)	(17,847)
6963 0765		GRANTS - BUSHFIRE MITIGATION GRANTS (CAPITAL) - VBFB ESL ASSETS	(162,923)	0 1,146,785	(162,923)	(40,730) 0	0
0765	<u> </u>	Total Operating Income Fire Prevention	(1,672,431)	1,146,785	(525,646)	(145,770)	(144,678)
Law O	rdor & Dul	olic Safety - Schedule 5	(1,012,101)	.,,	(0-0,0.0)	(1.0,1.0)	(111,010)
		Expenditure					
0276		ADMIN SALARIES REALLOC TO ANIMAL CONTROL	37,177	0	37,177	12,388	11,519
0326		ADMIN GENERAL COSTS REALLOC TO ANIMAL CONTROL	27,858	0	27,858	9,283	10,660
0762		A/C TRAINING EXPENSES	2,500	0	2,500	832	2,706
0772		SALARIES (AC)	128,752	0	128,752	42,912	43,561
						5,326	4,754
0782		SUPERANNUATION (AC)	15,985	0	15,985		
0792		VEHICLE EXPENSE (AC)	15,500	0	15,500	5,165	·
0792 0802		VEHICLE EXPENSE (AC) GENERAL EXPENSES (AC)	15,500 11,025	0	15,500 11,025	5,165 5,122	·
0792 0802 0812		VEHICLE EXPENSE (AC) GENERAL EXPENSES (AC) CLOTHING ALLOWANCE	15,500 11,025 1,248	0 0 0	15,500 11,025 1,248	5,165 5,122 413	4,969 0
0792 0802 0812 0822		VEHICLE EXPENSE (AC) GENERAL EXPENSES (AC) CLOTHING ALLOWANCE TELEPHONE ALLOWANCE	15,500 11,025 1,248 1,989	0 0 0	15,500 11,025 1,248 1,989	5,165 5,122 413 660	4,969 0 555
0792 0802 0812 0822 0827		VEHICLE EXPENSE (AC) GENERAL EXPENSES (AC) CLOTHING ALLOWANCE TELEPHONE ALLOWANCE A/H CALL SERVICE - ANIMAL	15,500 11,025 1,248 1,989 4,000	0 0 0 0	15,500 11,025 1,248 1,989 4,000	5,165 5,122 413 660 1,332	4,969 0 555 344
0792 0802 0812 0822 0827 0832		VEHICLE EXPENSE (AC) GENERAL EXPENSES (AC) CLOTHING ALLOWANCE TELEPHONE ALLOWANCE A/H CALL SERVICE - ANIMAL DEPRECIATION (AC)	15,500 11,025 1,248 1,989 4,000 1,818	0 0 0 0 0	15,500 11,025 1,248 1,989 4,000 1,818	5,165 5,122 413 660 1,332 604	4,911 4,969 0 555 344
0792 0802 0812 0822 0827		VEHICLE EXPENSE (AC) GENERAL EXPENSES (AC) CLOTHING ALLOWANCE TELEPHONE ALLOWANCE A/H CALL SERVICE - ANIMAL	15,500 11,025 1,248 1,989 4,000	0 0 0 0 0 0	15,500 11,025 1,248 1,989 4,000	5,165 5,122 413 660 1,332	4,969 0 555 344 0
0792 0802 0812 0822 0827 0832 6821		VEHICLE EXPENSE (AC) GENERAL EXPENSES (AC) CLOTHING ALLOWANCE TELEPHONE ALLOWANCE A/H CALL SERVICE - ANIMAL DEPRECIATION (AC) P/L SALE OF ASSET (AC) Total Operating Expenditure Animal Control	15,500 11,025 1,248 1,989 4,000 1,818 1,357	0 0 0 0 0 0	15,500 11,025 1,248 1,989 4,000 1,818 1,357	5,165 5,122 413 660 1,332 604 452	4,969 0 555 344 0
0792 0802 0812 0822 0827 0832 6821 Law, O	rder & Pul Control -	VEHICLE EXPENSE (AC) GENERAL EXPENSES (AC) CLOTHING ALLOWANCE TELEPHONE ALLOWANCE A/H CALL SERVICE - ANIMAL DEPRECIATION (AC) P/L SALE OF ASSET (AC) Total Operating Expenditure Animal Control Dic Safety - Schedule 5 Income	15,500 11,025 1,248 1,989 4,000 1,818 1,357 249,210	0 0 0 0 0 0	15,500 11,025 1,248 1,989 4,000 1,818 1,357 249,210	5,165 5,122 413 660 1,332 604 452 84,489	4,969 0 555 344 0 0 83,978
0792 0802 0812 0822 0827 0832 6821 Law, O Animal		VEHICLE EXPENSE (AC) GENERAL EXPENSES (AC) CLOTHING ALLOWANCE TELEPHONE ALLOWANCE A/H CALL SERVICE - ANIMAL DEPRECIATION (AC) P/L SALE OF ASSET (AC) Total Operating Expenditure Animal Control Dic Safety - Schedule 5 Income FEES & CHARGES - DOG REGISTRATION	15,500 11,025 1,248 1,989 4,000 1,818 1,357 249,210	0 0 0 0 0 0 0 0	15,500 11,025 1,248 1,989 4,000 1,818 1,357 249,210	5,165 5,122 413 660 1,332 604 452 84,489	4,969 0 555 344 0 0 83,978
0792 0802 0812 0822 0827 0832 6821 Law, O Animal 0833 0843		VEHICLE EXPENSE (AC) GENERAL EXPENSES (AC) CLOTHING ALLOWANCE TELEPHONE ALLOWANCE A/H CALL SERVICE - ANIMAL DEPRECIATION (AC) P/L SALE OF ASSET (AC) Total Operating Expenditure Animal Control Dic Safety - Schedule 5 Income FEES & CHARGES - DOG REGISTRATION FEES & CHARGES - FINES	15,500 11,025 1,248 1,989 4,000 1,818 1,357 249,210 (27,500) (4,000)	0 0 0 0 0 0 0 0	15,500 11,025 1,248 1,989 4,000 1,818 1,357 249,210 (27,500) (4,000)	5,165 5,122 413 660 1,332 604 452 84,489 (27,500) (1,332)	4,969 0 555 344 0 0 83,978 (10,300) (919)
0792 0802 0812 0822 0827 0832 6821 Law, O Animal 0833 0843		VEHICLE EXPENSE (AC) GENERAL EXPENSES (AC) CLOTHING ALLOWANCE TELEPHONE ALLOWANCE A/H CALL SERVICE - ANIMAL DEPRECIATION (AC) P/L SALE OF ASSET (AC) Total Operating Expenditure Animal Control Diic Safety - Schedule 5 Income FEES & CHARGES - DOG REGISTRATION FEES & CHARGES - ANIMAL FACILITY LICENSING	15,500 11,025 1,248 1,989 4,000 1,818 1,357 249,210 (27,500) (4,000) (510)	0 0 0 0 0 0 0 0	15,500 11,025 1,248 1,989 4,000 1,818 1,357 249,210 (27,500) (4,000) (510)	5,165 5,122 413 660 1,332 604 452 84,489 (27,500) (1,332) (168)	4,969 0 555 344 0 0 83,978 (10,300) (919) (100)
0792 0802 0812 0822 0827 0832 6821 Law, O Animal 0833 0843		VEHICLE EXPENSE (AC) GENERAL EXPENSES (AC) CLOTHING ALLOWANCE TELEPHONE ALLOWANCE A/H CALL SERVICE - ANIMAL DEPRECIATION (AC) P/L SALE OF ASSET (AC) Total Operating Expenditure Animal Control Dic Safety - Schedule 5 Income FEES & CHARGES - DOG REGISTRATION FEES & CHARGES - FINES	15,500 11,025 1,248 1,989 4,000 1,818 1,357 249,210 (27,500) (4,000)	0 0 0 0 0 0 0 0	15,500 11,025 1,248 1,989 4,000 1,818 1,357 249,210 (27,500) (4,000)	5,165 5,122 413 660 1,332 604 452 84,489 (27,500) (1,332)	4,969 0 555 344 0 0 83,978 (10,300) (919)

COA	Job	Description	2022/2023 Orginal Budget \$	Budget Amendments \$	2022/2023 Current Budget \$	2022/2023 YTD Budget \$	2022/2023 Actual \$
		blic Safety - Schedule 5 r & Public Safety - Expenditure					
0912	Law, Orde	DEPRECIATION (OTHER LAW & ORDER)	21,853	0	21,853	7,282	0
0922	A005	DBK BRANCH-EMERGENCY SVES	19,780	0	19,780	7,420	4,865
1142		AWARE PROGRAMME - EMERGENCY	5,760	0	5,760	1,917	C
1152	M032	MANAGEMENT EMERGENCY RESPONSE, FESA SES ETC	5,272	0	5,272	1,752	64
5192	111002	LEMC OPERATING EXPENSES	1,000	0	1,000	332	85
5193		EMERGENCY COMMUNICATION EXPENDITURE	1,530	0	1,530	508	368
5602		DEP'N ON SES PLANT COMMUNITY ROAD SAFETY	16,402 1,040	0	16,402 1,040	5,465 344	(
5742 5772		BUILDING MAINTENANCE (EX SES BUILDING)	1,040	0	1,040	594	630
6862		ADMIN SALARIES REALLOCATED - OLOPS	3,315	0	3,315	1,104	1,027
6872		GENERAL ADMIN COSTS REALLOCATED - OLOPS	1,750	0	1,750	580	670
		Total Operating Expenditure Other Law, Order & Public Safety	78,820	0	78,820	27,298	7,708
		blic Safety - Schedule 5					
Other 1153	Law, Orde	r & Public Safety - Income GRANTS AWARE PROGRAMME	(5,760)	0	(5,760)	(1,917)	(
1163		GRANT - SES ESL OPERATING GRANT	(19,780)	0	(19,780)	(4,945)	(4,357)
		Total Operating Income Other Law, Order & Public Safety	(25,540)	0	(25,540)	(6,862)	(4,357)
		Fire Prevention Sub Total Operating Expenditure Sub Total Operating Income	1,139,963 (1,672,431)	0 1,146,785	1,139,963 (525,646)	415,409 (145,770)	202,695 (144,678)
		Animal Control	(532,468)	1,146,785	614,317	269,639	58,017
		Sub Total Operating Expenditure	249,210	0	249,210	84,489	83,978
		Sub Total Operating Income	(39,660)	0	(39,660)	(34,607)	(14,721)
			209,550	0	209,550	49,882	69,257
		Other Law, Order & Public Safety Sub Total Operating Expenditure	78,820	0	78,820	27,298	7,708
		Sub Total Operating Experiental Sub Total Operating Income	(25,540)	0	(25,540)	(6,862)	(4,357)
		:	53,280	0	53,280	20,436	3,351
		Total Operating Expenditure	1,467,993	0	1,467,993		294,381
		Total Operating Income	(1,737,631)	1,146,785			
		Program (Surplus)/Deficit	(, , ,		(590,846) 877.147	(187,239) 339.957	
Health	ı - Schedul	Program (Surplus)/Deficit	(, , ,	1,146,785	877,147	(187,239)	
Health		le 7 n & Administration - Expenditure	(269,638)	1,146,785	877,147	339,957	130,624
		le 7 n & Administration - Expenditure ADMIN SALARIES REALLOC TO HEALTH INSP.	(, , ,		, , ,	. , ,	130,624
Health		le 7 n & Administration - Expenditure ADMIN SALARIES REALLOC TO HEALTH INSP. ADMIN GENERAL COSTS REALLOC TO HEALTH	(269,638)	1,146,785	877,147	339,957	9,148
Health 0426 0476 1262		le 7 n & Administration - Expenditure ADMIN SALARIES REALLOC TO HEALTH INSP. ADMIN GENERAL COSTS REALLOC TO HEALTH INSP. INSP. SALARIES (HLTH)	(269,638) 29,526	1,146,785	29,526	9,839	9,148 6,025
Health 0426 0476 1262 1272		e 7 n & Administration - Expenditure ADMIN SALARIES REALLOC TO HEALTH INSP. ADMIN GENERAL COSTS REALLOC TO HEALTH INSP. INSP. SALARIES (HLTH) SUPERANNUATION - HEALTH	29,526 15,747 103,734 9,902	0 0 0 0	29,526 15,747 103,734 9,902	9,839 5,246 34,574 3,297	9,148 6,028 31,176
Health 0426 0476 1262 1272 1302		e 7 n & Administration - Expenditure ADMIN SALARIES REALLOC TO HEALTH INSP. ADMIN GENERAL COSTS REALLOC TO HEALTH INSP. INSP. SALARIES (HLTH) SUPERANNUATION - HEALTH CONF & TRAIN EXPENSES	29,526 15,747 103,734 9,902 2,045	0 0 0 0 0	29,526 15,747 103,734 9,902 2,045	9,839 5,246 34,574 3,297 680	9,148 6,025 31,176 3,546
Health 0426 0476 1262 1272 1302 1312		le 7 n & Administration - Expenditure ADMIN SALARIES REALLOC TO HEALTH INSP. ADMIN GENERAL COSTS REALLOC TO HEALTH INSP. INSP. SALARIES (HLTH) SUPERANNUATION - HEALTH CONF & TRAIN EXPENSES VEHICLE EXPENSES - HEALTH	29,526 15,747 103,734 9,902 2,045 7,800	0 0 0 0 0	29,526 15,747 103,734 9,902 2,045 7,800	9,839 5,246 34,574 3,297 680 2,597	9,148 6,025 31,176 3,546 (2,037
Health 0426 0476 1262 1272 1302 1312 1322		e 7 n & Administration - Expenditure ADMIN SALARIES REALLOC TO HEALTH INSP. ADMIN GENERAL COSTS REALLOC TO HEALTH INSP. INSP. SALARIES (HLTH) SUPERANNUATION - HEALTH CONF & TRAIN EXPENSES	29,526 15,747 103,734 9,902 2,045	0 0 0 0 0	29,526 15,747 103,734 9,902 2,045	9,839 5,246 34,574 3,297 680	9,148 6,025 31,176 3,546 (2,037 626
Health 0426 0476 1262 1272 1302		le 7 n & Administration - Expenditure ADMIN SALARIES REALLOC TO HEALTH INSP. ADMIN GENERAL COSTS REALLOC TO HEALTH INSP. SALARIES (HLTH) SUPERANNUATION - HEALTH CONF & TRAIN EXPENSES VEHICLE EXPENSES - HEALTH SUNDRY HEALTH EXPENSES	29,526 15,747 103,734 9,902 2,045 7,800 3,823	0 0 0 0 0 0 0	29,526 15,747 103,734 9,902 2,045 7,800 3,823	9,839 5,246 34,574 3,297 680 2,597 1,882	9,148 6,025 31,176 3,546 0 2,037 626
Health 0426 0476 1262 1272 1302 1312 1322 1332		Re 7 n & Administration - Expenditure ADMIN SALARIES REALLOC TO HEALTH INSP. ADMIN GENERAL COSTS REALLOC TO HEALTH INSP. SALARIES (HLTH) SUPERANNUATION - HEALTH CONF & TRAIN EXPENSES VEHICLE EXPENSES - HEALTH SUNDRY HEALTH EXPENSES LEGAL EXPENSES ANALYTICAL EXPENSES CONTRACT/RELIEF STAFF (FOOD INSPECTIONS)	29,526 15,747 103,734 9,902 2,045 7,800 3,823 540	0 0 0 0 0 0 0	29,526 15,747 103,734 9,902 2,045 7,800 3,823 540	9,839 5,246 34,574 3,297 680 2,597 1,882 177	9,148 6,025 31,176 3,546 (2,037 626 (1,371
Health 0426 0476 1262 1272 1302 1312 1322 1332 2082 3492 6182		Re 7 n & Administration - Expenditure ADMIN SALARIES REALLOC TO HEALTH INSP. ADMIN GENERAL COSTS REALLOC TO HEALTH INSP. SALARIES (HLTH) SUPERANNUATION - HEALTH CONF & TRAIN EXPENSES VEHICLE EXPENSES - HEALTH SUNDRY HEALTH EXPENSES LEGAL EXPENSES ANALYTICAL EXPENSES CONTRACT/RELIEF STAFF (FOOD INSPECTIONS) EMPLOYEE INSURANCE - WORKERS COMPENSATION	29,526 15,747 103,734 9,902 2,045 7,800 3,823 540 2,080 5,000 4,758	0 0 0 0 0 0 0 0 0 0 0	29,526 15,747 103,734 9,902 2,045 7,800 3,823 540 2,080 5,000 4,758	9,839 5,246 34,574 3,297 680 2,597 1,882 177 692	9,148 6,025 31,176 3,546 (2,037 626 (1,371
Health 0426 0476 1262 1272 1302 1312 1322 1332 2082 3492		Re 7 n & Administration - Expenditure ADMIN SALARIES REALLOC TO HEALTH INSP. ADMIN GENERAL COSTS REALLOC TO HEALTH INSP. SALARIES (HLTH) SUPERANNUATION - HEALTH CONF & TRAIN EXPENSES VEHICLE EXPENSES - HEALTH SUNDRY HEALTH EXPENSES LEGAL EXPENSES ANALYTICAL EXPENSES CONTRACT/RELIEF STAFF (FOOD INSPECTIONS) EMPLOYEE INSURANCE - WORKERS COMPENSATION FRINGE BENEFITS TAX - HEALTH	29,526 15,747 103,734 9,902 2,045 7,800 3,823 540 2,080 5,000	0 0 0 0 0 0 0 0 0 0	29,526 15,747 103,734 9,902 2,045 7,800 3,823 540 2,080 5,000	9,839 5,246 34,574 3,297 680 2,597 1,882 177 692 1,665	9,148 6,025 31,176 3,546 0 2,037 626 0 1,371 0 2,157
Health 0426 0476 1262 1272 1302 1312 1322 1332 2082 3492 6182		Re 7 n & Administration - Expenditure ADMIN SALARIES REALLOC TO HEALTH INSP. ADMIN GENERAL COSTS REALLOC TO HEALTH INSP. SALARIES (HLTH) SUPERANNUATION - HEALTH CONF & TRAIN EXPENSES VEHICLE EXPENSES - HEALTH SUNDRY HEALTH EXPENSES LEGAL EXPENSES ANALYTICAL EXPENSES CONTRACT/RELIEF STAFF (FOOD INSPECTIONS) EMPLOYEE INSURANCE - WORKERS COMPENSATION	29,526 15,747 103,734 9,902 2,045 7,800 3,823 540 2,080 5,000 4,758	0 0 0 0 0 0 0 0 0 0 0	29,526 15,747 103,734 9,902 2,045 7,800 3,823 540 2,080 5,000 4,758	9,839 5,246 34,574 3,297 680 2,597 1,882 177 692 1,665	9,148 6,025 31,176 3,546 (2,037 626 (1,371
Health 0426 0476 1262 1272 1302 1312 1322 1332 2082 3492 6182 7392 Health	n Inspectio	Re 7 n & Administration - Expenditure ADMIN SALARIES REALLOC TO HEALTH INSP. ADMIN GENERAL COSTS REALLOC TO HEALTH INSP. SALARIES (HLTH) SUPERANNUATION - HEALTH CONF & TRAIN EXPENSES VEHICLE EXPENSES - HEALTH SUNDRY HEALTH EXPENSES LEGAL EXPENSES ANALYTICAL EXPENSES CONTRACT/RELIEF STAFF (FOOD INSPECTIONS) EMPLOYEE INSURANCE - WORKERS COMPENSATION FRINGE BENEFITS TAX - HEALTH Total Operating Expenditure Health Inspection & Admin	29,526 15,747 103,734 9,902 2,045 7,800 3,823 540 2,080 5,000 4,758 5,202	0 0 0 0 0 0 0 0 0 0 0 0 0 0	29,526 15,747 103,734 9,902 2,045 7,800 3,823 540 2,080 5,000 4,758 5,202	9,839 5,246 34,574 3,297 680 2,597 1,882 177 692 1,665 2,379 1,300	9,148 6,025 31,176 3,546 (2,037 626 (1,371
Health 0426 0476 1262 1272 1302 1312 1322 1332 2082 3492 6182 7392 Health	n Inspectio	Re 7 n & Administration - Expenditure ADMIN SALARIES REALLOC TO HEALTH INSP. ADMIN GENERAL COSTS REALLOC TO HEALTH INSP. SALARIES (HLTH) SUPERANNUATION - HEALTH CONF & TRAIN EXPENSES VEHICLE EXPENSES - HEALTH SUNDRY HEALTH EXPENSES LEGAL EXPENSES ANALYTICAL EXPENSES CONTRACT/RELIEF STAFF (FOOD INSPECTIONS) EMPLOYEE INSURANCE - WORKERS COMPENSATION FRINGE BENEFITS TAX - HEALTH Total Operating Expenditure Health Inspection & Admin Re 7 n & Administration - Income FEES & CHARGES - GST FREE - LICENSING /	29,526 15,747 103,734 9,902 2,045 7,800 3,823 540 2,080 5,000 4,758 5,202	0 0 0 0 0 0 0 0 0 0 0 0 0 0	29,526 15,747 103,734 9,902 2,045 7,800 3,823 540 2,080 5,000 4,758 5,202	9,839 5,246 34,574 3,297 680 2,597 1,882 177 692 1,665 2,379 1,300	9,148 6,025 31,176 3,546 (2,037 626 (1,371
Health 0426 0476 1262 1272 1302 1312 1322 1332 2082 3492 6182 7392 Health Health	n Inspectio	le 7 n & Administration - Expenditure ADMIN SALARIES REALLOC TO HEALTH INSP. ADMIN GENERAL COSTS REALLOC TO HEALTH INSP. SALARIES (HLTH) SUPERANNUATION - HEALTH CONF & TRAIN EXPENSES VEHICLE EXPENSES - HEALTH SUNDRY HEALTH EXPENSES LEGAL EXPENSES ANALYTICAL EXPENSES CONTRACT/RELIEF STAFF (FOOD INSPECTIONS) EMPLOYEE INSURANCE - WORKERS COMPENSATION FRINGE BENEFITS TAX - HEALTH Total Operating Expenditure Health Inspection & Administration - Income	29,526 15,747 103,734 9,902 2,045 7,800 3,823 540 2,080 5,000 4,758 5,202 190,157	1,146,785 0 0 0 0 0 0 0 0 0 0 0 0 0 0 0 0 0 0	29,526 15,747 103,734 9,902 2,045 7,800 3,823 540 2,080 5,000 4,758 5,202 190,157	9,839 5,246 34,574 3,297 680 2,597 1,882 177 692 1,665 2,379 1,300 64,328	9,148 6,025 31,176 3,546 (2,037 626 (1,371 (2,157 2,501
Health 0426 0476 1262 1272 1302 1312 1322 1332 2082 3492 6182 7392 Health Health 1343	n Inspectio	Re 7 n & Administration - Expenditure ADMIN SALARIES REALLOC TO HEALTH INSP. ADMIN GENERAL COSTS REALLOC TO HEALTH INSP. SALARIES (HLTH) SUPERANNUATION - HEALTH CONF & TRAIN EXPENSES VEHICLE EXPENSES - HEALTH SUNDRY HEALTH EXPENSES LEGAL EXPENSES ANALYTICAL EXPENSES CONTRACT/RELIEF STAFF (FOOD INSPECTIONS) EMPLOYEE INSURANCE - WORKERS COMPENSATION FRINGE BENEFITS TAX - HEALTH Total Operating Expenditure Health Inspection & Admin Re 7 n & Administration - Income FEES & CHARGES - GST FREE - LICENSING / INSPECTIONS	29,526 15,747 103,734 9,902 2,045 7,800 3,823 540 2,080 5,000 4,758 5,202 190,157	1,146,785 0 0 0 0 0 0 0 0 0 0 0 0 0 0 0 0 0 0	29,526 15,747 103,734 9,902 2,045 7,800 3,823 540 2,080 5,000 4,758 5,202 190,157	9,839 5,246 34,574 3,297 680 2,597 1,882 177 692 1,665 2,379 1,300 64,328	9,148 6,025 31,176 3,546 (2,037 626 (1,371 (2,157 2,501 58,587

COA	Job	Description	2022/2023 Orginal Budget \$	Budget Amendments \$	2022/2023 Current Budget \$	2022/2023 YTD Budget \$	2022/2023 Actual \$
Health -	Schedul	e 7	3	•	3	\$	•
	Other - Ex	penditure					
1512 1592	B072	BANK CHARGES LOANS OTHER HEATH MEDICAL CENTRE MTC	371 16,992	0	371 16,992	7,142	6,802
1602	B072 B005	DENTAL SURGERY OPERATING	7,040	0	7,040	3,527	4,861
1612		INTEREST ON LOANS (MEDIC - TREASURY CORP)	2,244	0	2,244	0	985
1622		DEPRECIATION (MED/DENT)	43,660	0	43,660	14,549	000
		ADMIN EMPLOYEE COSTS REALLOCATED -			,	,	
6882		HEALTH	3,075	0	3,075	1,024	953
6892		GENERAL ADMIN COSTS REALLOCATED - HEALTH	1,018	0	1,018	336	390
		Total Operating Expenditure Health Other	74,401	0	74,401	26,698	13,991
Health -	Schedul	e 7					
	Other - Inc		(40.000)		(40,000)	(4.000)	100
1081		REIMBURSEMENTS	(13,000)	0	(13,000)	(4,330)	189
1091		FEES & CHARGES - PROPERTY LEASES Total Operating income Health Other	(113,619) (126,619)	0	(113,619) (126,619)	(37,867) (42,197)	(36,791) (36,603)
		Summary of Operations - Health Program	(120,019)	U	(120,013)	(42,137)	(30,003)
		Harli barrata O A battetatada					
		Health Inspection & Administration Sub Total Operating Expenditure	190,157	0	190,157	64,328	58,587
		Sub Total Operating Income	(24,710)	0	(24,710)	(8,230)	(4,556)
			165,447	0	165,447	56,098	54,031
		Health Other Sub Total Operating Expenditure	74,401	0	74,401	26,698	13,991
		Sub Total Operating Income	(126,619)	0	(126,619)	(42,197)	(36,603)
		-	(52,218)	0	(52,218)	(15,499)	(22,612)
		Total Operating Expenditure	264,558	0	264,558	91,026	72,578
		Total Operating Income	(151,329)	0	(151,329)	(50,427)	(41,159)
		Total operating income	(101,020)	U	(101,020)	(00,421)	(+1,100)
		Program (Surplus)/Deficit	113,229	0	113,229	40,599	31,419
Educati	on & Wel					· · · · · · · · · · · · · · · · · · ·	
		Program (Surplus)/Deficit				· · · · · · · · · · · · · · · · · · ·	
Preston 4007	Village F	Frogram (Surplus)/Deficit fare Schedule 8 Retirement UTILITY CHARGES (PRESTON VILLAGE)	113,229 16,440	0	113,229 16,440	40,599 5,474	31,419 9,945
Preston	Village F	Program (Surplus)/Deficit fare Schedule 8 Retirement	113,229	0	113,229	40,599	31,419 9,945
Preston 4007	Village F	Frogram (Surplus)/Deficit fare Schedule 8 Retirement UTILITY CHARGES (PRESTON VILLAGE)	113,229 16,440	0	113,229 16,440	40,599 5,474	31,419 9,945
Preston 4007 4017	Village F	Program (Surplus)/Deficit fare Schedule 8 Retirement UTILITY CHARGES (PRESTON VILLAGE) PROPERTY INSURANCE (PRESTON VILLAGE) WORKERS COMP INSURANCE (PRESTON VILLAGE) CONTRACTORS (PRESTON VILLAGE)	113,229 16,440 9,300	0 0 0	113,229 16,440 9,300	5,474 9,300	9,945 6,016 764
Preston 4007 4017 4027	Village F	Program (Surplus)/Deficit fare Schedule 8 Retirement UTILITY CHARGES (PRESTON VILLAGE) PROPERTY INSURANCE (PRESTON VILLAGE) WORKERS COMP INSURANCE (PRESTON VILLAGE) CONTRACTORS (PRESTON VILLAGE) EMERGENCY PHONE MONITORING (PRESTON	113,229 16,440 9,300 1,532	0 0 0	16,440 9,300 1,532	5,474 9,300 765	9,945 6,016 764 5,247
Preston 4007 4017 4027 4037	Village F	Program (Surplus)/Deficit fare Schedule 8 Retirement UTILITY CHARGES (PRESTON VILLAGE) PROPERTY INSURANCE (PRESTON VILLAGE) WORKERS COMP INSURANCE (PRESTON VILLAGE) CONTRACTORS (PRESTON VILLAGE) EMERGENCY PHONE MONITORING (PRESTON VILLAGE) VILLAGE)	113,229 16,440 9,300 1,532 9,800	0 0 0 0	16,440 9,300 1,532 9,800	5,474 9,300 765 3,262	9,945 6,016 764 5,247 609
Preston 4007 4017 4027 4037 4047	Village F	Program (Surplus)/Deficit fare Schedule 8 Retirement UTILITY CHARGES (PRESTON VILLAGE) PROPERTY INSURANCE (PRESTON VILLAGE) WORKERS COMP INSURANCE (PRESTON VILLAGE) CONTRACTORS (PRESTON VILLAGE) EMERGENCY PHONE MONITORING (PRESTON	16,440 9,300 1,532 9,800 2,500	0 0 0 0 0	16,440 9,300 1,532 9,800 2,500	5,474 9,300 765 3,262 832	9,945 6,016 764 5,247 609
Preston 4007 4017 4027 4037 4047 4057 4077 4167	Village F	Frogram (Surplus)/Deficit fare Schedule 8 Retirement UTILITY CHARGES (PRESTON VILLAGE) PROPERTY INSURANCE (PRESTON VILLAGE) WORKERS COMP INSURANCE (PRESTON VILLAGE) CONTRACTORS (PRESTON VILLAGE) EMERGENCY PHONE MONITORING (PRESTON VILLAGE) GENERAL EXPENSES (PRESTON VILLAGE) GROUNDS MAINTENANCE (PRESTON VILLAGE) SALARIES - PRESTON VILLAGE	16,440 9,300 1,532 9,800 2,500 5,000 15,000	0 0 0 0 0 0	113,229 16,440 9,300 1,532 9,800 2,500 5,000 15,000	5,474 9,300 765 3,262 832 164 1,665 4,998	9,945 6,016 764 5,247 609 0 2,170 5,341
Preston 4007 4017 4027 4037 4047 4057 4077 4167 4177	Village F	Frogram (Surplus)/Deficit fare Schedule 8 Retirement UTILITY CHARGES (PRESTON VILLAGE) PROPERTY INSURANCE (PRESTON VILLAGE) WORKERS COMP INSURANCE (PRESTON VILLAGE) CONTRACTORS (PRESTON VILLAGE) EMERGENCY PHONE MONITORING (PRESTON VILLAGE) GENERAL EXPENSES (PRESTON VILLAGE) GROUNDS MAINTENANCE (PRESTON VILLAGE) SALARIES - PRESTON VILLAGE SUPERANNUATION - PRESTON VILLAGE	16,440 9,300 1,532 9,800 2,500 5,000 15,000 2,500	0 0 0 0 0 0 0	113,229 16,440 9,300 1,532 9,800 2,500 5,000 15,000 2,500	5,474 9,300 765 3,262 832 164 1,665 4,998 832	9,945 6,016 764 5,247 609 0 2,170 5,341 586
Preston 4007 4017 4027 4037 4047 4057 4077 4167 4177 4192	Village F	Frogram (Surplus)/Deficit fare Schedule 8 Retirement UTILITY CHARGES (PRESTON VILLAGE) PROPERTY INSURANCE (PRESTON VILLAGE) WORKERS COMP INSURANCE (PRESTON VILLAGE) CONTRACTORS (PRESTON VILLAGE) EMERGENCY PHONE MONITORING (PRESTON VILLAGE) GENERAL EXPENSES (PRESTON VILLAGE) GROUNDS MAINTENANCE (PRESTON VILLAGE) SALARIES - PRESTON VILLAGE	113,229 16,440 9,300 1,532 9,800 2,500 5,000 15,000 2,500 32,000	0 0 0 0 0 0 0	113,229 16,440 9,300 1,532 9,800 2,500 5,000 15,000 2,500 32,000	5,474 9,300 765 3,262 832 164 1,665 4,998 832 10,663	9,945 6,016 764 5,247 609 0 2,170 5,341 586 7,737
Preston 4007 4017 4027 4037 4047 4057 4077 4167 4177	Village F	Frogram (Surplus)/Deficit fare Schedule 8 Retirement UTILITY CHARGES (PRESTON VILLAGE) PROPERTY INSURANCE (PRESTON VILLAGE) WORKERS COMP INSURANCE (PRESTON VILLAGE) CONTRACTORS (PRESTON VILLAGE) EMERGENCY PHONE MONITORING (PRESTON VILLAGE) GENERAL EXPENSES (PRESTON VILLAGE) GROUNDS MAINTENANCE (PRESTON VILLAGE) SALARIES - PRESTON VILLAGE SUPERANNUATION - PRESTON VILLAGE PRESTON VILLAGE RETIREMENT UNITS MTC	16,440 9,300 1,532 9,800 2,500 5,000 15,000 2,500	0 0 0 0 0 0 0	113,229 16,440 9,300 1,532 9,800 2,500 5,000 15,000 2,500	5,474 9,300 765 3,262 832 164 1,665 4,998 832	9,945 6,016 764 5,247 609 0 2,170 5,341 586 7,737
Preston 4007 4017 4027 4037 4047 4057 4077 4167 4177 4192	Village F	Frogram (Surplus)/Deficit fare Schedule 8 Retirement UTILITY CHARGES (PRESTON VILLAGE) PROPERTY INSURANCE (PRESTON VILLAGE) WORKERS COMP INSURANCE (PRESTON VILLAGE) CONTRACTORS (PRESTON VILLAGE) EMERGENCY PHONE MONITORING (PRESTON VILLAGE) GENERAL EXPENSES (PRESTON VILLAGE) GROUNDS MAINTENANCE (PRESTON VILLAGE) SALARIES - PRESTON VILLAGE SUPERANNUATION - PRESTON VILLAGE PRESTON VILLAGE RETIREMENT UNITS MTC ADMINISTRATION SALARIES REALLOCATED	113,229 16,440 9,300 1,532 9,800 2,500 5,000 15,000 2,500 32,000	0 0 0 0 0 0 0	113,229 16,440 9,300 1,532 9,800 2,500 5,000 15,000 2,500 32,000	5,474 9,300 765 3,262 832 164 1,665 4,998 832 10,663	9,945 6,016 764 5,247 609 0 2,170 5,341 586 7,737 1,335
Preston 4007 4017 4027 4037 4047 4057 4077 4167 4177 4192 5007	Village F	Frogram (Surplus)/Deficit fare Schedule 8 Retirement UTILITY CHARGES (PRESTON VILLAGE) PROPERTY INSURANCE (PRESTON VILLAGE) WORKERS COMP INSURANCE (PRESTON VILLAGE) CONTRACTORS (PRESTON VILLAGE) EMERGENCY PHONE MONITORING (PRESTON VILLAGE) GENERAL EXPENSES (PRESTON VILLAGE) GROUNDS MAINTENANCE (PRESTON VILLAGE) SALARIES - PRESTON VILLAGE SUPERANNUATION - PRESTON VILLAGE PRESTON VILLAGE RETIREMENT UNITS MTC ADMINISTRATION SALARIES REALLOCATED (PRESTON VILLAGE) GENERAL ADMINISTRATION COSTS REALLOCATED REALLOCATED (PRESTON VILLAGE) GENERAL MAINTENANCE COSTS - PRESTON	113,229 16,440 9,300 1,532 9,800 2,500 5,000 15,000 2,500 32,000 5,000	0 0 0 0 0 0 0 0 0	113,229 16,440 9,300 1,532 9,800 2,500 5,000 15,000 2,500 32,000 5,000	5,474 9,300 765 3,262 832 164 1,665 4,998 832 10,663 1,665	9,945 6,016 764 5,247 609 0 2,170 5,341 586 7,737 1,335
Preston 4007 4017 4027 4037 4047 4057 4077 4167 4177 4192 5007 5027	Village F	Frogram (Surplus)/Deficit fare Schedule 8 Retirement UTILITY CHARGES (PRESTON VILLAGE) PROPERTY INSURANCE (PRESTON VILLAGE) WORKERS COMP INSURANCE (PRESTON VILLAGE) CONTRACTORS (PRESTON VILLAGE) EMERGENCY PHONE MONITORING (PRESTON VILLAGE) GENERAL EXPENSES (PRESTON VILLAGE) GROUNDS MAINTENANCE (PRESTON VILLAGE) SALARIES - PRESTON VILLAGE SUPERANNUATION - PRESTON VILLAGE PRESTON VILLAGE RETIREMENT UNITS MTC ADMINISTRATION SALARIES REALLOCATED (PRESTON VILLAGE) GENERAL ADMINISTRATION COSTS REALLOCATED REALLOCATED (PRESTON VILLAGE) GENERAL MAINTENANCE COSTS - PRESTON VILLAGE	113,229 16,440 9,300 1,532 9,800 2,500 5,000 15,000 2,500 32,000 5,000 2,517 2,500	0 0 0 0 0 0 0 0 0 0 0	113,229 16,440 9,300 1,532 9,800 2,500 5,000 15,000 2,500 32,000 5,000 2,517 2,500	5,474 9,300 765 3,262 832 164 1,665 4,998 832 10,663 1,665	9,945 6,016 764 5,247 609 0 2,170 5,341 586 7,737 1,335
Preston 4007 4017 4027 4037 4047 4057 4077 4167 4177 4192 5007	Village F	Frogram (Surplus)/Deficit fare Schedule 8 Retirement UTILITY CHARGES (PRESTON VILLAGE) PROPERTY INSURANCE (PRESTON VILLAGE) WORKERS COMP INSURANCE (PRESTON VILLAGE) CONTRACTORS (PRESTON VILLAGE) EMERGENCY PHONE MONITORING (PRESTON VILLAGE) GENERAL EXPENSES (PRESTON VILLAGE) GROUNDS MAINTENANCE (PRESTON VILLAGE) SALARIES - PRESTON VILLAGE SUPERANNUATION - PRESTON VILLAGE PRESTON VILLAGE RETIREMENT UNITS MTC ADMINISTRATION SALARIES REALLOCATED (PRESTON VILLAGE) GENERAL ADMINISTRATION COSTS REALLOCATED REALLOCATED (PRESTON VILLAGE) GENERAL MAINTENANCE COSTS - PRESTON	113,229 16,440 9,300 1,532 9,800 2,500 5,000 15,000 2,500 32,000 5,000	0 0 0 0 0 0 0 0 0 0 0	113,229 16,440 9,300 1,532 9,800 2,500 5,000 15,000 2,500 32,000 5,000 2,517	5,474 9,300 765 3,262 832 164 1,665 4,998 832 10,663 1,665	9,945 6,016 764 5,247 609 0 2,170
Preston 4007 4017 4027 4037 4047 4057 4077 4167 4177 4192 5007 5027 5107 6202	Village F	Frogram (Surplus)/Deficit fare Schedule 8 Retirement UTILITY CHARGES (PRESTON VILLAGE) PROPERTY INSURANCE (PRESTON VILLAGE) WORKERS COMP INSURANCE (PRESTON VILLAGE) CONTRACTORS (PRESTON VILLAGE) EMERGENCY PHONE MONITORING (PRESTON VILLAGE) GENERAL EXPENSES (PRESTON VILLAGE) GROUNDS MAINTENANCE (PRESTON VILLAGE) SALARIES - PRESTON VILLAGE SUPERANNUATION - PRESTON VILLAGE PRESTON VILLAGE RETIREMENT UNITS MTC ADMINISTRATION SALARIES REALLOCATED (PRESTON VILLAGE) GENERAL ADMINISTRATION COSTS REALLOCATED REALLOCATED (PRESTON VILLAGE) GENERAL MAINTENANCE COSTS - PRESTON VILLAGE DEPRECIATION (PRESTON VILLAGE) SELLING / LEASING COSTS - PRESTON VILLAGE Total Operating Expenditure Preston Retirement	113,229 16,440 9,300 1,532 9,800 2,500 5,000 15,000 2,500 32,000 5,000 2,517 2,500 72,018	0 0 0 0 0 0 0 0 0 0 0 0	113,229 16,440 9,300 1,532 9,800 2,500 5,000 15,000 2,500 32,000 5,000 2,517 2,500 72,018	5,474 9,300 765 3,262 832 164 1,665 4,998 832 10,663 1,665	31,419 9,945 6,016 764 5,247 609 0 2,170 5,341 586 7,737 1,335 754 444 0 9,000
Preston 4007 4017 4027 4037 4047 4057 4077 4167 4177 4192 5007 5027 5107 6202 8462	Village F Various	Frogram (Surplus)/Deficit fare Schedule 8 Retirement UTILITY CHARGES (PRESTON VILLAGE) PROPERTY INSURANCE (PRESTON VILLAGE) WORKERS COMP INSURANCE (PRESTON VILLAGE) CONTRACTORS (PRESTON VILLAGE) EMERGENCY PHONE MONITORING (PRESTON VILLAGE) GENERAL EXPENSES (PRESTON VILLAGE) GROUNDS MAINTENANCE (PRESTON VILLAGE) SALARIES - PRESTON VILLAGE SUPERANNUATION - PRESTON VILLAGE PRESTON VILLAGE RETIREMENT UNITS MTC ADMINISTRATION SALARIES REALLOCATED (PRESTON VILLAGE) GENERAL ADMINISTRATION COSTS REALLOCATED REALLOCATED (PRESTON VILLAGE) GENERAL MAINTENANCE COSTS - PRESTON VILLAGE DEPRECIATION (PRESTON VILLAGE) SELLING / LEASING COSTS - PRESTON VILLAGE Total Operating Expenditure Preston Retirement Village	113,229 16,440 9,300 1,532 9,800 2,500 5,000 15,000 2,500 32,000 5,000 2,517 2,500 72,018 10,000	0 0 0 0 0 0 0 0 0 0 0 0	113,229 16,440 9,300 1,532 9,800 2,500 5,000 15,000 2,500 32,000 5,000 2,517 2,517 2,500 72,018 10,000	5,474 9,300 765 3,262 832 164 1,665 4,998 832 10,663 1,665 836 832 24,003 3,333	31,419 9,945 6,016 764 5,247 609 0 2,170 5,341 586 7,737 1,335 754 444
Preston 4007 4017 4027 4037 4047 4057 4077 4167 4177 4192 5007 5027 5107 6202 8462 Educati Preston	Village F Various	Frogram (Surplus)/Deficit fare Schedule 8 Retirement UTILITY CHARGES (PRESTON VILLAGE) PROPERTY INSURANCE (PRESTON VILLAGE) WORKERS COMP INSURANCE (PRESTON VILLAGE) CONTRACTORS (PRESTON VILLAGE) EMERGENCY PHONE MONITORING (PRESTON VILLAGE) GENERAL EXPENSES (PRESTON VILLAGE) GROUNDS MAINTENANCE (PRESTON VILLAGE) SALARIES - PRESTON VILLAGE SUPERANNUATION - PRESTON VILLAGE PRESTON VILLAGE RETIREMENT UNITS MTC ADMINISTRATION SALARIES REALLOCATED (PRESTON VILLAGE) GENERAL ADMINISTRATION COSTS REALLOCATED REALLOCATED (PRESTON VILLAGE) GENERAL MAINTENANCE COSTS - PRESTON VILLAGE DEPRECIATION (PRESTON VILLAGE) SELLING / LEASING COSTS - PRESTON VILLAGE Total Operating Expenditure Preston Retirement Village fare Schedule 8 Retirement	113,229 16,440 9,300 1,532 9,800 2,500 5,000 15,000 2,500 32,000 5,000 2,517 2,500 72,018 10,000 186,607	0 0 0 0 0 0 0 0 0 0 0 0	113,229 16,440 9,300 1,532 9,800 2,500 5,000 15,000 2,500 32,000 5,000 2,517 2,517 2,500 72,018 10,000 186,607	5,474 9,300 765 3,262 832 164 1,665 4,998 832 10,663 1,665 836 832 24,003 3,333 68,624	31,419 9,945 6,016 764 5,247 609 0 2,170 5,341 586 7,737 1,335 754 444 0 9,000 49,948
Preston 4007 4017 4027 4037 4047 4057 4077 4167 4177 4192 5007 5027 5107 6202 8462 Educati Preston 1353	Village F Various	Frogram (Surplus)/Deficit fare Schedule 8 Retirement UTILITY CHARGES (PRESTON VILLAGE) PROPERTY INSURANCE (PRESTON VILLAGE) WORKERS COMP INSURANCE (PRESTON VILLAGE) CONTRACTORS (PRESTON VILLAGE) EMERGENCY PHONE MONITORING (PRESTON VILLAGE) GENERAL EXPENSES (PRESTON VILLAGE) GROUNDS MAINTENANCE (PRESTON VILLAGE) SALARIES - PRESTON VILLAGE SUPERANNUATION - PRESTON VILLAGE PRESTON VILLAGE RETIREMENT UNITS MTC ADMINISTRATION SALARIES REALLOCATED (PRESTON VILLAGE) GENERAL ADMINISTRATION COSTS REALLOCATED (PRESTON VILLAGE) GENERAL MAINTENANCE COSTS - PRESTON VILLAGE DEPRECIATION (PRESTON VILLAGE) SELLING / LEASING COSTS - PRESTON VILLAGE Total Operating Expenditure Preston Retirement Village fare Schedule 8 Retirement REIMBURSEMENTS - PRESTON VILLAGE	113,229 16,440 9,300 1,532 9,800 2,500 5,000 15,000 2,500 32,000 5,000 2,517 2,500 72,018 10,000 186,607	0 0 0 0 0 0 0 0 0 0 0 0 0 0 0 0 0	113,229 16,440 9,300 1,532 9,800 2,500 5,000 15,000 2,500 32,000 5,000 2,517 2,500 72,018 10,000 186,607	5,474 9,300 765 3,262 832 164 1,665 4,998 832 10,663 1,665 836 832 24,003 3,333 68,624	31,419 9,945 6,016 764 5,247 609 0 2,170 5,341 586 7,737 1,335 754 444 0 9,000 49,948
Preston 4007 4017 4027 4037 4047 4057 4077 4167 4177 4192 5007 5027 5107 6202 8462 Educati Preston 1353 1523	Village F Various	Frogram (Surplus)/Deficit fare Schedule 8 Retirement UTILITY CHARGES (PRESTON VILLAGE) PROPERTY INSURANCE (PRESTON VILLAGE) WORKERS COMP INSURANCE (PRESTON VILLAGE) CONTRACTORS (PRESTON VILLAGE) EMERGENCY PHONE MONITORING (PRESTON VILLAGE) GENERAL EXPENSES (PRESTON VILLAGE) GROUNDS MAINTENANCE (PRESTON VILLAGE) SALARIES - PRESTON VILLAGE SUPERANNUATION - PRESTON VILLAGE PRESTON VILLAGE RETIREMENT UNITS MTC ADMINISTRATION SALARIES REALLOCATED (PRESTON VILLAGE) GENERAL ADMINISTRATION COSTS REALLOCATED REALLOCATED (PRESTON VILLAGE) GENERAL MAINTENANCE COSTS - PRESTON VILLAGE DEPRECIATION (PRESTON VILLAGE) SELLING / LEASING COSTS - PRESTON VILLAGE Total Operating Expenditure Preston Retirement Village fare Schedule 8 Retirement REIMBURSEMENTS - PRESTON VILLAGE FEES & CHARGES - LEASE PRESTON VILLAGE	113,229 16,440 9,300 1,532 9,800 2,500 5,000 15,000 2,500 32,000 5,000 2,517 2,500 72,018 10,000 186,607	0 0 0 0 0 0 0 0 0 0 0 0 0 0 0 0 0 0 0	113,229 16,440 9,300 1,532 9,800 2,500 5,000 15,000 2,500 32,000 5,000 2,517 2,500 72,018 10,000 186,607	5,474 9,300 765 3,262 832 164 1,665 4,998 832 10,663 1,665 836 832 24,003 3,333 68,624	31,419 9,945 6,016 764 5,247 609 0 2,170 5,341 586 7,737 1,335 754 444 0 9,000 49,948 (33,498) (21,982)
Preston 4007 4017 4027 4037 4047 4057 4077 4167 4177 4192 5007 5027 5107 6202 8462 Educati Preston 1353 1523 3133	Village F Various	Frogram (Surplus)/Deficit fare Schedule 8 Retirement UTILITY CHARGES (PRESTON VILLAGE) PROPERTY INSURANCE (PRESTON VILLAGE) WORKERS COMP INSURANCE (PRESTON VILLAGE) CONTRACTORS (PRESTON VILLAGE) EMERGENCY PHONE MONITORING (PRESTON VILLAGE) GENERAL EXPENSES (PRESTON VILLAGE) GROUNDS MAINTENANCE (PRESTON VILLAGE) SALARIES - PRESTON VILLAGE SUPERANNUATION - PRESTON VILLAGE PRESTON VILLAGE RETIREMENT UNITS MTC ADMINISTRATION SALARIES REALLOCATED (PRESTON VILLAGE) GENERAL ADMINISTRATION COSTS REALLOCATED REALLOCATED (PRESTON VILLAGE) GENERAL MAINTENANCE COSTS - PRESTON VILLAGE DEPRECIATION (PRESTON VILLAGE) SELLING / LEASING COSTS - PRESTON VILLAGE Total Operating Expenditure Preston Retirement Village fare Schedule 8 Retirement REIMBURSEMENTS - PRESTON VILLAGE FEES & CHARGES - LEASE PRESTON VILLAGE FEES & CHARGES - PRESTON VILLAGE FEES & CHARGES - PRESTON VILLAGE	113,229 16,440 9,300 1,532 9,800 2,500 5,000 15,000 2,500 32,000 5,000 72,018 10,000 186,607 (10,000) (56,518) (3,000)	0 0 0 0 0 0 0 0 0 0 0 0 0 0 0 0 0 0 0	113,229 16,440 9,300 1,532 9,800 2,500 5,000 15,000 2,500 32,000 5,000 7,018 10,000 186,607 (10,000) (56,518) (3,000)	5,474 9,300 765 3,262 832 164 1,665 4,998 832 10,663 1,665 836 832 24,003 3,333 68,624 (3,333) (18,834) (997)	9,945 6,016 764 5,247 609 0 2,170 5,341 586 7,737 1,335 754 444 0 9,000 49,948 (33,498) (21,982) (233)
Preston 4007 4017 4027 4037 4047 4057 4077 4167 4177 4192 5007 5027 5107 6202 8462 Educati Preston 1353 1523	Village F Various	Program (Surplus)/Deficit fare Schedule 8 Retirement UTILITY CHARGES (PRESTON VILLAGE) PROPERTY INSURANCE (PRESTON VILLAGE) WORKERS COMP INSURANCE (PRESTON VILLAGE) CONTRACTORS (PRESTON VILLAGE) EMERGENCY PHONE MONITORING (PRESTON VILLAGE) GENERAL EXPENSES (PRESTON VILLAGE) GROUNDS MAINTENANCE (PRESTON VILLAGE) SALARIES - PRESTON VILLAGE SUPERANNUATION - PRESTON VILLAGE PRESTON VILLAGE RETIREMENT UNITS MTC ADMINISTRATION SALARIES REALLOCATED (PRESTON VILLAGE) GENERAL ADMINISTRATION COSTS REALLOCATED REALLOCATED (PRESTON VILLAGE) GENERAL MAINTENANCE COSTS - PRESTON VILLAGE DEPRECIATION (PRESTON VILLAGE) SELLING / LEASING COSTS - PRESTON VILLAGE Total Operating Expenditure Preston Retirement Village fare Schedule 8 Retirement REIMBURSEMENTS - PRESTON VILLAGE FEES & CHARGES - LEASE PRESTON VILLAGE REIMBURSEMENTS - PRESTON VILLAGE	113,229 16,440 9,300 1,532 9,800 2,500 5,000 15,000 2,500 32,000 5,000 2,517 2,500 72,018 10,000 186,607	0 0 0 0 0 0 0 0 0 0 0 0 0 0 0 0 0 0 0	113,229 16,440 9,300 1,532 9,800 2,500 5,000 15,000 2,500 32,000 5,000 2,517 2,500 72,018 10,000 186,607	5,474 9,300 765 3,262 832 164 1,665 4,998 832 10,663 1,665 836 832 24,003 3,333 68,624	31,419 9,945 6,016 764 5,247 609 0 2,170 5,341 586 7,737 1,335 754 444 0 9,000 49,948 (33,498) (21,982)

COA	Job	Description	2022/2023 Orginal Budget \$	Budget Amendments	2022/2023 Current Budget \$	2022/2023 YTD Budget \$	2022/2023 Actual \$
	ion & Wel odge - Exp	fare Schedule 8					
1642	l LX	DEPRECIATION (TUIA)	168,737	0	168,737	56,237	C
3592		INTEREST ON LOANS - (TUIA)	3,625	0	3,625	1,868	1,174
3682		PROPERTY INSURANCE - (TUIA)	39	0	39	38	(
3702		MEDICAL MALPRACTICE INSURANCE - (TUIA)	6,500	0	6,500	6,500	5,550
3937		STATE GUARANTEE FEE - (TUIA)	1,667	0	1,667	553	
		Total Operating Expenditure TUIA Lodge	180,568	0	180,568	65,196	6,724
		fare Schedule 8					
1693	odge - Inc	OME CARE INCOME - ACFI SUBSIDIES	(10,075)	0	(10,075)	(3,357)	(10,075)
1716		FEES & CHARGES - PROPERTY LEASES	(31,092)	0	(31,092)	(10,360)	(12,955)
17 10		Total Operating Income TUIA Lodge	(41,167)	0	(41,167)	(13,717)	(23,030
Educat	ion & Wel	fare Schedule 8	(11,101)	<u> </u>	(,/)	(10)1117	(20,000)
		d Children - Expenditure					
1362		COMMUNITY CENTRE / INFANT HEALTH CLINIC	7,650	0	7,650	3,177	2,541
4052		LIONS CLUB BUILDING ALLNUT ST	2,557	0	2,557	1,064	704
4337		ADMIN SALARIES REALLOCATED	1,075	0	1,075	356	333
4347		GENERAL ADMIN COSTS REALLOCATED	348	0	348	113	133
5932		1ST DONNYBROOK SCOUT BLDG	616	0	616	616	512
6002		BALINGUP COMMUNITY CENTRE Total Operating Expenditure Care Families and	312	0	312	101	333
		Children	12,559	0	12,559	5,427	4,556
		fare Schedule 8					
	amilies an	d Children - Income	(0.004)		(0.004)	(004)	(4.00)
1643 4003		FEES & CHARGES - PROPERTY LEASES REIMBURSEMENTS	(2,001) (1,250)	0	(2,001) (1,250)	(664) (416)	(163) (14)
4003		Total Operating Income Care Families and Children	(3,251)	0	(3,251)	(1,080)	(177)
			(3,231)	· ·	(3,231)	(1,000)	(177)
		fare Schedule 8					
	lilly & 10	outh Development - Expenditure		_ [
0486		ADMIN SALARIES REALLOC TO COMM/YOUTH DEV.	38,224	0	38,224	12,739	11,843
0536		ADMIN GENERAL COSTS REALLOC TO	29,958	0	29,958	9,983	11,463
		COMM/YOUTH DEV.				•	
4652	Y001	COMM. DEV. INITIATIVES	2,600	0	2,600	864	C
4762		SEED FUNDING YOUTH RELATED PROGRAMMES	3,692	0	3,692	1,228	(
4822		SALARIES COMMUNITY DEVELOPMENT OFFICER	185,382	0	185,382	61,786	19,001
4832		SUPERNNUATION COMMUNITY DEVELOPMENT	23,271	0	23,271	7,754	2,454
		OFFICER				·	
4842		INSURANCE COMMUNITY DEVELOPMENT	10,094	0	10,094	5,808	4,587
5202		OFFICE EXPENSES COMMUNITY DEVELOPMENT	1,778	0	1,778	588	314
5522		SENIOR WEEK FUNCTION	780	0	780	257	C
7752		AUSTRALIA DAY EVENT	5,200	0	5,200	1,732	C
		Total Operating Expenditure Community & Youth Development	300,979	0	300,979	102,739	49,661
		fare Schedule 8					
	unity & Yo	outh Development - Income	(200)		(200)	(64)	
3403 5963	-	CONTRIBUTIONS REIMBURSEMENTS - EMPLOYEES	(200) (200)	0	(200) (200)	(64) (64)	C
J303		Total Operating Income Community & Youth				, ,	
		Total operating income community a Touth	(400)	0	(400)	(128)	0

COA	Job	Description	2022/2023 Orginal Budget \$	Budget Amendments	2022/2023 Current Budget \$	2022/2023 YTD Budget \$	2022/2023 Actual \$
		are Schedule 8 xpenditure					
1017	venare - L	BUILDING INSURANCE (LANG VILLS U7-9)	1,520	0	1,520	1,520	1,062
1077		SHERP RELOCATION COSTS	0	0	0	0	23,100
1057		GENERAL EXPENSES (LANG VILLS U7-9)	2,080		2,080		351
1067 1737		WORKERS COMP INSURANCE - WELL AGED MOWING & GROUND MTCE (MINN COTTS U1-4)	1,705 3,500	0	1,705 3,500	852 1,164	850 371
1747		UTILITY CHARGES - (MINN COTTS U1-4)	4,989	0	4,989	1,656	509
1757	Various	CONTRACTORS - (MINN COTTS U1-4)	9,950		9,950		557
1767		BUILDING INSURANCE - (MINN COTTS U1-4)	901	0	901	900	570
1787		GENERAL EXPENSES - (MINN COTTS U1-4)	2,080	0	2,080	692	460
1797		MOWING & GROUND MTCE - (MINN COTTS U5-8)	3,500		3,500		371
2872 3322		*NOT IN USE* - LAND DISPOSAL COSTS CONSULTANCY - AGED CARE SERVICES	0		0	0	0
6212		DEPRECIATION (MINN COTTS 1-4)	13,031	0	13,031	4,341	0
6222		DEPRECIATION (MINN COTTS 5-8)	9,940	0	9,940	,	0
6232		DEPRECIATION (MINN COTTS 9-12)	12,029		12,029	4,009	0
6242		DEPRECIATION (LANG VILLS 1-6)	24,788		24,788	8,259	0
6252 6812		DEPRECIATION (LANG VILLS 7-9) BRIDGE ST PROJECT	18,126 0		18,126 0	6,038 0	0 258
7107		SALARIES - DIRECT ALLOCATION	14,471	0	14,471	4,821	8,781
7117		SUPER - DIRECT ALLOCATION	1,346		1,346	448	916
8007		UTILITY CHARGES - (MINN COTTS U5-8)	2,842	0	2,842	944	571
8017	Various	CONTRACTORS - (MINN COTTS U5-8)	9,450		9,450		0
8027 8047		BUILDING INSURANCE - (MINN COTTS U5-8) GENERAL EXPENSES - (MINN COTTS U5-8)	863 2,080	0	863 2,080	862 692	583 905
8057		MOWING & GROUND MTC - (MINN COTTS U9-12)	3,500		3,500		371
8067		UTILITY CHARGES - (MINN COTTS U9-12)	3,524	0	3,524	1,168	758
8077	Various	CONTRACTORS - (MINN COTTS U9-12)	9,450	0	9,450	3,149	0
8087		BUILDING INSURANCE - (MINN COTTS U9-12)	987	0	987	986	755
9007		GENERAL EXPENSES - (MINN COTTS U9-12)	2,080	0	2,080 3,500	692	781
9017 9027		MOWING & GROUND MTC (LANG VILL U1-6) UTILITY CHARGES (LANG VILL U1-6)	3,500 6,522	0	6,522	1,164 2,165	1,157 1,457
9037	Various	CONTRACTORS (LANG VILL U1-6)	17,170		17,170		3,908
9047		BUILDING INSURANCE (LANG VILLS U1-6)	2,114	0	2,114	2,112	1,452
9067		GENERAL EXPENSES (LANG VILLS U1-6)	2,000		2,000		975
9077		MOWING & GROUND MTCE (LANG VILLS U7-9)	3,500	0	3,500	1,164	413
9082		GEN ADMIN ALLOC - AGED HOUSING (NOT TUIA OR HACC)	5,178		5,178	-	1,981
9087	Variana	UTILITY CHARGES (LANG VILLS U7-9)	2,880		2,880		530
9097 9272	various	CONTRACTORS (LANG VILLS U7-9) ADMIN SAL REALLOCATED - OTHER WELFARE	10,330 12,961	0	10,330 12,961	3,441 4,317	2,241 4,016
SETE		Total Operating Expenditure Other Welfare	224,888		224,888		61,010
		are Schedule 8					
Other V	Velfare - Ir	REIMBURSE BRIDGE ST	0	0	0	ol	(221)
1173		FEES & CHARGES - LEASE MIININUP COTTAGES U 5-8	(15,500)	0	(15,500)	(5,165)	(5,911)
1223		SOCIALHOUSING ECONOMIC RECOVERY PACKAGE (SHERP) GRANTS PROGRAM WORKSTREAM 2 - REFURBISHMENTS	(1,433,413)	0	(1,433,413)	0	0
1743		FEES & CHARGES - LEASE MINNINUP COTTAGES U 1-4	(35,319)	0	(35,319)	(11,771)	(9,195)
1753		FEES & CHARGES - LEASE LANGLEY VILLAS U 1-6	(55,617)	0	(55,617)	(18,534)	(16,672)
1773		FEES & CHARGES - LEASE MINNINUP COTTAGES U 9-12	(27,000)	0	(27,000)	(8,998)	(8,867)
2603		FEES & CHARGES - LEASE LANGLEY VILLAS U 7-9	(29,174)	0	(29,174)	, ,	(9,776)
		Total Operating Income Other Welfare	(1,596,024)	0	(1,596,024)	(54,191)	(50,643)
	ion & Welf	are Schedule 8					
0982		DEPRECIATION (EDUC)	11,857	0	11,857	3,949	C
		Total Operating Expenditure Pre-School	11,857	0	11,857	3,949	0

		,					
COA	Job	Description	2022/2023 Orginal	Budget	2022/2023 Current	2022/2023	2022/2023
OOA	000	Description	Budget	Amendments	Budget	YTD Budget	Actual
Educat	ion 9 Wol	fare Schedule 8	\$	\$	\$	\$	\$
		- Expenditure					
1002	B017	TELECENTRE MAINTENANCE	2,715	0	2,715	1,326	1,201
1012		SCHOLARSHIPS Cthoraction Francisco Cthoraction	312	0	312	101	0
		Total Operating Expenditure Other Education	3,027	0	3,027	1,427	1,201
		Summary of Operations - Education & Welfare Program					
		Preston Village Retirement Sub Total Operating Expenditure	186,607	0	186,607	68,624	49,948
		Sub Total Operating Income	(74,518)	0	(74,518)	(24,829)	(96,245)
		- -	112,089	0	112,089	43,795	(46,297)
		TUIA Lodge Sub Total Operating Expenditure	180,568	0	180,568	65,196	6,724
		Sub Total Operating Expenditure Sub Total Operating Income	(41,167)	0	(41,167)	(13,717)	(23,030)
			139,401	0	139,401	51,479	(16,306)
		Care Families and Childfren					
		Sub Total Operating Expenditure	12,559		12,559	5,427	4,556
		Sub Total Operating Income	(3,251)	0	(3,251)	(1,080)	(177)
		Community & Youth Development	9,308	0	9,308	4,347	4,379
		Sub Total Operating Expenditure	300,979	0	300,979	102,739	49,661
		Sub Total Operating Income	(400)	0	(400)	(128)	C
		=	300,579	0	300,579	102,611	49,661
		Other Welfare	004.000		004.000	70.400	04.040
		Sub Total Operating Expenditure Sub Total Operating Income	224,888 (1,596,024)	0	224,888 (1,596,024)	79,409 (54,191)	61,010 (50,643)
			(1,371,136)	0	(1,371,136)	25,218	10,368
		Pre-School					
		Sub Total Operating Expenditure	11,857	0	11,857	3,949	0
		Sub Total Operating Income	11,857	0	11,857	3,949	0
		Other Education	11,001	<u>v</u>	11,007	0,040	
		Sub Total Operating Expenditure	3,027	0	3,027	1,427	1,201
		Sub Total Operating Income	2.027	0	2.027	4 427	4 204
		=	3,027	<u> </u>	3,027	1,427	1,201
		Total Operating Expenditure	920,484	0	920,484	326,771	173,100
		Total Operating Income	(1,715,358)	0	(1,715,358)	(93,945)	(170,094)
		Program (Surplus)/Deficit	(794,874)	0	(794,874)	232,826	3,006
		nities - Schedule 10					
	1	ehold Refuse - Expenditure DOMESTIC REFUSE COLLECT	404440	٥	404440	C4 202	44.440
1762 1772	W001 Various		184,118 510,481	0	184,118 510,481	61,362 170,688	44,412
1782	various	RUBBISH SITES MTC DOMESTIC RECYCLING PICKUP	104,372	0	104,372	34,786	112,308 24,620
1802	W025	ORGANIC REFUSE REMOVALS	132,965	0	132,965	44,314	32,961
1812		DEPRECIATION (REFUSE)	53,847	0	53,847	17,945	02,00
2202		DWER Licence Renewal Application	15,000	0	15,000	4,998	С
2242 2252		INSURANCE WASTE MANAGEMNT VEHICLE EXPENSES	2,297 3,250	0	2,297 3,250	1,610 1,081	1,046 1,095
2262		WASTE EDUCATION	5,000	0	5,000	1,665	1,095
2552	M017	REFUSE COLL - PUBLIC BINS	152,633	0	152,633	50,861	46,665
2562		GENERAL ADMIN ALLOCATED - HOUSEHOLD	9,738	0	9,738	3,245	3,726
3602		REFUSE REGIONAL WASTE MANAGEMENT	4.602	0	4,602	1,532	0
4202		WASTE STRATEGIC PLANNING	40,000	0	40,000	13,332	0
7362		AMORTISATION (INTANGIBLE ASSETS)	28,553	0	28,553	9,515	0
9322 9927		ADMIN SAL ALLOCATED - SANITATION FRINGE BENEFITS TAX - WASTE	28,992 2,266	0	28,992 2,266	9,662 566	8,983 1,089
3321		Total Expenditure Sanitation Household Refuse	1,278,114		1,278,114	427,162	276,905
		. Star Exportantile Gaintation Household Refuse	1,210,114	3	1,210,114	721,102	210,303
		nities - Schedule 10 ehold Refuse - Income					
0403	.on-House	FEES & CHARGES - REFUSE SITE BALINGUP	(2,500)	0	(2,500)	(832)	(1,222)
1803		FEES & CHARGES - KERBSIDE BIN SERVICES	(761,931)	0	(761,931)	(761,931)	(771,209)
2003		FEES & CHARGES - REFUSE SITE DONNYBROOK	(35,000)	0	(35,000)	(11,664)	(9,540)
6223		REIMBURSEMENTS	(600)	0	(600)	(11,004)	(0,040)
	1	Total Income Sanitation Household Refuse	(800,031)	0	(800,031)	(774,624)	(781,971)

COA	Job	Description	2022/2023 Orginal	Budget	2022/2023 Current	2022/2023	2022/2023
COA -	305	Description	Budget \$	Amendments \$	Budget \$	YTD Budget	Actual \$
		nities - Schedule 10					
		- expenditure LITTER CONTROL	4.460	٥١	4.460	4 204	600
1902	R042	Total Expenditure Other Sanitation	4,160 4,160	0	4,160 4,160	1,384 1,384	600 600
		Total Experiance Office Garmation	4,100	<u> </u>	4,100	1,004	- 000
	unity Amei Sanitation				ļ.		
1933		FEES & CHARGES - FINES	(200)	0	(200)	(64)	0
		Total Income Other Sanitation	(200)	0	(200)	(64)	0
		nities - Schedule 10					
	Stormwate R010	r Drainage - expenditure NONEYCUP CREEK	0.040	0	0.040	0.077	
2002 2012		BALINGUP DRAIN	6,240 1,560	0	6,240 1,560	2,077 517	0
5047		BLACKWOOD RIVER MTCE	2,080	0	2,080	692	127
5057	R142	PRESTON RIVER MTCE	2,080	0	2,080	692	0
		Total Expenditure Urban Stormwater Drainage	11,960	0	11,960	3,978	127
		nities - Schedule 10 vironment - expenditure					
2072		LANDCARE DEV./ENV. PLNG.	6,240	0	6,240	2,077	0
3612		ABANDONED VEHICLES	520	0	520	172	0
4207		ADMIN SALARIES REALLOCATED	3,656	0	3,656	1,216	1,133
4217		GENERAL ADMIN COSTS REALLOCATED OFFICE EXPNSES - NATURAL RESOURCE	1,484	0	1,484	492	568
5332		MANAGEMENT	1,713	0	1,713	938	420
5612		WAGES (NATURAL RESOURCE MGMT.)	25,126	0	25,126	8,374	7,399
5622		SUPERANNUATION - NATURAL RESOURCE	3,452	0	3,452	1,148	1,016
7502	R091	MANAGEMENT NORTH BALINGUP RESERVES	1,532	0	1,532	508	
7302	11031	Total Expenditure Protection of Environment	43,724	0	43,724	14,925	10,535
_		•		_			
		nities - Schedule 10 vironment - income					
1141		FEES & CHARGES - SUNDRY	(816)	0	(816)	(269)	0
		Total Income Protection of Environment	(816)	0	(816)	(269)	0
0		sition Calcalula 40					
		nities - Schedule 10 Regional Development - Expenditure					
0626		ADMIN EMP COSTS REALLOC TO TOWN PLANNING	47,635	0	47,635	15,873	14,759
0656		ADMIN GENERAL COSTS REALLOC TO TOWN PLANNING	26,631	0	26,631	8,875	10,190
2022		LEGAL EXPENSES	12,000	0	12,000	3,997	9,093
2052		TP CONFERENCE EXPENSES	2,045	0	2,045	680	643
2122 2142		TOWN PLANNING SALARIES OFFICE EXPENSES (TP)	210,838 2,153	0	210,838 2,153	70,269 1,228	64,683 635
2162		MOTOR VEHICLE EXPENSES	12,167	0	12,167	4,053	3,523
2172		TOWN PLANNING GENERAL	5,000	0	5,000	1,665	0
2177		HERITAGE FRAMEWORK REVIEW	26,350	0	26,350	8,779	0
2272		TOWN PLANNING ADVERTISING COSTS	2,000	0	2,000	664	0
5242		TOWN PLANNING RECRUITMENT & RELIEF EXPENSES	1,040	0	1,040	344	0
6052		T/PLAN - FURN & EQUIP UNDER THRESHOLD	1,040	0	1,040	344	0
6172		EMPLOYEE INSURANCE - WORKERS COMPENSATION	10,797	0	10,797	5,398	4,894
7102		SUPERANNUATION (TP)	24,637	0	24,637	8,210	8,179
7522		FRINGE BENEFITS TAX - TOWN PLANNING	10,330	0	10,330	2,582	4,967
7562		LAND ADMINISTRATION - TOWN PLANNING	8,000	0	8,000	2,665	299
7642	<u> </u>	STRATEGIC PLANNING - TOWN PLANNING	25,000	0	25,000	8,331	0
		Total Expenditure Town Planning & Regional Development	427,664	0	427,664	143,957	121,864
		nities - Schedule 10					
	lanning &	Regional Development - Income	(05.000)		(05.000)	(44.004)	(40.740)
2223	-	FEES & CHARGES - APPLICATIONS	(35,000)	0	(35,000)	(11,664)	(19,746)
2243	<u> </u>	REIMBURSEMENTS Total Income Town Planning & Regional	(200)	0	(200)	(64)	0
		Development	(35,200)	0	(35,200)	(11,728)	(19,746)

2002 BLY CEMETERY MATCE	COA	Job	Description	2022/2023 Orginal Budget \$	Budget Amendments	2022/2023 Current Budget \$	2022/2023 YTD Budget \$	2022/2023 Actual \$
2007 DINC CEMETERY MITCE								
2002 SIA CEMETERY MNTCE		1	<u> </u>	51 084	0	51 084	17 131	12,444
Mor2 PUBLIC CONVENIENCES 28,969 0 28,939 88,881 73,7				- ,		•	· · · · · ·	5,328
TIDY TOWNS PROGRAMME						•	· · · · · · · · · · · · · · · · · · ·	73,709
1908 VILLAGE GREEN TOILETS					-	,		0
ADMINISTRATION SALARIES REALLOCATED 10,650 0 10,650 3,762 1,322 1,4 437 GENERAL ADMIN COSTS REALLOCATED 3,762 0 3,762 1,325 1,4 4382 R034 UPPER PRESTON CEMETERY 5,860 0 5,850 1,966 4322 SALARIES - OTHER COMM AMENTIES 11,766 0 11,766 1,365 1,966 4322 SUPERANULATION (COMM AMENTIES) 1,346 0 1,346 448 1 4482 COMPENSATION 1,346 0 1,346 448 1 4492 COMPENSATION 1,346 0 1,346 448 1 4492 COMPENSATION 1,346 0 1,346 1 4493 COMPENSATION 1,346 0 1,346 1 4494 COMPENSATION 1,346 0 1,346 1 4495 COMPENSATION 1,346 0 1,346 1 4496 COMPENSATION 1,346 0 387,186 1 4595 COMPENSATION 1,346 0 387,186 1 4596 COMPENSATION 1,346 0 0 0 0 0 0 44,000 1 0 0 0 0 0 0 0 0			1 /					C
SENERAL ADMINI COSTS REALLOCATED 3,762 0 3,762 1,269 1,460 328 1,468 328		B030				,		620
MOSJA UPPER PRESTON CEMETERY 5,850 0 5,850 1,986 3,925 3,232 3,245 3								1,440
SUPERANNUATION (COMM AMENTIES.) 1.346 0 1.346 448 1		R034					· · · · · · · · · · · · · · · · · · ·	10
EMPLOYEE INSURANCE - WORKERS 252								3,250
COMPENSATION	5882			1,346	0	1,346	448	173
Total Expenditure Other Community Amenities 387,186 0 387,186 130,655 100,3	6142			252	0	252	125	114
Other Community Amenities - Income				387,186	0	387,186	130,655	100,388
Other Community Amenities - Income	Comm	unity Ame	enities - Schedule 10					
Second FEES & CHARGES - CEMETERY LICENSES (816) 0 (816) (269) (4.6)								
FEES & CHARGES - CEMETERIES DONNYBROOK (32,000) 0 (32,000) (10,663) (6,44)	0943		FEES & CHARGES - CEMETERIES UPPER PRESTON	(4,000)	0	(4,000)	(1,332)	(
Summary of Operations - Community Amenities 1,278,114 0 1,278,114 427,162 276,3	2363		FEES & CHARGES - CEMETERY LICENSES	(816)	0	(816)	(269)	(4,615)
Summary of Operations - Community Amenities (41,816) (13,929) (16,08)	2373		FEES & CHARGES - CEMETERIES DONNYBROOK	(32,000)	0	(32,000)	(10,663)	(8,442)
Summary of Operations - Community Amenities Program	2383							(3,030)
Protection of Environment Sub Total Operating Expenditure 1,278,114 0 1,278,114 427,162 276,9 42,908 0 43,724 14,925 10,5 1			Total Income Other Community Amenities	(41,816)	0	(41,816)	(13,929)	(16,086)
Sub Total Operating Expenditure 4,160 0 4,160 1,384 6 6 2000 0 2000 (64)			Sanitation-Household Refuse Sub Total Operating Expenditure Sub Total Operating Income	(800,031)	0	(800,031)	(774,624)	276,905 (781,971) (505,066)
Sub Total Operating Income (200) 0 (200) (64)				4.160	0	4.160	1.384	600
Sub Total Operating Expenditure 11,960 0 11,960 3,978 1			Sub Total Operating Income	(/		(200)	(64)	0
Sub Total Operating Expenditure 11,960 0 11,960 3,978 1			Urban Stormwater Drainage	3,960	<u> </u>	3,960	1,320	600
11,960			Sub Total Operating Expenditure	11,960	0	11,960	3,978	127
Protection of Environment Sub Total Operating Expenditure 43,724 0 43,724 14,925 10,5			Sub Total Operating Income					(
Sub Total Operating Expenditure 43,724 0			Protection of Environment	11,960	0	11,960	3,978	127
Sub Total Operating Income (816) 0 (816) (269)				43,724	0	43,724	14,925	10,535
Town Planning & Regional Development Sub Total Operating Expenditure 427,664 0 427,664 143,957 121,8 Sub Total Operating Income (35,200) 0 (35,200) (11,728) (19,74 392,464 0 392,464 132,229 102,1 102,14 102,14 102,14 103			Sub Total Operating Income	(816)		(816)	(269)	C
Sub Total Operating Expenditure 427,664 0 427,664 143,957 121,8 Sub Total Operating Income (35,200) 0 (35,200) (11,728) (19,728) Other Community Amenities 392,464 0 392,464 132,229 102,1 Other Community Amenities Sub Total Operating Expenditure 387,186 0 387,186 130,655 100,3 Sub Total Operating Income (41,816) 0 (41,816) (13,929) (16,00 345,370 0 345,370 116,726 84,3 Total Operating Expenditure 2,152,807 0 2,152,807 722,061 510,4 Total Operating Income (878,063) 0 (878,063) (800,614) (817,80 Program (Surplus)/Deficit 1,274,744 0 1,274,744 (78,553) (307,30 Recreation & Culture - Schedule 11 Public Halls & Civic Centres - Expenditure 2412 8009 PUBLIC HALLS - DBK 35,229 0 35,229 18,267 9,7 2422 8010 PUBLIC HALLS - BLN 18,921 0 18,921 8,240 8,0 2432 8085 PUBLIC HALLS - KIRUP 3,075 0 3,075 1,668 1,8 2442 PUBLIC HALLS - NGGERUP 3,718 0 3,718 1,891 1,7 2452 DEPRECIATION (HALLS) 153,941 0 153,941 51,307 2462 PUBLIC HALLS - NEWLANDS 2,666 0 2,666 1,186 1,2 2472 8088 PUBLIC HALL - BROOKHAMPTON 2,725 0 2,725 1,336 1,2 2482 8090 PUBLIC HALL - NEWLANDS 2,666 0 2,666 1,186 1,2 2472 8088 PUBLIC HALL - NEWLANDS 2,666 0 2,666 1,186 1,2 2472 8088 PUBLIC HALL - NEWLANDS 2,666 0 2,666 1,186 1,2 2472 8088 PUBLIC HALL - NEWLANDS 2,666 0 2,674 1,286 6 3457 ADMIN SALARIES REALLOCATED 10,497 0 10,497 3,497 3,22 3456 GENERAL ADMIN COSTS REALLOCATED 3,973 0 3,973 1,321 1,55 350 350 350 3,973 1,321 1,55 350 350 350 3,973 1,321 1,55 350 350 350 350 3,973 1,321 1,55 350 350 350 350 350 3,973 1,321 1,55 350 350 350 350 350 350 350 350 350 350 350 350 350 350 350 350 350 350 350 350 350				42,908	0	42,908	14,656	10,535
Sub Total Operating Income (35,200) 0 (35,200) (11,728) (19,728)								
Other Community Amenities Sub Total Operating Expenditure Sub Total Operating Income Call Sub Total								121,864
Other Community Amenities Sub Total Operating Expenditure 387,186 0 387,186 130,655 100,3			Sub Total Operating Income					102,118
Sub Total Operating Income			Other Community Amenities				,	
Total Operating Expenditure 2,152,807 0 2,152,807 722,061 510,4 Total Operating Income (878,063) 0 (878,063) (800,614) (817,8063) Program (Surplus)/Deficit 1,274,744 0 1,274,744 (78,553) (307,3863) Public Halls & Civic Centres - Expenditure			Sub Total Operating Expenditure	387,186	0	387,186	130,655	100,388
Total Operating Expenditure Z,152,807 0 Z,152,807 722,061 510,4 Total Operating Income (878,063) 0 (878,063) (800,614) (817,8063) Program (Surplus)/Deficit 1,274,744 0 1,274,744 (78,553) (307,3862) Recreation & Culture - Schedule 11 Public Halls & Civic Centres - Expenditure			Sub Total Operating Income		-			(16,086)
Recreation & Culture - Schedule 11 Public Halls & Civic Centres - Expenditure				345,370	0	345,370	116,726	84,302
Program (Surplus) Deficit 1,274,744 0 1,274,744 (78,553) (307,38 1,274,744 0 1,274,744 (78,553) (307,38 1,274,744 1,274,744 (78,553) (307,38 1,274,744 1,274,744 (78,553) (307,38 1,274,744 1,274,744 (78,553) (307,38 1,274,744 1,274,744 (78,553) (307,38 1,274,744 1,274,744 (78,553) (307,38 1,274,744 1,274,744 (78,553) (307,38 1,274,744 1,274,744 (78,553) (307,38 1,274,744 1,274,744 (78,553) (307,38 1,274,744 1,274,744 (78,553) (307,38 1,274,744 1,274,744 (78,553) (307,38 1,274,744 1,274,744 (78,553) (307,38 1,274,744 1,274,744 (78,553) (307,38 1,274,744 1,274,744 (78,553) (307,38 1,274,744 1,274,744 (78,553) (307,38 1,274,744 1,274,744 (78,553) (307,38 1,274,744 1,274,744 (78,553) (307,38 1,274,744 1,274,744 1,274,744 (78,553) (307,38 1,274,744			Total Operating Expenditure	2,152,807	0	2,152,807	722,061	510,420
Recreation & Culture - Schedule 11 Public Halls & Civic Centres - Expenditure 2412 B009 PUBLIC HALLS - DBK 35,229 0 35,229 18,267 9,7 2422 B010 PUBLIC HALLS - BLN 18,921 0 18,921 8,240 8,0 2432 B085 PUBLIC HALLS - KIRUP 3,075 0 3,075 1,668 1,8 2442 PUBLIC HALLS - NOGGERUP 3,718 0 3,718 1,891 1,7 2452 DEPRECIATION (HALLS) 153,941 0 153,941 51,307 2462 PUBLIC HALLS - NEWLANDS 2,666 0 2,666 1,186 1,2 2472 B088 PUBLIC HALL - BROOKHAMPTON 2,725 0 2,725 1,336 1,2 2482 B090 PUBLIC HALL - YABBERUP 2,674 0 2,674 1,286 6 4357 ADMIN SALARIES REALLOCATED 10,497 0 10,497 3,497 3,2 4367 GENERAL ADMIN COSTS								(817,803)
Public Halls & Civic Centres - Expenditure 2412 B009 PUBLIC HALLS - DBK 35,229 0 35,229 18,267 9,7 2422 B010 PUBLIC HALLS - BLN 18,921 0 18,921 8,240 8,0 2432 B085 PUBLIC HALLS - KIRUP 3,075 0 3,075 1,668 1,8 2442 PUBLIC HALLS - NOGGERUP 3,718 0 3,718 1,891 1,7 2452 DEPRECIATION (HALLS) 153,941 0 153,941 51,307 2462 PUBLIC HALLS - NEWLANDS 2,666 0 2,666 1,186 1,2 2472 B088 PUBLIC HALL - BROOKHAMPTON 2,725 0 2,725 1,336 1,2 2482 B090 PUBLIC HALL - YABBERUP 2,674 0 2,674 1,286 6 4357 ADMIN SALARIES REALLOCATED 10,497 0 10,497 3,497 3,2 4367 GENERAL ADMIN COSTS REALLOCATED 3,973 0 3,973	Recrea	ation & Cu		1,274,744	0	1,274,744	(78,553)	(307,383)
2422 B010 PUBLIC HALLS - BLN 18,921 0 18,921 8,240 8,0 2432 B085 PUBLIC HALLS - KIRUP 3,075 0 3,075 1,668 1,8 2442 PUBLIC HALLS - NOGGERUP 3,718 0 3,718 1,891 1,7 2452 DEPRECIATION (HALLS) 153,941 0 153,941 51,307 2462 PUBLIC HALLS - NEWLANDS 2,666 0 2,666 1,186 1,2 2472 B088 PUBLIC HALL - BROOKHAMPTON 2,725 0 2,725 1,336 1,2 2482 B090 PUBLIC HALL - YABBERUP 2,674 0 2,674 1,286 6 4357 ADMIN SALARIES REALLOCATED 10,497 0 10,497 3,497 3,2 4367 GENERAL ADMIN COSTS REALLOCATED 3,973 0 3,973 1,321 1,5	Public	Halls & C	ivic Centres - Expenditure					
2432 B085 PUBLIC HALLS - KIRUP 3,075 0 3,075 1,668 1,8 2442 PUBLIC HALLS - NOGGERUP 3,718 0 3,718 1,891 1,7 2452 DEPRECIATION (HALLS) 153,941 0 153,941 51,307 2462 PUBLIC HALLS - NEWLANDS 2,666 0 2,666 1,186 1,2 2472 B088 PUBLIC HALL - BROOKHAMPTON 2,725 0 2,725 1,336 1,2 2482 B090 PUBLIC HALL - YABBERUP 2,674 0 2,674 1,286 6 4357 ADMIN SALARIES REALLOCATED 10,497 0 10,497 3,497 3,2 4367 GENERAL ADMIN COSTS REALLOCATED 3,973 0 3,973 1,321 1,5							,	9,718
2442 PUBLIC HALLS - NOGGERUP 3,718 0 3,718 1,891 1,7 2452 DEPRECIATION (HALLS) 153,941 0 153,941 51,307 2462 PUBLIC HALLS - NEWLANDS 2,666 0 2,666 1,186 1,2 2472 B088 PUBLIC HALL - BROOKHAMPTON 2,725 0 2,725 1,336 1,2 2482 B090 PUBLIC HALL - YABBERUP 2,674 0 2,674 1,286 6 4357 ADMIN SALARIES REALLOCATED 10,497 0 10,497 3,497 3,2 4367 GENERAL ADMIN COSTS REALLOCATED 3,973 0 3,973 1,321 1,5								8,095 1,896
2462 PUBLIC HALLS - NEWLANDS 2,666 0 2,666 1,186 1,2 2472 B088 PUBLIC HALL - BROOKHAMPTON 2,725 0 2,725 1,336 1,2 2482 B090 PUBLIC HALL - YABBERUP 2,674 0 2,674 1,286 6 4357 ADMIN SALARIES REALLOCATED 10,497 0 10,497 3,497 3,2 4367 GENERAL ADMIN COSTS REALLOCATED 3,973 0 3,973 1,321 1,5	2442		PUBLIC HALLS - NOGGERUP		0			1,765
2472 B088 PUBLIC HALL- BROOKHAMPTON 2,725 0 2,725 1,336 1,2 2482 B090 PUBLIC HALL - YABBERUP 2,674 0 2,674 1,286 6 4357 ADMIN SALARIES REALLOCATED 10,497 0 10,497 3,497 3,2 4367 GENERAL ADMIN COSTS REALLOCATED 3,973 0 3,973 1,321 1,5								0
2482 B090 PUBLIC HALL - YABBERUP 2,674 0 2,674 1,286 6 4357 ADMIN SALARIES REALLOCATED 10,497 0 10,497 3,497 3,2 4367 GENERAL ADMIN COSTS REALLOCATED 3,973 0 3,973 1,321 1,5		BUSS						1,262 1,264
4357 ADMIN SALARIES REALLOCATED 10,497 0 10,497 3,497 3,2 4367 GENERAL ADMIN COSTS REALLOCATED 3,973 0 3,973 1,321 1,5								655
						,		3,252
Total Expenditure Public Halls & Civic Centres 237,420 0 237,420 89,999 29,4	4367							1,520
			Total Expenditure Public Halls & Civic Centres	237,420	0	237,420	89,999	29,428

COA	Job	Description	2022/2023 Orginal Budget \$	Budget Amendments	2022/2023 Current Budget \$	2022/2023 YTD Budget \$	2022/2023 Actual \$
		Iture - Schedule 11 ivic Centres - Income					
2433	lians & C	FEES & CHARGES - DONNYBROOK HALL HIRE	(7,650)	0	(7,650)	(2,549)	(1,020)
2443		FEES & CHARGES - BALINGUP HALL HIRE	(1,224)	0	(1,224)	(405)	(1,250)
7053		FEES & CHARGES - PROPERTY LEASES	(1,836)	0	(1,836)	(609)	(622)
		Total Income Public Halls & Civic Centres	(10,710)	0	(10,710)	(3,563)	(2,891)
Recrea	tion & Cu	Iture - Schedule 11					
	tion Cent	re - Expenditure				21.122	
2657 2707		SOFTWARE LICENSING - DBK REC CENTRE OTHER STAFF COSTS - DBK REC CENTRE	25,690 3,788		25,690 3,788	21,138 1,260	19,268 4,640
2717		STAFF UNIFORM - DBK REC CENTRE	2,288	0	2,288	760	230
2722	B029	REC CENTRE MTCE	6,081	0	6,081	2,021	2,596
2727		INSURANCE - DBK REC CENTRE	21,280	0	21,280	21,278	10,455
2732		SUPERANNUATION - DBK REC CENTRE	34,861	0	34,861	11,616	9,813
2737 2742		EMPLOYEE INSURANCE - DBK REC CENTRE SALARIES - DBK REC CENTRE	15,122 353,625	0	15,122 353,625	7,561 117,860	6,854 107,414
2747		COMMUNICATION - DBK REC CENTRE	3,328	0	3,328	1,108	769
2752		RECRUITMENT EXPENSES - DBK REC CENTRE	4,500	0	4,500	1,497	614
2755		OPEN DAY RECREATION CENTRE	1,560		1,560	517	C
2757		CLEANERS WAGES - DBK REC CENTRE	17,157	0	17,157	5,717	3,693
2767		CLEANERS SUPERANNUATION - DBK REC CENTRE	3,586		3,586	1,193	1,802
2777 2787		CLEANING MATERIALS - DBK REC CENTRE GEN. BUILD MTC - DBK REC CENTRE	3,120 7,280		3,120 7,280	1,037 2,425	677 848
2797		PRINTING / STATIONERY - DBK REC CENTRE	2,600		2,600	864	698
2802		CONFERENCE & TRAINING - DBK REC CENTRE	5,113		5,113	1,701	3,349
2807		ADVERTISING / PROMOTION COSTS - DBK REC CENTRE	7,280	0	7,280	2,425	0
2817		EQUIPMENT UNDER THRESHOLD - DBK REC	13,824	0	13,824	4,605	4,736
2827		SUNDRY EXPENSES - DBK REC CENTRE	7,280	0	7,280	2,425	5,097
2837		WATER (POOL) - DBK REC CENTRE	9,318		9,318	3,105	1,475
2847		CHEMICALS (POOL) - DBK REC CENTRE	15,600	0	15,600	5,198	2,186
2857		PERSONAL PROTECTIVE EQUIP (POOL) - DBK REC CENTRE	1,872	0	1,872	621	C
2867		ELECTRICITY - DBK REC CENTRE	65,890	0	65,890	21,959	24,126
2877		POOL PLANT MTCE - DBK REC CENTRE	15,120		15,120	5,038	C
2887 2897		POOL & SURROUND MTCE - DBK REC CENTRE POOL PROGRAME COSTS - DBK REC CENTRE	10,400 3,120	0	10,400 3,120	3,465 1.037	769 383
2907		SUBSCRIPTIONS & MEMBERSHIP - DBK REC	832		832	276	303
2917		CENTRE POOL SUNDRY EXPENSES - DBK REC CENTRE	1,872	0	1,872	621	110
2927		STOCK PURCHASES (FOOD) - DBK REC CENTRE	10,400		10,400	3,465	3,799
2937		STOCK PURCHASES (NON-FOOD) - DBK REC CENTRE	5,200	0	5,200	1,732	903
2947		KIOSK MAINTENANCE - DBK REC CENTRE	520	0	520	172	40
2957		HIRE EQUIPMENT (SQUASH) - DBK REC CENTRE	104	0	104	32	(
2967		SQUASH COURT MTCE - DBK REC CENTRE	2,080	0	2,080	692	C
2977		PROGRAM COSTS (FUNCTION) - DBK REC CENTRE	520	0	520	172	38
2987		FUNCTION AREA MTCE - DBK REC CENTRE	520	0	520	172	30
2997		GYM BUILDING MTCE - DBK REC CENTRE	520	0	520	172	270
3007 3017		GYM EQUIPMENT MTCE - DBK REC CENTRE GYM TRAINING PROGRAMS - DBK REC CENTRE	2,600 1,040		2,600 1,040	864 344	 588
3027		GYM PROGRAM COSTS - DBK REC CENTRE	17,680		17,680	5,890	6,840
3037		STADIUM GEN MTCE - DBK REC CENTRE	6,120		6,120	2,037	396
3047		UMPIRE FEES - DBK REC CENTRE	1,600	0	1,600	532	С
3057		STADIUM PROGRAM COSTS - DBK REC CENTRE CRECHE / KINDY GYM EQUIPMENT - DBK REC	2,080	0	2,080	692	75
3067		CENTRE	624	0	624	205	(
3077		ADMIN SALARIES REALLOCATED	90,978		90,978	30,321	28,188
3127 3137		GENERAL ADMIN COSTS REALLOCATED DEPRECIATION - REC CENTRE	44,685 261,860		44,685 261,860	14,892 87,275	17,098
3442		RECREATION CENTRE STOCK WRITTEN OFF	104		104	32	(
9882		MAJOR PROJECT MANAGEMENT REALLOCATED	2,056		2,056	684	724
		Total Expenditure Recreation Centre	1,114,677	0	1,114,677	400,705	271,590
							,

COA	Job	Description	2022/2023 Orginal Budget	Budget Amendments	2022/2023 Current Budget	2022/2023 YTD Budget	2022/2023 Actual
Recrea	tion & Cul		\$	\$	\$	\$	\$
		re - Income					
1121		FEES & CHARGES - SHOP / KIOSK (GT FREE)	(2,040)	0	(2,040)	(677)	(744
1151		FEES & CHARGES - SQUASH CENTRE	(204)	0	(204)	(65)	(283
1201		FEES & CHARGES - GYMNASIUM / MEMBERSHIPS	(73,500)	0	(73,500)	(24,495)	(19,330
1211		FEES & CHARGES - FUNCTION LOUNGE	(4,080)	0	(4,080)	(1,357)	(327
1221		FEES & CHARGES - STADIUM	(23,839)	0	(23,839)	(7,943)	(3,172
1231 2553		FEES & CHARGES - SUNDRY FEES & CHARGES - SHOP / KIOSK (TAXABLE)	(51 <u>)</u> (18,360)	0	(51 <u>)</u> (18,360)	(16) (6,118)	(5) (3,801)
2563		FEES & CHARGES - SHOP / RIOSK (TAXABLE)	(115,000)	0	(115,000)	(38,328)	(46,554
2643		FEES & CHARGES - CRECHE	(1.020)	0	(1,020)	(337)	(664
2823		REIMB DBK REC CENTRE	(1,500)	0	(1,500)	(497)	(00.
	•	Total Income Recreation Centre	(239,594)	0	(239,594)	(79,833)	(74,881
Recrea	tion & Cul	Iture - Schedule 11					
Other F		a & Sport - Expenditure					
2607		STATION SQUARE	85,427	0	85,427	28,457	9,498
2642		PARKS & RESERVES GENERAL	810,429	0	810,429	275,975	216,144
2652	B015	BLN REC CENTRE	2,731	0	2,731	2,730	2,542
2662	Various	EGAN PARK	83,938	0	83,938	31,128	22,252
2672	Various	MITCHELL PARK	89,712	0	89,712	33,208	18,613
2677	R155	VIN FARLEY PARK	4,361	0	4,361	1,452	(
2692	R007	MITCHELL PARK - TENNIS CLUB	1,360	0	1,360	1,330	1,109
2702		DEPRECIATION (ORS)	552,136	0	552,136	184,024	(
2712	Various	BLN PARKS & RESERVES	273,594	0	273,594	93,897	70,088
2782		INDIGENOUS MURAL PROJECT	10,000	0	10,000	3,333	(
2812		INTEREST ON LOAN (REC)	77,564	0	77,564	625	393
4247		ADMINISTRATION SALARIES REALLOCATED	55,161	0	55,161	18,382	17,091
4257		GENERAL ADMIN COSTS REALLOCATED	13,267	0	13,267	4,421	5,077
5652	R051	WALK TRAILS	2,570	0	2,570	852	(
5792		BANK CHARGES LOANS - OTHER RECREATION AND SPORT	10,794	0	10,794	3,597	(
7712	Various		46,548	0	46,548	16,455	13,478
7722	R019	NOGGERUP PARK	6,493	0	6,493	2,153	3,489
9892		MAJOR PROJECT MANAGEMENT REALLOCATED	7,389	0	7,389	2,461	2,602
5004		P/L SALE OF ASSET (OTHER REC & SPORT)	0	0	0	0	(
D	4: 0 OI	Total Expenditure Other Recreation & Sport	2,133,473	0	2,133,473	704,480	382,373
		n & Sport - Income					
0665		GRANT - HERITAGE PROGRAM	(9,506)	0	(9,506)	(3,165)	(10,457
1513		MISCELLANEOUS INCOME	(5,000)	0	(5,000)	(1,665)	(5,000)
2323		DONATIONS - FUNPARK	(900)	0	(900)	(297)	(329)
2653		REIMBURSEMENTS - DEBTOR LOAN INTEREST	(4,981)	0	(4,981)	(1,657)	(1,509
2723		REIMBURSEMENTS - SELF SUPPORTING LOAN INTEREST	(1,443)	0	(1,443)	(754)	(625
2733		FEES & CHARGES - PROPERTY LEASES (EGAN PARK)	(2,203)	0	(2,203)	(732)	(428
2763		FEES & CHARGES - PROPERTY LEASES (MITCHELL PARK)	(13,695)	0	(13,695)	(4,562)	(974
2773		FEES & CHARGES - PROPERTY LEASES (MITCHELL PK TENNIS)	(1,475)	0	(1,475)	(489)	(
2793		REIMBURSEMENTS - STATION SQUARE CAFE	(10,000)	0	(10,000)	(3,333)	(
2803 2853		FEES & CHARGES - RESERVE HIRE REIMBURSEMENTS INCLUDING INSURANCE	(1,818) (850)	0	(1,818) (850)	(604)	121 (78
3043		CLAIMS FEES & CHARGES - PROPERTY LEASES (BALINGUP	(1,035)	0	(1,035)	(344)	(
0475		REC CNTR) GOVT GRANTS - COMMUNITY FACILITIES	(5,750,000)		(5,750,000)	0	
7115		GRANTS (CAPITAL) LRCI	(5,750,000)	0	(5,750,000)	(13,832)	(
	1	COUNTY CONTINUE CONTI	(5,844,412)	0	(5,844,412)	(31,714)	(23,224)

COA	Job	Description	2022/2023 Orginal Budget	Budget Amendments	2022/2023 Current Budget \$	2022/2023 YTD Budget	2022/2023 Actual \$
Recrea	tion & Cu	Iture - Schedule 11	Φ	Ψ	Ψ	Ψ	φ
	es - Exper						
2902		SALARIES - DBK LIBRARY	119,925	0	119,925	·	35,967
2912		SUPERANNUATION - DBK LIBRARY	13,406	0	13,406	4,466	3,899
2922 2932		BOOK STOCK - DBK LIBRARY BLN LOST/DAMAGED BOOKS	520 208	0	520 208	172 68	(
2972		GENERAL EXPENSES BLN	10.364	0	10,364	3,751	881
3002		GENERAL ADMIN ALLOCATED - LIBRARIES	48,582	0	48,582	16,189	18,589
3012	A004	SALARIES BLN LIBRARY	19,475	0	19,475	6,490	6,103
3022		SUPERANNUATION BLN LIB	1,234	0	1,234	408	505
3052		DEPRECIATION - DBK LIB	113,815	0	113,815	37,932	C
3147		STAFF UNIFORMS - DBK LIBRARY	1,040	0	1,040	344	C
3152		DEPRECIATION BLN LIBARY	759	0	759	252	C
3157		STAFF TRAINING - DBK LIBRARY	2,045	0	2,045	680	C
3167		OTHER EMPLOYEE COSTS - DBK LIBRARY	628	0	628	208	C
3187		TELEPHONE & COMMUNICATIONS - DBK LIBRARY	3,570	0	3,570	1,188	465
3197		FURNITURE & EQUIPMENT BELOW THRESHOLD -	2,000	0	2,000	664	4.000
3217 3227		SUBSCRIPTIONS & RESOURCES - DBK LIBRARY POSTAGE & FREIGHT - DBK LIBRARY	4,680 1,785	0	4,680 1,785	1,557 592	1,980 29
3237		STATIONERY & OFFICE SUPPLIES - DBK LIBRARY	2,080	0	2,080	692	49
3247		SOFTWARE LICENSING (LMS) - DBK LIBRARY	2,080	0	2,080	692	4s
3267		CLEANING EXPENSES (EDWA) - DBK LIBRARY	3,120	0	3,120	1,037	
3287		LIBRARY PARTNERSHIP AGREEMENT EXPENSES -	2,080	0	2,080	692	1,921
3317		EQUIPMENT MAINTENANCE - DBK LIBRARY	2,600	0	2,600	864	1,921
3337		ELECTRICITY - DBK LIBRARY	6,145	0	6,145	2,045	660
3347		WATER - DBK LIBRARY	1,560	0	1,560	517	151
3357		GAS - DBK LIBRARY	520	0	520	172	C
3367		SUNDRY EXPENDITURE - DBK LIBRARY	2,080	0	2,080	692	965
3377		WORKERS COMP INSURANCE - DBK LIBRARY	6,322	0	6,322	3,161	2,866
3387		INSURANCE - DBK LIBRARY	2,207	0	2,207	2,206	990
5662		BUILDING MAINTENANCE - DBK LIBRARY	10,400	0	10,400	3,465	C
9422		ADMIN SAL ALLOCATED - LIBRARIES	78,833	0	78,833	26,272	24,425
9907		PROGRAM ACTIVITIES - STORYTIME PILOT (BLP	624	0	624	205	C
9917		COMMUNITY PARTICIPATION PROJECTS - (BLP	520	0	520	172	C
		Total Expenditure Libraries	465,208	0	465,208	157,813	100,445
		lture - Schedule 11					
	es - Incom		(0.50)		(0.50)	(00)	(4=)
2963		REIMBURSEMENTS - SUNDRY	(250)	0	(250)	(80)	(47)
2973		REIMBURSEMENT - LOST/DAMAGED BOOKS	(50)	0	(50)	(16)	C
		(BALINGUP) REIMBURSEMENT - LOST/DAMAGED BOOKS			<u> </u>	` '	
2983		(DONNYBROOK)	(50)	0	(50)	(16)	C
		Total Income Libraries	(350)	0	(350)	(112)	-47
D		Kons Oak a bala 44					
		Iture - Schedule 11 expenditure					
1382	Juiture - L	ARTS ACQUISITION PRIZE	1,000	0	1,000	332	1,500
3082		MUSEUM GRANTS	377	0	377	262	246
3952	Various	RAILWAY STATION	1,613		1,613	1,036	619
4267		GENERAL ADMIN COSTS REALLOCATED	544		544	180	208
5272		PROMOTION OF COMMUNITY EVENTS	49,280	0	49,280	16,424	626
7592		DEPRECIATION (OCUL)	33,276		33,276	11,088	(
9432		ADMIN SALARIES REALLOCATED	1,654		1,654	548	512
9872		MAJOR PROJECT MANAGEMENT REALLOCATED	336,202	0	336,202	112,054	118,374
		Total Other Culture Expenditure	423,946	0	423,946	141,924	122,086
Dec	tion 0.0	Maria Calcadada 44					
	ition & Cu Culture - Ii	Iture - Schedule 11					
0493	Januare - II	FEES & CHARGES - PROPERTY LEASES	(3,569)	0	(3,569)	(1,188)	(
3 100		Total Other Culture Income	(3,569)	0	(3,569)	(1,188)	(
		Total Other Culture Income	(3,509)	U	(3,509)	(1,100)	

COA	Job	Description	2022/2023 Orginal Budget \$	Budget Amendments	2022/2023 Current Budget \$	2022/2023 YTD Budget \$	2022/2023 Actual \$
		Summary of Operations - Recreation & Culture Program					
		Public Halls & Civic Centres					
		Sub Total Operating Expenditure	237,420 (10,710)	0	237,420	89,999	29,428 (2,891)
		Sub Total Operating Income	226,710	0	(10,710) 226,710	(3,563) 86.436	26,536
		Recreation Centre	220,710		220,110	00,400	20,000
		Sub Total Operating Expenditure	1,114,677	0	1,114,677	400,705	271,590
		Sub Total Operating Income	(239,594)	0	(239,594)	(79,833)	(74,881)
		Other Recreation & Sport	875,083	0	875,083	320,872	196,709
		Sub Total Operating Expenditure	2,133,473	0	2,133,473	704,480	382,373
		Sub Total Operating Income	(5,844,412)	0	(5,844,412)	(31,714)	(23,224)
			(3,710,940)	0	(3,710,940)	672,766	359,150
		Libraries	405.000	٥١	405 000	457.040	100 115
		Sub Total Operating Expenditure Sub Total Operating Income	465,208 (350)	0	465,208 (350)	157,813 (112)	100,445
		Cub Total Operating moonie	464,858	0	464,858	157,701	100,399
		Other Culture	•		•	•	•
		Sub Total Operating Expenditure	423,946	0	423,946	141,924	122,086
		Sub Total Operating Income	(3,569)	0	(3,569)	(1,188)	122.096
		=	420,377	0	420,377	140,736	122,086
		Total Operating Expenditure	4,374,723	0	4,374,723	1,494,921	905,922
		Total Operating Income	(6,098,635)	0	(6,098,635)	(116,410)	(101,042)
		Program (Surplus)/Deficit	(1,723,912)	0	(1,723,912)	1,378,511	804,880
Transn	ort - Sche	dulo 12					
		eets, Roads, Bridges & Depots - Expenditure					
3230		DEPRECIATION (RCO)	2,384,795	0	2,384,795	794,850	0
		Total Construction Streets, Roads, Bridges &	2,384,795	0	2,384,795	794,850	0
		Depots Expenditure	,,		,,,,,,,,,,,,,,,,,,,,,,,,,,,,,,,,,,,,,,,	,,,,,,	
	ort - Sche						
0325		eets, Roads, Bridges & Depots - Income GRANTS - BLACK SPOTS	(408,923)	0	(408,923)	(136,293)	(189,333)
0405		GRANTS - SUNDRY TRANSPORT CONSTRUCTION	(278,839)	0			
0405			(270,039)	U	(278,839)	(92,936)	(110,000)
3191		CONTRIBUTION TO ASSETS	(188,601)	0	(188,601)	(62,859)	0
3251		(INFRASTRUCTURE/FUTURE WORKS) GRANTS - LGGC SPECIAL PROJECTS (BRIDGES)	(1,932,686)	0	(1,932,686)	0	0
3261		GRANT REVENUE - LRCI	(442,200)	0	(442,200)	(147,384)	0
3291		GRANTS - REGIONAL ROAD GROUP	(662,777)	0	(662,777)	(220,902)	(264,000)
3331		GRANTS - ROADS TO RECOVERY	(370,049)	0	(370,049)	(123,337)	(54,955)
		Total Construction Streets, Roads, Bridges & Depots - Income	(4,284,075)	0	(4,284,075)	(783,711)	(618,288)
		Depots - income					
	ort - Sche						
Sreets , 0150	Roads, B	ridges & Depot Maintenance - Expenditure DONNYBROOK TOWNSCAPE WORKS	11,500	٥١	11,500	3,830	0
0160	T009	KIRUP TOWN CENTRE DEVELOPMENT	5,750	0	5,750	1,913	0
1402	A012	RURAL PROPERTY NUMBERING SCHEME	2,887	0	2,887	950	144
3350		DEPRECIATION (RMC)	962,648	0	962,648	320,848	0
3370	M008	STREET TREES & PRUNING	69,680	0	69,680	23,223	24,360
3380	M009	CROSSOVERS	2,122	0	2,122	704	0
0190 0200		RURAL ROADS (SEALED) MTCE. RURAL ROADS (GRAVEL) MTCE.	385,052 551,733	0	385,052 551,733	128,327 183,886	229,320 236,064
0210		URBAN ROADS (SEALED) MTCE.	120,128	0	120,128	40,029	42,862
0220	MG000	URBAN ROADS (GRAVEL) MTCE.	21,943	0	21,943	7,303	9,495
3410	M031	GEN.MAINTENANCE - OTHER	0	0	0	0	42,998
3420	14007	LIGHTING OF STREETS	89,424	0	89,424	29,804	20,822
3430 3450	M007 Various	STREET CLEANING BRIDGE MAINTENANCE	80,000 218,130	0	80,000 218,130	26,664 138,024	25,614 58,855
3460	M010	TRAFFIC SIGNS & CONTROL	18,720	0	18,720	6,238	7,710
3470	B011	DBK DEPOT MAINTENANCE	46,230	0	46,230	17,020	11,028
3480	B016	BLN DEPOT MAINTENANCE	16,107	0	16,107	5,514	1,909
3550 5992	M030	ROAD ASSET MANAGEMENT SUNDRY PLANT PURCHASES BELOW THRESHOLD	25,000 18,838	0	25,000 18,838	8,330 6,278	12,370
5992 6961	-	P/L SALE OF ASSET (RMC)	18,838 28,598	0	18,838 28,598	9,531	345 0
7082	T004	BLN TOWN CENTRE WORKS	11,500	0	11,500	3,830	0
9902		MAJOR PROJECT MANAGEMENT REALLOCATED	25,861	0	25,861	8,618	9,106
		Total Streets, Roads, Bridges & Depot Mtc Expenditure	2,711,851	0	2,711,851	970,864	733,000

004							
		Burnet et un	2022/2023	Budget	2022/2023	2022/2023	2022/2023
COA	Job	Description	Orginal	Amendments	Current	YTD Budget	Actual
			Budget \$	e	Budget \$		e
			\$	\$	ý ,	Þ	\$
Transp	ort - Sche	dule 12					
•		ridges & Depot Maintenance - Income					
0683		FEES & CHARGES - SUNDRY	(510)	0	(510)	(168)	(218)
0933		GRANTS - MRD DIRECT GRANTS	(172,075)	0	(172,075)	(172,074)	(187,604)
3511		REIMBURSEMENTS	(45,500)	0	(45,500)	(15,164)	(
7913		P/L SALE OF ASSET (RMC)	(33,255)	0	(33,255)	(11,083)	(
		Total Streets, Roads, Bridges & Depot Mtc	(251,340)	0	(251,340)	(198,489)	(187,822)
		Income					
Transp	ort - Sche	dule 12					
		Expenditure					
4292		PRIVATE WORKS	520	0	520	172	796
		Total Private Works - Expenditure	520	0	520	172	790
	ort - Sche						
	Works - I		(500)	0	(500)	(4.0.4)	(050
4323		FEES & CHARGES - PRIVATE WORKS Total Private Works - Income	(500) (500)	0	(500) (500)	(164) (164)	(950 -95 (
		Total Private Works - Income	(300)	U _L	(300)	(104)	-930
		Summary of Operations - Transport Program					
		Construction Streets, Roads, Bridges & Depots					
		Sub Total Operating Expenditure	2,384,795	0	2,384,795	794,850	(
		Sub Total Operating Income	(4,284,075)	0	(4,284,075)	(783,711)	(618,288
		<u> </u>	(1,899,281)	0	(1,899,281)	11,139	(618,288
		Streets, Roads, Bridges & Depot Maintenance	0.744.054	0	0.744.054	070.004	700.000
		Sub Total Operating Expenditure	2,711,851 (251,340)	0	2,711,851 (251,340)	970,864 (198,489)	733,000
		Sub Total Operating Income	2,460,511	0	2,460,511	772,375	(187,822 545,178
		Private Works	2,400,311	<u> </u>	2,400,311	112,313	343,170
		Sub Total Operating Expenditure	520	0	520	172	796
		Sub Total Operating Income	(500)	0	(500)	(164)	(950
			20	0	20	8	(154
		=					-
		Total Operating Expenditure	5,097,166	0	5,097,166	1,765,886	733,796
		Total Operating Income	(4,535,915)	0	(4,535,915)	(982,364)	(807,060
		Program (Surplus)/Deficit	561,250	0	561,250	783,522	(73,264
Econor	mic Servic	es - Schedule 13					
		Expenditure					
3842			30,000	ol	30,000	9,999	18,676
3842 3852		NOXIOUS WEEDS/PEST PLANTS	30,000 520	0	30,000 520	9,999	
			,		,		(
3852		NOXIOUS WEEDS/PEST PLANTS VERMIN CONTROL	520 1,068 3,087	0	520 1,068 3,087	172 353 1,028	42 ⁴ 956
3852 3862		NOXIOUS WEEDS/PEST PLANTS VERMIN CONTROL GEN. ADMIN ALLOC - RURAL SERVICES	520 1,068	0	520 1,068	172 353	18,676 (42 ² 956 20,05 7
3852 3862 9482	Various	NOXIOUS WEEDS/PEST PLANTS VERMIN CONTROL GEN. ADMIN ALLOC - RURAL SERVICES ADMIN SALL ALLOCATED Total Rural Services - Expenditure	520 1,068 3,087	0	520 1,068 3,087	172 353 1,028	42 ⁴ 956
3852 3862 9482 Econor	Various	NOXIOUS WEEDS/PEST PLANTS VERMIN CONTROL GEN. ADMIN ALLOC - RURAL SERVICES ADMIN SALL ALLOCATED Total Rural Services - Expenditure res - Schedule 13	520 1,068 3,087	0	520 1,068 3,087	172 353 1,028	42 ⁴ 956
3852 3862 9482 Econor Rural S	Various	NOXIOUS WEEDS/PEST PLANTS VERMIN CONTROL GEN. ADMIN ALLOC - RURAL SERVICES ADMIN SALL ALLOCATED Total Rural Services - Expenditure res - Schedule 13 Income	520 1,068 3,087 34,675	0 0 0 0	520 1,068 3,087 34,675	172 353 1,028 11,552	956 20,05 7
3852 3862 9482 Econor Rural \$	Various	NOXIOUS WEEDS/PEST PLANTS VERMIN CONTROL GEN. ADMIN ALLOC - RURAL SERVICES ADMIN SALL ALLOCATED Total Rural Services - Expenditure res - Schedule 13	520 1,068 3,087 34,675	0	520 1,068 3,087	172 353 1,028	(424 956 20,05 7
3852 3862 9482 Econor Rural S	Various	NOXIOUS WEEDS/PEST PLANTS VERMIN CONTROL GEN. ADMIN ALLOC - RURAL SERVICES ADMIN SALL ALLOCATED Total Rural Services - Expenditure ces - Schedule 13 Income GRANTS - PROGRAMS	520 1,068 3,087 34,675	0 0 0 0 0	520 1,068 3,087 34,675	172 353 1,028 11,552	42 ⁴ 956
3852 3862 9482 Econor Rural S 3413 0975	warious mic Services -	NOXIOUS WEEDS/PEST PLANTS VERMIN CONTROL GEN. ADMIN ALLOC - RURAL SERVICES ADMIN SALL ALLOCATED Total Rural Services - Expenditure CES - Schedule 13 Income GRANTS - PROGRAMS GRANTS DROUGHT COMMUNITY FUNDING Total Rural Services - Income	520 1,068 3,087 34,675 0	0 0 0 0	520 1,068 3,087 34,675	172 353 1,028 11,552	(42 ² 956 20,05 7
3852 3862 9482 Econor Rural S 3413 0975	mic Services -	NOXIOUS WEEDS/PEST PLANTS VERMIN CONTROL GEN. ADMIN ALLOC - RURAL SERVICES ADMIN SALL ALLOCATED Total Rural Services - Expenditure CES - Schedule 13 Income GRANTS - PROGRAMS GRANTS DROUGHT COMMUNITY FUNDING Total Rural Services - Income CES - Schedule 13	520 1,068 3,087 34,675 0	0 0 0 0	520 1,068 3,087 34,675	172 353 1,028 11,552	(42 ² 956 20,05 7
3852 3862 9482 Econor Rural S 3413 0975 Econor Tourisi	mic Services -	NOXIOUS WEEDS/PEST PLANTS VERMIN CONTROL GEN. ADMIN ALLOC - RURAL SERVICES ADMIN SALL ALLOCATED Total Rural Services - Expenditure CES - Schedule 13 Income GRANTS - PROGRAMS GRANTS DROUGHT COMMUNITY FUNDING Total Rural Services - Income CES - Schedule 13 Promotion - Expenditure	520 1,068 3,087 34,675 0	0 0 0 0	520 1,068 3,087 34,675 0 0	172 353 1,028 11,552 0 0	(424 956 20,05 7
3852 3862 9482 Econor Rural \$ 3413 0975 Econor Tourisr 2192	mic Services - mic Services - mic Services - mic Services - mic Ro46	NOXIOUS WEEDS/PEST PLANTS VERMIN CONTROL GEN. ADMIN ALLOC - RURAL SERVICES ADMIN SALL ALLOCATED Total Rural Services - Expenditure Ses - Schedule 13 Income GRANTS - PROGRAMS GRANTS DROUGHT COMMUNITY FUNDING Total Rural Services - Income Ses - Schedule 13 Promotion - Expenditure DONNYBROOK TRANSIT PARK MAINTENANCE	520 1,068 3,087 34,675 0 0 0	0 0 0 0	520 1,068 3,087 34,675 0 0	172 353 1,028 11,552 0 0 0	(42 ⁴ 956 20,05 7 (6) (7) (7) (7) (8) (9) (9) (9) (9) (9) (9) (9) (9) (9) (9
3852 3862 9482 Econor Rural \$ 3413 0975 Econor Tourisr 2192 2862	mic Services -	NOXIOUS WEEDS/PEST PLANTS VERMIN CONTROL GEN. ADMIN ALLOC - RURAL SERVICES ADMIN SALL ALLOCATED Total Rural Services - Expenditure Ses - Schedule 13 Income GRANTS - PROGRAMS GRANTS DROUGHT COMMUNITY FUNDING Total Rural Services - Income Ses - Schedule 13 Promotion - Expenditure DONNYBROOK TRANSIT PARK MAINTENANCE FESTIVALS & COMMUNITY EVENTS	520 1,068 3,087 34,675 0 0 0 0 50,000 4,608	0 0 0 0 0	520 1,068 3,087 34,675 0 0 0 50,000 4,608	172 353 1,028 11,552 0 0 0 17,093 1,526	956 20,057 (() () 9,947 74()
3852 3862 9482 Econol Rural \$ 3413 0975 Econol Tourisi 2192 2862 3912	mic Services - mic Services - mic Services - mic Services - mic Ro46	NOXIOUS WEEDS/PEST PLANTS VERMIN CONTROL GEN. ADMIN ALLOC - RURAL SERVICES ADMIN SALL ALLOCATED Total Rural Services - Expenditure Res - Schedule 13 Income GRANTS - PROGRAMS GRANTS DROUGHT COMMUNITY FUNDING Total Rural Services - Income Res - Schedule 13 Promotion - Expenditure DONNYBROOK TRANSIT PARK MAINTENANCE FESTIVALS & COMMUNITY EVENTS AREA PROMOTION	520 1,068 3,087 34,675 0 0 0 0 50,000 4,608 105,000	0 0 0 0 0 0 0	520 1,068 3,087 34,675 0 0 0 50,000 4,608 105,000	172 353 1,028 11,552 0 0 0 17,093 1,526 34,995	(42 ⁴ 956 20,05 7 ((((9,947 74(
3852 3862 9482 Econol Rural \$ 3413 0975 Econol Tourisi 2192 2862 3912 3922	mic Services - mic Services - mic Services - mic Services - mic Ro46	NOXIOUS WEEDS/PEST PLANTS VERMIN CONTROL GEN. ADMIN ALLOC - RURAL SERVICES ADMIN SALL ALLOCATED Total Rural Services - Expenditure Ses - Schedule 13 Income GRANTS - PROGRAMS GRANTS DROUGHT COMMUNITY FUNDING Total Rural Services - Income Ses - Schedule 13 Promotion - Expenditure DONNYBROOK TRANSIT PARK MAINTENANCE FESTIVALS & COMMUNITY EVENTS AREA PROMOTION DEPRECIATION (TOUR)	520 1,068 3,087 34,675 0 0 0 0 50,000 4,608 105,000 10,282	0 0 0 0 0 0 0	520 1,068 3,087 34,675 0 0 0 0 50,000 4,608 105,000 10,282	172 353 1,028 11,552 0 0 0 0 17,093 1,526 34,995 3,425	9,941 55,000
3852 3862 9482 Econol Rural \$ 3413 0975 Econol Tourisi 2192 2862 3912 3922 4277	mic Services - mic Services - mic Services - mic Services - mic Ro46	NOXIOUS WEEDS/PEST PLANTS VERMIN CONTROL GEN. ADMIN ALLOC - RURAL SERVICES ADMIN SALL ALLOCATED Total Rural Services - Expenditure Ses - Schedule 13 Income GRANTS - PROGRAMS GRANTS DROUGHT COMMUNITY FUNDING Total Rural Services - Income Ses - Schedule 13 Promotion - Expenditure DONNYBROOK TRANSIT PARK MAINTENANCE FESTIVALS & COMMUNITY EVENTS AREA PROMOTION DEPRECIATION (TOUR) ADMINISTRATION EMPLOYEE COSTS	520 1,068 3,087 34,675 0 0 0 0 50,000 4,608 105,000 10,282 5,004	0 0 0 0 0 0 0	520 1,068 3,087 34,675 0 0 0 0 50,000 4,608 105,000 10,282 5,004	172 353 1,028 11,552 0 0 0 0 17,093 1,526 34,995 3,425 1,665	9,94 55,000 1,550
3852 3862 9482 Econol Rural S 3413 0975 Econol Tourisi 2192 2862 3912 3922 4277 4287	mic Services - mic Services - mic Services - mic Services - mic Ro46	NOXIOUS WEEDS/PEST PLANTS VERMIN CONTROL GEN. ADMIN ALLOC - RURAL SERVICES ADMIN SALL ALLOCATED Total Rural Services - Expenditure Ses - Schedule 13 Income GRANTS - PROGRAMS GRANTS DROUGHT COMMUNITY FUNDING Total Rural Services - Income Ses - Schedule 13 Promotion - Expenditure DONNYBROOK TRANSIT PARK MAINTENANCE FESTIVALS & COMMUNITY EVENTS AREA PROMOTION DEPRECIATION (TOUR) ADMINISTRATION EMPLOYEE COSTS GENERAL ADMIN COSTS REALLOCATED	520 1,068 3,087 34,675 0 0 0 0 50,000 4,608 105,000 10,282 5,004 1,799	0 0 0 0 0 0 0 0	520 1,068 3,087 34,675 0 0 0 50,000 4,608 105,000 10,282 5,004 1,799	172 353 1,028 11,552 0 0 0 0 17,093 1,526 34,995 3,425 1,665 597	9,94 55,000 1,550 686
3852 3862 9482 Econor Rural S 3413 0975 Econor Tourisi 2192 2862 3912 3922 4277 4287 5422	mic Services - mic Services - mic Services - mic Services - mic Ro46	NOXIOUS WEEDS/PEST PLANTS VERMIN CONTROL GEN. ADMIN ALLOC - RURAL SERVICES ADMIN SALL ALLOCATED Total Rural Services - Expenditure Ses - Schedule 13 Income GRANTS - PROGRAMS GRANTS DROUGHT COMMUNITY FUNDING Total Rural Services - Income Ses - Schedule 13 Promotion - Expenditure DONNYBROOK TRANSIT PARK MAINTENANCE FESTIVALS & COMMUNITY EVENTS AREA PROMOTION DEPRECIATION (TOUR) ADMINISTRATION EMPLOYEE COSTS GENERAL ADMIN COSTS REALLOCATED EMPLOYEE PROVISIONS - TOURISM	520 1,068 3,087 34,675 0 0 0 50,000 4,608 105,000 10,282 5,004 1,799 0	0 0 0 0 0 0 0 0	520 1,068 3,087 34,675 0 0 0 50,000 4,608 105,000 10,282 5,004 1,799 0	172 353 1,028 11,552 0 0 0 0 17,093 1,526 34,995 3,425 1,665 597	9,947 74(55,000 1,556
3852 3862 9482 Econor Rural S 3413 0975 Econor Tourist 2192 2862 3912 3922 4277 4287 5422 5832	mic Services - mic Services - mic Services - mic Services - mic Ro46	NOXIOUS WEEDS/PEST PLANTS VERMIN CONTROL GEN. ADMIN ALLOC - RURAL SERVICES ADMIN SALL ALLOCATED Total Rural Services - Expenditure Ses - Schedule 13 Income GRANTS - PROGRAMS GRANTS DROUGHT COMMUNITY FUNDING Total Rural Services - Income Ses - Schedule 13 Promotion - Expenditure DONNYBROOK TRANSIT PARK MAINTENANCE FESTIVALS & COMMUNITY EVENTS AREA PROMOTION DEPRECIATION (TOUR) ADMINISTRATION EMPLOYEE COSTS GENERAL ADMIN COSTS REALLOCATED EMPLOYEE PROVISIONS - TOURISM SALARIES (TOURISM)	520 1,068 3,087 34,675 0 0 0 50,000 4,608 105,000 10,282 5,004 1,799 0 36,813	0 0 0 0 0 0 0 0 0 0 0 0	520 1,068 3,087 34,675 0 0 0 50,000 4,608 105,000 10,282 5,004 1,799 0 36,813	172 353 1,028 11,552 0 0 0 17,093 1,526 34,995 3,425 1,665 597 0 12,268	9,947 74(55,000 1,55(68(7,27;
3852 3862 9482 Econor Rural S 3413 0975 Econor Tourisi 2192 2862 3912 3922 4277 4287 5422 5832 5892	mic Services - mic Services - mic Services - mic Services - mic Ro46	NOXIOUS WEEDS/PEST PLANTS VERMIN CONTROL GEN. ADMIN ALLOC - RURAL SERVICES ADMIN SALL ALLOCATED Total Rural Services - Expenditure Ses - Schedule 13 Income GRANTS - PROGRAMS GRANTS DROUGHT COMMUNITY FUNDING Total Rural Services - Income Ses - Schedule 13 Promotion - Expenditure DONNYBROOK TRANSIT PARK MAINTENANCE FESTIVALS & COMMUNITY EVENTS AREA PROMOTION DEPRECIATION (TOUR) ADMINISTRATION EMPLOYEE COSTS GENERAL ADMIN COSTS REALLOCATED EMPLOYEE PROVISIONS - TOURISM SALARIES (TOURISM) SUPERANNUATION (TOURISM)	520 1,068 3,087 34,675 0 0 0 50,000 4,608 105,000 10,282 5,004 1,799 0 36,813 4,280	0 0 0 0 0 0 0 0 0 0 0 0 0	520 1,068 3,087 34,675 0 0 0 50,000 4,608 105,000 10,282 5,004 1,799 0 36,813 4,280	172 353 1,028 11,552 0 0 0 17,093 1,526 34,995 3,425 1,665 597 0 12,268 1,424	9,947 74(55,000 1,556 688 (7,273 906
3852 3862 9482 Econor Rural S 3413 0975 Econor Tourisi 2192 2862 3912 3922 4277 4287 5422 5832 5892 6152	mic Services -	NOXIOUS WEEDS/PEST PLANTS VERMIN CONTROL GEN. ADMIN ALLOC - RURAL SERVICES ADMIN SALL ALLOCATED Total Rural Services - Expenditure Ses - Schedule 13 Income GRANTS - PROGRAMS GRANTS DROUGHT COMMUNITY FUNDING Total Rural Services - Income Ses - Schedule 13 Promotion - Expenditure DONNYBROOK TRANSIT PARK MAINTENANCE FESTIVALS & COMMUNITY EVENTS AREA PROMOTION DEPRECIATION (TOUR) ADMINISTRATION EMPLOYEE COSTS GENERAL ADMIN COSTS REALLOCATED EMPLOYEE PROVISIONS - TOURISM SALARIES (TOURISM) SUPERANNUATION (TOURISM) EMPLOYEE INSURANCE - WORKERS	520 1,068 3,087 34,675 0 0 0 50,000 4,608 105,000 10,282 5,004 1,799 0 36,813	0 0 0 0 0 0 0 0 0 0 0 0	520 1,068 3,087 34,675 0 0 0 50,000 4,608 105,000 10,282 5,004 1,799 0 36,813 4,280 1,501	172 353 1,028 11,552 0 0 0 17,093 1,526 34,995 3,425 1,665 597 0 12,268 1,424 750	9,947 74(55,000 1,550 688 0,7,273 906 688
3852 3862 9482 Econor Rural S 3413 0975 Econor Tourisi 2192 2862 3912 3922 4277 4287 5422 5832 5892	mic Services - mic Services - mic Services - mic Services - mic Ro46	NOXIOUS WEEDS/PEST PLANTS VERMIN CONTROL GEN. ADMIN ALLOC - RURAL SERVICES ADMIN SALL ALLOCATED Total Rural Services - Expenditure Ses - Schedule 13 Income GRANTS - PROGRAMS GRANTS DROUGHT COMMUNITY FUNDING Total Rural Services - Income Ses - Schedule 13 Promotion - Expenditure DONNYBROOK TRANSIT PARK MAINTENANCE FESTIVALS & COMMUNITY EVENTS AREA PROMOTION DEPRECIATION (TOUR) ADMINISTRATION EMPLOYEE COSTS GENERAL ADMIN COSTS REALLOCATED EMPLOYEE PROVISIONS - TOURISM SALARIES (TOURISM) SUPERANNUATION (TOURISM)	520 1,068 3,087 34,675 0 0 0 50,000 4,608 105,000 10,282 5,004 1,799 0 36,813 4,280 1,501	0 0 0 0 0 0 0 0 0 0 0 0 0 0	520 1,068 3,087 34,675 0 0 0 50,000 4,608 105,000 10,282 5,004 1,799 0 36,813 4,280	172 353 1,028 11,552 0 0 0 17,093 1,526 34,995 3,425 1,665 597 0 12,268 1,424	(42 ² 956 20,05 7

	1		0000/0000		2222/222		
004	1.1	Provided to	2022/2023	Budget	2022/2023	2022/2023	2022/2023
COA	Job	Description	Orginal	Amendments	Current	YTD Budget	Actual
			Budget \$	\$	Budget \$	e	\$
Econo	nic Servic	tes - Schedule 13	Ψ	Ψ		Ψ	Ψ
Touris	m & Area	Promotion - Income					
0383		FEES & CHARGES - DBK TRANSIT PARK	(50,660)	0	(50,660)	(16,882)	(19,036)
1253		CONTRIBUTIONS & REIMBURSEMENTS	0		0		0
1313		FEES & CHARGES - CARAVAN PARK LICENCES	(204)	0	(204)	(65)	0
3993	ļ	FEES & CHARGES - BALINGUP TRANSIT Total Tourism & Area Promotion - Income	(15,300) (66,164)	0	(15,300) (66,164)	(5,098) (22,045)	(270) (19,306)
		Total Tourism & Area Promotion - Income	(66,164)	U	(00,104)	(22,045)	(19,300)
Econo	mic Servic	es - Schedule 13					
Buildir	ng Control	- Expenditure					
0666		ADMIN SALARIES REALLOC TO BLDG CONTROL	38,808	0	38,808	12,932	12,024
0716		GEN ADMIN COSTS REALLOCATED TO BLDG	22,947	0	22,947	7,646	8,781
4062		SALARIES (BLD)	112,170		112,170		34,173
4072		SUPERANNUATION - BUILDING	13,421	0	13,421	4,470	4,614
4082		CONTRACT LABOUR & RELIEF	6,000		6,000	1,997	0
4112		VEHICLE EXPENSES - BLDNG	9,000		9,000	2,997	1,883
4122		LEGAL EXPENSES	2,080 6,652		2,080 6,652	692 3,526	1 206
4132 4142		SUNDRY BUILDING EXPENSES EMPLOYEE PROVISIONS - BUILDING	0,652		0,652	,	1,386 0
4152		CONFERENCE & TRAINING BLD	2,045	-	2,045	680	0
			<u> </u>		•		
4182		FURNITURE AND EQUIPMENT UNDER THRESHOLD	1,040	0	1,040	344	0
6162		EMPLOYEE INSURANCE - WORKERS	5,010	0	5,010	2,505	2,271
6971		P/L SALE OF ASSET (BLDG)	0	0	0	0	0
9928		FRINGE BENEFITS TAX - BUILDING	5,408		5,408		2,599
		Total Building Expenditure	224,580	0	224,580	76,523	67,730
F	! C!.	es - Schedule 13					
	ng Control						
4153	ig control	FEES & CHARGES - BUILDING LICENSES	(56,200)	0	(56,200)	(18,730)	(16,141)
4163		FEES & CHARGES - COMMISSION BCITF	(434)	0	(434)	(144)	(91)
4173		FEES & CHARGES - SUNDRY	(102)	0	(102)	(32)	(1,067)
4183		FEES & CHARGES - FINES	(100)	0	(100)	(32)	0
4193		REIMBURSEMENTS	(1,850)	0	(1,850)	(616)	(617)
4213		FEES & CHARGES - COMMISSION BRB	(1,020)	0	(1,020)	(337)	(385)
5003		FEES & CHARGES - SWIMMING POOL	(2,448)	0	(2,448)	(813)	(2,586)
		INSPECTIONS			· · · /	` '	,
		Total Building Income	(62,154)	0	(62,154)	(20,704)	(20,886)
Econo	mic Servic	es - Schedule 13					
	Economic	Services - Expenditure					
1212		LAND DISPOSAL COSTS	10,400	0	10,400	3,465	0
4252		DEPRECIATION (OES)	21,232		21,232		0
4302		GENERAL ADMIN ALLOCATED - OTHER ECONOMIC	2,349	0	2,349	780	770
4772	B040	BANK BUILDINGS (70 SW HWY DONNYBROOK)	11,834	0	11,834	4,855	3,540
5402		INTEREST ON LOANS (OTHER ECON SERV)	775	0	775	514	62
5782		BANK CHARGES LOANS OTHER ECONOMIC	164		164		0
5812		RAC CHARGING STATION EXPENSES	1,793		1,793		741
5001		P/L SALE OF ASSET (OTHER ECONOMIC	0		0		·
		Total Other Economic Services -Expenditure	48,547	0	48,547	17,336	5,114
Fcono	mic Sarvic	es - Schedule 13					
		Services - Income					
		FEES & CHARGES - EXTRACTIVE INDUSTRY			/		_
4253		LICENSE	(5,712)	0	(5,712)	(1,901)	0
4273		FEES & CHARGES - ROYALTIES	(26,765)	0	(26,765)	(8,919)	(8,747)
4363		FEES & CHARGES - PROPERTY LEASES	(36,626)	0	(36,626)	(12,204)	(13,060)
4773		P/L SALE OF ASSET (OTHER ECONOMIC)	0	0	0	0	0
4793		REIMBURSEMENTS	(10,200)	0	(10,200)	(3,397)	(4,092)
		Total Other Economic Services - Income	(79,302)	0	(79,302)	(26,421)	(25,899)

	Description	2022/2023	Budget	2022/2023	2022/2023	2022/2023
COA Job	Description	Orginal Budget	Amendments	Current Budget	YTD Budget	Actual
		\$	\$	\$	\$	\$
	Summary of Operations - Economic Services					
	Program					
	Rural Services					
	Sub Total Operating Expenditure Sub Total Operating Income	34,675 0	0	34,675 0	11,552	20,05
	Sub rotal Operating income	34,675	0	34,675	11,552	20,05
	<u>-</u>					
	Tourism & Area Promotion Sub Total Operating Expenditure	260,393	0	260,393	87,586	90,100
	Sub Total Operating Experientale Sub Total Operating Income	(66,164)	0	(66,164)	(22,045)	(19,306
	_	194,229	0	194,229	65,541	70,794
	Building Control					
	Sub Total Operating Expenditure	224,580 (62,154)	0	224,580	76,523	67,730 (20,886
	Sub Total Operating Income	162,426	0	(62,154) 162,426	(20,704) 55,819	46,843
	=	102,420		102,420	00,010	70,040
	Other Economic Services	10 5 47		40.547	47.000	
	Sub Total Operating Expenditure Sub Total Operating Income	48,547 (79,302)	0	48,547 (79,302)	17,336 (26,421)	5,11 ₄ (25,899
	Sub Total Operating income	(30,756)	0	(30.756)	(9,085)	(20,786
	=	(00):007		(00,000)	(0,000)	(==,===
	Total Operating Expenditure	568,195	0	568,195	192,997	183,000
	Total Operating Income	(207,620)	0	(207,620)	(69,170)	(66,092
	Program (Surplus)/Deficit_	360,575	0	360,575	123,827	116,908
Other Brenesty	& Services - Schedule 14					
	verheads - Expenditure					
0726	ADMINISTRATION SALARIES ALLOCATED TO PWO	303,124	0	303,124	101,030	93,918
0776	GEN ADMIN COSTS ALLOC TO PWO	146,747	0	146,747	48,910	56,15
4352 4362	ENGINEERING SUPERANNUATION SUPERANNUATION - PWO	71,909 148,235	0	71,909 148,235	23,967 49,403	18,619 34,309
4392	VEHICLE EXP - ENGINEERING - WORKS AND	42,167	0	42,167	14,052	14,10
4402	SICK LEAVE	41,000	0	41,000	13,664	10,493
4422	LONG SERVICE LEAVE	7,688	0	7,688	2,561	3,164
4432	INSURANCE ON WORKS CONTRACT LABOUR, RELIEF & CONSULTANTS	21,656 52,000	0	21,656 52,000	21,654	10,23
4446 4452	PROTECTIVE CLOTHING/EQUIP	19,240	0	19,240	17,329 6,410	2,319 5,64
4462 T001	CONFER & TRAIN EXPENSES	26,852	0	26,852	8,943	14,940
4467	STAFF UNIFORMS	1,846		1,846	612	(
4476 4602	WORKERS COMPENSATION INSURANCE GRATUITY PAYMENT	49,679 300	0	49,679 300	24,839 97	22,51
4612	WORKERS COMPENSATION ALLOC.	120,000	0	120,000	39,996	72,119
6782	HOLIDAY PAY -ANNUAL LEAVE	97,959	0	97,959	32,649	32,320
6792	HOLIDAY PAY - PUB HOLS	47,542	0	47,542	15,844	5,073
	LESS ALLOCATED TO W&S OTHER OVERHEADS	(1,661,819)	0	(1,661,819)	(553,882)	(461,514
	IOTHER OVERHEADS	13,018	0	13,018 508,597	4,337 169,514	5,643 182,149
7672		508 597		000,001		102,170
7672 7682	ENGINEERING SALARIES	508,597 27,717	0	27,717	9,228	
7672 7682 7692 S001 7702	ENGINEERING SALARIES OSH AND TOOL BOX MEETINGS OTHER OVERHEADS - FURNITURE AND	27,717 4,160	0	27,717 4,160	1,384	4,270
7672 7682 7692 S001 7702 7732	ENGINEERING SALARIES OSH AND TOOL BOX MEETINGS OTHER OVERHEADS - FURNITURE AND WORKERS COMP INSURANCE - PWO	27,717 4,160 27,351	0 0 0	4,160 27,351	1,384 13,675	4,270 (12,397
7672 7682 7692 S001 7702 7732	ENGINEERING SALARIES OSH AND TOOL BOX MEETINGS OTHER OVERHEADS - FURNITURE AND WORKERS COMP INSURANCE - PWO FRINGE BENEFITS TAX - PWO	27,717 4,160 27,351 27,810	0 0 0	4,160 27,351 27,810	1,384 13,675 6,952	4,270 (12,397 13,370
7672 7682 7692 S001 7702 7732 7802	ENGINEERING SALARIES OSH AND TOOL BOX MEETINGS OTHER OVERHEADS - FURNITURE AND WORKERS COMP INSURANCE - PWO FRINGE BENEFITS TAX - PWO Total Public Works Overheads - Expenditure	27,717 4,160 27,351	0 0 0	4,160 27,351	1,384 13,675	4,270 12,39 13,370
7672 7682 7692 S001 7702 7732 7802 Other Property 8	ENGINEERING SALARIES OSH AND TOOL BOX MEETINGS OTHER OVERHEADS - FURNITURE AND WORKERS COMP INSURANCE - PWO FRINGE BENEFITS TAX - PWO Total Public Works Overheads - Expenditure & Services - Schedule 14	27,717 4,160 27,351 27,810	0 0 0	4,160 27,351 27,810	1,384 13,675 6,952	4,270 12,39 13,370
7672 7682 7692 S001 7702 7732 7802 Other Property & Public Works O	ENGINEERING SALARIES OSH AND TOOL BOX MEETINGS OTHER OVERHEADS - FURNITURE AND WORKERS COMP INSURANCE - PWO FRINGE BENEFITS TAX - PWO Total Public Works Overheads - Expenditure & Services - Schedule 14 verheads - Income	27,717 4,160 27,351 27,810	0 0 0 0	4,160 27,351 27,810	1,384 13,675 6,952	4,270 (12,397 13,370 152,220
7672 7682 7692 S001 7702 7732 7802 Other Property 8 Public Works O	ENGINEERING SALARIES OSH AND TOOL BOX MEETINGS OTHER OVERHEADS - FURNITURE AND WORKERS COMP INSURANCE - PWO FRINGE BENEFITS TAX - PWO Total Public Works Overheads - Expenditure & Services - Schedule 14	27,717 4,160 27,351 27,810	0 0 0	4,160 27,351 27,810 144,776	1,384 13,675 6,952 73,168	4,270 (12,397 13,370 152,226 (28,833 (5,621)
7702 7732 7802 Other Property 8	ENGINEERING SALARIES OSH AND TOOL BOX MEETINGS OTHER OVERHEADS - FURNITURE AND WORKERS COMP INSURANCE - PWO FRINGE BENEFITS TAX - PWO Total Public Works Overheads - Expenditure & Services - Schedule 14 verheads - Income REIMBURSEMENTS - EMPLOYEES	27,717 4,160 27,351 27,810 144,776	0 0 0 0 0	4,160 27,351 27,810 144,776	1,384 13,675 6,952 73,168	4,270 (12,397 13,370 152,226

COA	Job	Description Separate 44	2022/2023 Orginal Budget \$	Budget Amendments	2022/2023 Current Budget \$	2022/2023 YTD Budget \$	2022/2023 Actual \$
		Services - Schedule 14 Costs - Expenditure					
4297	peration	ADMINISTRATION SALARIES REALLOCATED	5,886	0	5,886	1,960	1,824
4307		GENERAL ADMIN COSTS REALLOCATED	2,407	0	2,407	800	921
4437		WORKERS COMPENSATION INSURANCE (POC)	3,146	0	3,146	1,573	1,426
4472		WAGES AND OVERHEADS	70,723	0	70,723	23,571	17,912
4482		TYRES AND BATTERIES	21,200	0	21,200	7,063	13,008
4492		INSURANCE & LICENSES	114,621	0	114,621	104,782	69,358
4512		LESS POC ALLOCATED TO W&S	(846,098)	0	(846,098)	(282,001)	(217,239)
4522		FUELS & OILS USED	240,000	0	240,000	79,992	77,671
4622		WAGES - MECHANICS (Inc. TOOL ALLOWANCE	2,768	0	2,768	920	74
4992		WORKSHOP CONSUMABLES	4,680	0	4,680	1,557	3,135
5102		DEPRECIATION ON PLANT	292,900	0	292,900	97,621	(
6092		SUPER - MECHANICS	9,419	0	9,419	3,137	2,927
6802		PARTS AND REPAIRS	110,000	0	110,000	36,663	40,317
		Total Expenditure Plant Operation Costs	31,651	0	31,651	77,638	11,335
Plant O		Services - Schedule 14 Costs - Income					
3503		REIMBURSEMENTS	(100)	0	(100)	(32)	(364)
7823		FEE & CHARGES - SUNDRY	(51)	0	(51)	(16)	(
7843		REIMBURSEMENT -DIESEL FUEL REBATE	(31,500)	0	(31,500)	(10,496)	(7,063)
		Total Expenditure Plant Operation Costs	(31,651)	0	(31,651)	(10,544)	(7,427)
		Services - Schedule 14 Is - Expenditure MATERIALS VARIANCE ACCOUNT	0	0	0	0	(291)
4540		STOCK PURCHASES	0		0		(
		Total Expenditure Stock Fuels & Oils	0		0	_	-291
		•					
Salarie		Services - Schedule 14 s - Expenditure					
4570		SALARIES DRAWN	4,875,204	0	4,875,204	1,624,904	1,018,719
4580		WAGES	0		0		511,230
4590		LESS SALARIES ALLOCATED	(4,875,204)	0	(4,875,204)	(1,624,904)	(1,018,719
4600		LESS WAGES ALLOCATED	0	0	0	_	(541,875
		Total Expenditure Salaries & Wages	0	0	0	0	-30,645
		Services - Schedule 14 ns Costs - Expenditure					
4107		SALARIES - PROJECT OFFICER	237,896	0	237,896	79,288	90,348
4117		SUPERANNUATION - PROJECT OFFICER	28,652	0	28,652		11,347
4127		WORKERS COMPENSATION - PROJECT OFFICER	10,392	0	10,392		4,710
4137		FRINGE BENEFITS TAX - PROJECT OFFICER	14,270		14,270		6,860
4147		OTHER EXPENSES - PROJECT OFFICER	500	0	500		. (
4148		CONSULTANCY/CONTRACTORS PROJECTS	25,000	0	25,000	8,331	C
4157		VEHICLE EXPENSES - PROJECT OFFICER	12,000	0	12,000		3,623
4187		FURNITURE & EQUIPMENT UNDER THRESHOLD	1,040	0	1,040	344	C
4197		LESS ALLOCATED TO PROJECTS	(371,508)	0	(371,508)	(123,821)	(130,804)
4317		ADMINISTRATION SALARIES REALLOCATED	28,323		28,323	\ , , ,	8,776
4327		GENERAL ADMIN COSTS REALLOCATED	13,435		13,435		5,141
		Total Expenditure Project Operation Costs	0		0		C

COA Job	Description	2022/2023 Orginal Budget	Budget Amendments	2022/2023 Current Budget	2022/2023 YTD Budget	2022/2023 Actual
	Summary of Operations - Other Property & Services	\$	\$	\$	\$	\$
	Program					
	Public Works Overheads					
	Sub Total Operating Expenditure	144,776	0	144,776	73,168	152,226
	Sub Total Operating Income	(144,776)	0	(144,776)	(48,250)	(85,878)
	<u> </u>	0	0	0	24,918	66,348
	Plant Operation Costs	04.054		04.054	== 000	44.005
	Sub Total Operating Expenditure Sub Total Operating Income	31,651 (31,651)	0	31,651 (31,651)	77,638 (10,544)	11,335 (7,427)
	Sub Total Operating income	(31,031)	0	(51,051)	67,094	3,909
	Stock Fuels & Oils					-,
	Sub Total Operating Expenditure	0		0	0	(291)
	Sub Total Operating Income	0	0	0	0	0
	=	0	0	0	0	(291)
	Project Operation Costs					
	Sub Total Operating Expenditure	0	0	0	529	0
	Sub Total Operating Income	0	0	0	0	0
	=	0	0	0	529	0
	Total Operating Expenditure	176,427	0	176,427	151,335	132,625
	Total Operating Experience Total Operating Income	(176,427)	0	(176,427)	(58,794)	(93,304)
	Program (Surplus)/Deficit	0	0	0	92,541	39,321
	Grand Total All Programs (Surplus)/Deficit	(6,312,656)	1,052,782	(5,259,874)	(3,305,883)	(5,561,571)
		2022/2023	2022/2023	2022/2023	2022/2023	2022/2023
	Operations By Program	Budget	Budget	Budget	YTD Budget	Actual
	General Purpose funding	(7,217,459)	(60,495)	(7,277,954)	(6,699,422)	(6,745,285)
	Governance	(33,029)	0	(33,029)	(10,990)	(30,560)
	Law, Order & Public Safety	(1,737,631)	1,146,785	(590,846)	(187,239)	(163,756)
	Health	(151,329)	0	(151,329)	(50,427)	(41,159)
	Education & Welfare	(1,715,358)	0	(1,715,358)	(93,945)	(170,094)
	Housing	0	0	0	0	0
	Community Amenities Recreation & Culture	(878,063)	0	(878,063)	(800,614)	(817,803)
		(6,098,635)	0	(6,098,635)	(116,410)	(101,042)
	Transport Economic Services	(4,535,915) (207,620)	0	(4,535,915) (207,620)	(982,364) (69,170)	(807,060) (66,092)
	Other Property & Services	(176,427)	0	(176,427)	(58,794)	(93,304)
	Total Income	(22,751,467)	1,086,290	(21,665,177)	(9,069,375)	(9,036,155)
		(,: -:,:-:)	-,,	(=-,,)	(-,,)	(=,===,===)
	General Purpose funding	240,156	0	240,156	80,307	69,563
	Governance	1,176,304	(33,508)	1,142,796	410,992	399,199
	Law, Order & Public Safety	1,467,993	0	1,467,993	527,196	294,381
	Health	264,558	0	264,558	91,026	72,578
	Education & Welfare	920,484	0	920,484	326,771	173,100
	Housing	0	0	0	0	0
	Community Amenities	2,152,807	0	2,152,807	722,061	510,420
	Recreation & Culture	4,374,723	0	4,374,723	1,494,921	905,922
	Transport	5,097,166	0	5,097,166	1,765,886	733,796
	Economic Services	568,195	0	568,195	192,997	183,000
	Other Property & Services	176,427	0	176,427	151,335	132,625
	Total Expenditure	16,438,811	(33,508)	16,405,303	5,763,492	3,474,584
	_					
	Operating (Surplus)/Deficit	(6,312,656)	1,052,782	(5,259,874)	(3,305,883)	(5,561,571)

SHI	RE OF	DONNYBROOK BALINGUP	Capital Exper	penditure b	y Program		31/10/2022
COA	JOB	Description Shire of Donnybrook Balingup	2022/2023 Original Budget	2022/2023 Budget Amendments	2022/2023 Current Budget	2022/2023 YTD Budget	2022/2023 YTD Actual
Gove	rnance						
0564		BUILDINGS - ADMIN	158,120	0	158,120	52,700	84,220
	B108	SHIRE ADMINISTRATION CENTRE INTERNAL RENEWAL - (BENTLEY ST)	150,000	0	150,000	49,995	84,050
	B129	ADMINISTRATION CENTRE EXTERIOR IMPROVEMENTS - (BENTLEY ST)	8,120	0	8,120	2,705	0
	B356	ADMINISTRATION CENTRE - SW HWY BUILDING RENEWAL	0	0	0	0	170
	New	COUNCIL CHAMBER CAR PARK SEALING - (BENTLEY ST)	0	0	0	0	0
0584		FURNITURE AND EQUIPMENT	114,811	33,508	148,319	49,429	27,207
	FE001	LIVE STREAMING & IT UPGRADES - COUNCIL CHAMBER	20,000	(4,301)	15,699	5,232	15,699
	FE002	REPLACE PHOTOCOPIERS X 3	19,000	(7,492)	11,508	3,836	11,508
	FE003	A1 PLAN PRINTER COPIER	7,000	0	7,000	2,332	0
	FE004	REPLACEMENT OF SERVER INFRASTRUCTURE	22,000	45,301	67,301	22,432	0
	FE005	OFFSITE CLOUD BASED BACK	15,000	0	15,000	4,998	0
	FE006	TELEPHONY SYSTEM	20,000	0	20,000	6,666	0
	FE007	IT CABILING ADMINISTRATION OFFICE	11,811	0	11,811	3,933	0
0587		ADMINISTRATION CENTRE - DONNYBROOK - UPGRADE / EXTENSIONS - FEASIBILTY / DILIGENCE	75,938	0	75,938	25,308	0
		Subtotal	348,869	33,508	382,377	127,437	111,428
Law	Ordor & D	ublic Safety					
0384	Order & I	BUSH FIRE BUILDINGS - CAP WORKS	1,337,221	(1,337,221)	0	0	0
0001	B326	ARGYLE/IRISHTOWN BFB - BUILDING	1,337,221	(1,337,221)	0	0	0
0884		PURCHASE PLANT VEHICLE	51,638	0	51,638	51,638	63,343
		Subtotal	1,388,859	(1,337,221)	51,638	51,638	63,343
Healt	h and Prev	ventative Services					
1624		BUILDINGS - DENTAL	15,000	0	15,000	4,998	0
	B168	DENTAL SURGERY RENEW CABINETS AND CRACK REPAIRS 116A SOUTH WESTERN HWY	15,000	0	15,000	4,998	0
		Subtotal	15,000	0	15,000	4,998	0
ı							

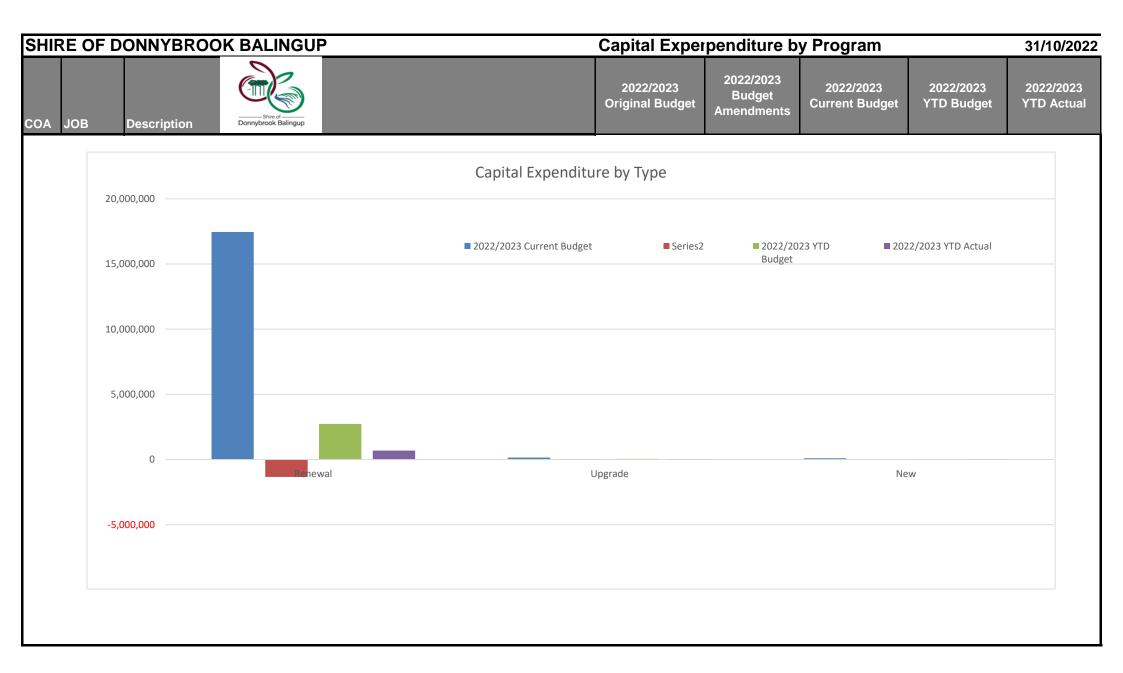
SHIRE OF	DONNYBROOK BALINGUP	Capital Exper	penditure b	y Program		31/10/2022
COA JOB	Description Description	2022/2023 Original Budget	2022/2023 Budget Amendments	2022/2023 Current Budget	2022/2023 YTD Budget	2022/2023 YTD Actual
Education & W	/elfare	-			•	
3304	SOCIAL HOUSING ECONOMIC RECOVERY PACKAGE (SHERP) GRANTS PROGRAM WORKSTREAM 2 - REFURBISHMENTS	1,653,674	0	1,653,674	413,420	15,66
B358	MINN COTTS 5-8 - SHERP FUNDING	243,700	0	243,700	60,925	
B360	LANG VILLAS 1-3 - SHERP FUNDING	169,770	0	169,770	42,443	(
B357	MINN COTTS 1-4 - SHERP FUNDING	243,700	0	243,700	60,925	
B361	LANG VILLS 4-6 - SHERP FUNDING	242,843	0	242,843	60,711	(
B359	MINN COTTS 9-12 - SHERP FUNDING	243,700	0	243,700	60,925	
B363	MINN COTTS - CARPORTS & COMMON AREAS - SHERP FUNDING	119,930	0	119,930	29,983	14,14
B362	LANG VILLS 7-9 - SHERP FUNDING	169,770	0	169,770	42,443	
B364	WELL AGED - REMOVALIST COSTS - SHERP FUNDING (RESERVE FUNDED)	220,261	0	220,261	55,065	1,520
1644	COMMUNITY CENTRE & INFANT HEALTH CLINIC - DONNYBROOK BUILDING RENEWAL	66,554	0	66,554	16,638	(
	Subtotal	1,720,227	0	1,720,227	430,058	15,66 1
Community Ar	nenities					
0964	CEMETERIES - INFRASTRUCTURE	22,594	0	22,594	7,530	(
C1221	DONNYBROOK CEMETERY - METAL/TIMBER PARK SEATING WITH CONCRETE BASE	7,594	0	7,594	2,532	(
R085	DBK CEMETERY INFRASTRUCTURE	15,000	0	15,000	4,998	
965	PUBLIC TOILETS - ASSET MANAGEMENT PLAN	53,469	0	53,469	17,817	1,23
B152	PUBLIC TOILETS - VIN FARLEY PARK	30,375	0	30,375	10,123	(
B1521	PUBLIC TOILETS - DBK HALL EXTERNAL REFURB/REPAIR	7,594	0	7,594	2,529	(
B157	PUBLIC TOILETS - APEX PARK	0	0	0	0	1,23
B160	PUBLIC TOILETS - BALINGUP OVAL	10,000	0	10,000	3,333	
B303	PUBLIC TOILETS - DBK CEMETERY (REPAINT)	5,500	0	5,500	1,832	(
	Subtotal	76,063	0	76,063	25,347	1,235

SHIF	RE OF	DONNYBROOK BALINGUP	Capital Exper	penditure b	y Program		31/10/2022
COA	JOB	Description Donnybrook Balingup	2022/2023 Original Budget	2022/2023 Budget Amendments	2022/2023 Current Budget	2022/2023 YTD Budget	2022/2023 YTD Actual
Recre	eation & C	Culture					
0284		BALINGUP RECREATION CENTRE	7,301	0	7,301	2,432	0
	B082	BALINGUP RECREATION CENTRE BUILDING	7,301	0	7,301	2,432	0
1254		COMMUNITY RESOURCE CENTRE - BUILDINGS	21,068	0	21,068	7,019	15,583
	B318	COMMUNITY RESOURCE CENTRE - BATHROOM REFIT	21,068	0	21,068	7,019	15,583
1264		PREVIOUS EGAN PARK SPORTING COMPLEX	0	0	0	0	0
	B320	PREVIOUS EGAN PARK SPORTING COMPLEX	0	0	0	0	0
1274		STATION SQUARE	2,305	0	2,305	768	9,199
	B323	STATION SQUARE - BINS, SHADE STRUCTURE ETC	2,305	0	2,305	768	6,765
2574		DBK HALL - BUILDINGS	0	0	0	0	0
7294		BUILDINGS - DBK RECREATION CENTRE	78,390	0	78,390	26,124	5,960
	B078	DONNYBROOK RECREATION CENTRE BUILDINGS	78,390	0	78,390	26,124	5,960
	B325	DBK REC CENTRE - GYM UPGRADES	0	0	0	0	0
8904		REC CENTRE CAPITAL FURN & EQUIPMENT	5,030	0	5,030	1,673	8,453
0714		INFRASTRUCTURE OTHER - BALINGUP BOWLING CLUB	4,725	0	4,725	1,573	0
	R139	PUBLIC DRINKING FOUNTAIN, BALINGUP	4,725	0	4,725	1,573	0
1184		OTHER INFRASTRUCTURE DONNYBROOK	64,826	0	64,826	21,603	14,256
	R099	STREET LIGHTS DONNYBROOK CARPARKS AND SW HWY	10,000	0	10,000	3,333	0
	R131	DONNYBROOK ARBORETUM - RENEWAL	33,946	0	33,946	11,312	8,996
	R157	VC MITCHELL PARK - RETIC CONNECTION & REPLACE FOUNTAIN	10,880	0	10,880	3,625	5,260
	R159	UPLIGHTING OF DBK ENTRY STATEMENTS	10,000	0	10,000	3,333	0
1214		OTHER INFRASTRUCTURE BALINGUP	11,836	0	11,836	3,942	0
	R158	BALINGUP AVENUE OF HONOUR	11,836	0	11,836	3,942	0
1284		VC MITCHELL - HOCKEY TRAINING FACILITY	3,961	0	3,961	1,317	0
2682		PARK EQUIPMENT	15,000	0	15,000	4,998	488
	R032	PLAYGROUND EQUIPMENT	15,000	0	15,000	4,998	0
8924		INFRASTRUCTURE OTHER - KIRUP	0	0	0	0	6,527
	R136	KIRUP MILL PARK UPGRADE	0	0	0	0	6,527
8944		INFRASTRUCTURE - VC MITCHELL PARK REDEVELOPMENT	9,000,000	0	9,000,000	0	8,302
	R144	VC MITCHELL - DESIGN & DEVELOPMENT	9,000,000	0	9,000,000	0	(28)
	R145	VC MITCHELL - PROJECT MANAGEMENT	0	0	0	0	8,331

SHIF	RE OF I	DONNYBROOK BALINGUP	Capital Exper	penditure by	y Program		31/10/2022
COA	JOB	Description Shire of Donnybrook Balingup	2022/2023 Original Budget	2022/2023 Budget Amendments	2022/2023 Current Budget	2022/2023 YTD Budget	2022/2023 YTD Actual
8014		BUILDINGS EGAN PARK	12,286	0	12,286	4,087	0
	B0001	EGAN PARK - TRANSIT PARK SHELTER REPAINT	516	0	516	172	C
	B0002	EGAN PARK - SHELTER SHED REPAINT TIMBERWORK / VARNISH BENCHES	2,076	0	2,076	689	(
	B0003	EGAN PARK - CRICKET PAVILION REPAINT VERANDAH POSTS & BEAMS	2,100	0	2,100	697	C
	B0004	EGAN PARK - PUMP TRACK CLUBROOMS REPAINT - INTERNAL	7,594	0	7,594	2,529	C
0734		BUILDINGS - KIRUP REC REATION PRECINCT	22,357	0	22,357	7,450	C
	B0981	KIRUP RECREATION CHANGEROOMS - BUILDING RENEWAL WORKS	22,357	0	22,357	7,450	C
2576		PUBLIC HALL- BROOKHAMPTON (CAPEX)	50,000	0	50,000	16,668	(
8224		PARKS AND GARDENS INFRASTRUCTURE BALINGUP, KIRUP AND MULLALYUP	19,744	0	19,744	6,573	(
	R0881	BALINGUP SKATE PARK - TIMBER PICNIC TABLE BENCH	2,936	0	2,936	976	(
	R0882	MILL PARK - TWIN SWING SET	3,139	0	3,139	1,044	(
	R0883	MEMORIAL PARK & VILLAGE GREEN - BALINGUP - TIMBER PICNIC TABLE BENCH WITH CONCRETE SLAB	13,669	0	13,669	4,553	(
1954		DONNYBROOK TOWNSITE (GENERAL) - BIN SURROUNDS	14,681	0	14,681	4,890	(
1114		BALINGUP TOWN HALL CULTURAL AND COMMUNITY CENTRE	28,350	0	28,350	9,452	(
8024		INFRASTRUCTURE EGAN PARK	82,000	0	82,000	27,328	(
	10001	EGAN PARK - SKATEPARK - REPAINTING	32,000	0	32,000	10,663	(
	10002	EGAN PARK - PUMP TRACK LIGHTING UPGRADE	50,000	0	50,000	16,665	(
		Subtotal	9,443,859	0	9,443,859	147,897	68,766
Γransι	port						
3200		BRIDGEWORKS - EXT. FUNDED	1,932,686	0	1,932,686	644,161	(
	3275	BRIDGE #3275 UPPER CAPEL ROAD - REPAIRS	1,800,686	0	1,800,686	600,168	(
	3625	BRIDGE #3625 CHARLIE CREEK ROAD	132,000	0	132,000	43,993	(
3240		FOOTPATHS	221,590	0	221,590	73,851	132,644
	C2223	RAMSAY TCE TO SW HWY	6,590	0	6,590	2,193	(
	C2224	BALINGUP PATHS & TOWNSCAPE (LRCI)	130,000	0	130,000	43,329	132,644
	C2225	SOUTHAMPTON ROAD - BALINGUP PATH UPGRADE	85,000	0	85,000	28,329	(

SHIF	RE OF D	OONNYBROOK BALINGUP	Capital Expe	penditure b	y Program		31/10/2022
COA	JOB	Description Donnybrook Balingup	2022/2023 Original Budget	2022/2023 Budget Amendments	2022/2023 Current Budget	2022/2023 YTD Budget	2022/2023 YTD Actual
3210		ROADWORKS GENERAL	494,709	0	494,709	164,874	21,606
	C2201	RYALL RD SURVEYS & DESIGN ONLY	21,543	0	21,543	7,178	0
	C2202	NEWLANDS RD	67,981	0	67,981	22,655	0
	C2203	LOWDEN GRIMWADE RD	125,000	0	125,000	41,661	6,637
	C2204	YABBERUP ROAD	120,000	0	120,000	39,996	0
	C2205	JAYES ROAD	100,154	0	100,154	33,378	0
	C2206	TOWNSITES KERBING AND PATH RENEWALS	20,000	0	20,000	6,666	4,335
	C2207	PRELIMINARY SURVEYS & DESIGNS	20,000	0	20,000	6,666	0
	C2208	SUNDRY CONSTRUCTION	20,030	0	20,030	6,674	0
3260		REGIONAL ROAD GROUP	990,000	0	990,000	329,967	6,751
	C2108	UPPER CAPEL RD	0	0	0	0	0
	C2109	SOUTHAMPTON RD	0	0	0	0	0
	C2209	UPPER CAPEL ROAD	390,000	0	390,000	129,987	5,029
	C2210	SOUTHAMPTON ROAD	240,000	0	240,000	79,992	1,721
	C2211	COLLINS STREET	360,000	0	360,000	119,988	0
3300		ROADS TO RECOVERY FEDERAL FUNDING PROGRAM	373,007	0	373,007	124,318	84,339
	C1923	ATHERTON RD	0	0	0	0	135
	C2113	MILO RD	0	0	0	0	0
	C2117	UPPER CAPEL TD	0	0	0	0	0
	C2118	KIRUP GRIMWADE RD	0	0	0	0	0
	C2212	HUNTER ST, DBK UPGRADE STAGE 2	30,000	0	30,000	9,999	44,572
	C2213	MILO RD	33,007	0	33,007	10,999	3,091
	C2214	STEERE ST, DBK UPGRADE STAGE 2	30,000	0	30,000	9,999	33,460
	C2215	LITTLE RD	70,000	0	70,000	23,331	0
	C2216	DRAINAGE UPGRADES - BRIDGE ST AREA	150,000	0	150,000	49,995	0
	C2217	IRISHTOWN RD	25,000	0	25,000	8,331	0
	C2218	SOUTHAMPTON RD	35,000	0	35,000	11,664	3,080
3330		BLACKSPOT FUNDED ROAD WORKS	627,550	0	627,550	209,155	8,087
	C2112	SANDHILLS RD	0	0	0	0	0
	C2219	JAYES RD	258,385	0	258,385	86,118	0
	C2220	SANDHILLS RD	13,201	0	13,201	4,397	3,512
	C2221	CUNDINUP KIRUP RD - STAGE 1	355,964	0	355,964	118,640	4,575
3340		COMMODITY ROUTE FUNDING	412,500	0	412,500	137,485	9,425
	C2123	GRIMWADE GREENBUSHES RD	0	0	0	0	0
	C2222	GRIMWADE GREENBUSHES RD	412,500	0	412,500	137,485	9,425
3554		PURCHASE PLANT & EQUIPMNT	756,072	0	756,072	251,996	177,730

SHIF	RE OF D	ONNYBROOK BALINGUP	Capital Exper	penditure by	y Program		31/10/2022
COA	JOB	Description Donnybrook Balingup	2022/2023 Original Budget	2022/2023 Budget Amendments	2022/2023 Current Budget	2022/2023 YTD Budget	2022/2023 YTD Actual
6880		DEPOT CAPITAL (BUILDINGS)	58,863	0	58,863	19,615	0
	C723	DEPOT - BALINGUP REPAINT	3,550	0	3,550	1,181	0
	C7231	DEPOT - DONNYBROOK ELECTRICAL & LIGHTING UPGRADE	25,313	0	25,313	8,435	0
	C7232	DEPOT - VICTORY LANE RENEWAL	30,000	0	30,000	9,999	0
		Subtotal	5,866,976	0	5,866,976	1,955,422	440,580
	mic Servic						
4195		VARIOUS BUILDINGS	8,350	0	8,350	2,781	0
	B147	COMMERCIAL PREMISES (BENDIGO BANK)	8,350	0	8,350	2,781	0
0294		TRANSIT PARK DONNYBROOK - CONSTRUCTION	31,418	0	31,418	10,467	0
	B092	ABLUTIONS - BALINGUP TRANSIT PARK	15,188	0	15,188	5,061	0
	B0921	ABLUTIONS - EGAN PARK TRANSIT PARK	16,230	0	16,230	5,406	0
		Subtotal	39,768	0	39,768	13,248	0
	Property						
4214		PLANT PURCHASES	91,631	0	91,631	50,625	50,330
		Subtotal	91,631	0	91,631	50,625	50,330
		Grand Totals Capital	18,991,251	-1,303,713	17,687,538	2,806,670	751,343
		Type Classification	2022/2023 Original Budget	Budget Amendments	2022/2023 Current Budget	2022/2023 YTD Budget	2022/2023 YTD Actual
		Renewal	18,792,444	-1,337,221	17,455,223	2,729,255	692,229
		Upgrade	117,116	33,508	150,624	50,197	36,406
		opg.aac					
		New	96,692 19,006,251	-1,303,713	96,692	32,216	22,708 751,343



HIRE OF	DONNYBROOK BAL	INGUP			Capital Exper	penditure b	y Program		31/10/2022
OA JOB	Description Shire	Description Shire of Donnybrook Balingup			2022/2023 Original Budget	2022/2023 Budget Amendments	2022/2023 Current Budget	2022/2023 YTD Budget	2022/2023 YTD Actual
-	•	Asset Classes			2022/2023 Original Budget	Budget Amendments	2022/2023 Current Budget	2022/2023 YTD Budget	2022/2023 YTD Actual
	Infrastructure - Roads				2,897,766	0	2,897,766	965,799	130,207
	Infrastructure - Bridges				1,932,686	0	1,932,686	644,161	(
	Infrastructure - Footpaths				221,590	0	221,590	73,851	132,644
	Infrastructure - Other				239,367	0	239,367	79,754	•
	Plant And Equipment				899,341	0	899,341	354,259	•
	Furniture And Equipment				119,841	33,508	153,349	51,102	35,660
	Land				0	0	0	0	
	Buildings				12,680,662	-1,337,221	11,343,441	637,744	
					18,991,251	-1,303,713	17,687,538	2,806,670	751,343
			Capital	Expenditu	re by Type				
14,00	00,000								
12,00	00,000	2022/2023 Original Budget	■ Series2	= Corios2	■ 2022/2023 YTD	■ 2022/2023	VTD Actual		
		ZUZZZZZZZZZZZZZZZZZZZZZZZZZZZZZZZZZZZZ	Series/	Series3	ZUZZ/ZUZ3 YTD	= 2022/2023	Y LD ACTUBL		

8,000,000

6,000,000

4,000,000

2,000,000

-2,000,000

-4,000,000

Infrastructure - Roads Infrastructure - Bridges Infrastructure - Footpaths Infrastructure - Other Plant And Equipment Furniture And Equipment

Buildings

Land

APPENDIX III 2021/2022 Budget Detailed Plant Replacement Program



SHIRE OF DONNYBROOK BALINGUP

Plant Replacement Program - YTD Actual 2022/2023 31/10/2022

Donnybrook Balingup	Acquisitions							
Plant Description/Program		Purchase	Sale Trade Price	Net	Fair Value	Depreciation	Written	(Profit) or Loss
Flant Description/Program	Туре	Price	\$	Changeover	Valuation	\$	Down Value	\$
Law Order and Public Safety								
Ranger Vehicle replacement - DB92	Existing	63,343	21,909	41,434			0	(21,909)
	Sub Total	63,343	21,909	41,434	0	0	0	(21,909)
Transport								
Replace Plant Trailer - DB6232	Replacement	0	0	0	0	0	0	0
Replace Plant Trailer - DB6066	Replacement	0	0	0	0	0	0	0
Replace Vibrating Roller - DB2114	Replacement	147,288	40,500	106,788	50,000	35,000	15,000	(25,500)
Replace Ute - DB419 (P&G)	Replacement	30,441	16,364	14,077	22,905	11,405	11,500	(4,864)
Replace Ride on Mower - DB193 (Dbk)	Replacement	0	0	0	0	0	0	0
Plant # P6008 - DB 6008 - Trailer	Replacement	0	0	0	0	0	0	0
Plant # P5830 - DB 5830 - Car Trailer	Replacement	0	0	0	0	0	0	0
Plant # New 2 - New - Ute - Construction / P&G	New	0	0	0	0	0	0	0
Plant # P4647B - DB 4647 - Parks & Gardens (Dbk)	Replacement	0	0	0	0	0	0	0
Plant # P606B - DB 606 - Balingup	Replacement	0	0	0	0	0	0	0
Plant # P754B - DB 754 - Backhoe	Replacement	0	0	0	0	0	0	0
Plant # P4050B - DB 4050 - Prime Mover	Replacement	0	0	0	0	0	0	0
	Sub Total	177,729	56,864	120,865	72,905	46,405	26,500	(30,364)
Public Works Overheads								
Plant # P2222G - DB 2222	Replacement	0	0	0	0	0	0	0
Plant # P8250 - DB 8250	Replacement	50,330	39,091	11,239	0	0	0	(39,091)
	Sub Total	50,330	39,091	11,239	0	0	0	(39,091)
	=							-
	Grand Totals	291.402	117,864	173,538	72.905	46.405	26.500	(91,364)

Note:

Profit & Loss calculations are yet to be applied as the Asset Register has not been rolled to the 2022/23 Financial Year pending Final Audit of the 2022/23 Year.

Funding

runung		
Proceeds From Sale		(117,864)
Reserves		0
Funding Required from Municipal Budget		(173,538)
		(291,402)
	Profit on Sale of Assets	(91,364)
	Loss on Sale of Assets	0
	Net Profit on Sale of Assets	(91,364)

APPENDIX III 2021/2022 Budget Detailed Plant Replacement Program



SHIRE OF DONNYBROOK BALINGUP

Plant Replacement Program - Draft Budget 2022/2023

Donnybrook Balingup	Acquisitions							
Plant Description/Program		Purchase	Sale Trade Price	Net	Fair Value	Depreciation	Written	(Profit) or Loss
Plant Description/Program	Туре	Price	\$	Changeover	Valuation	\$	Down Value	\$
Law Order and Public Safety								
Ranger Vehicle replacement	Replacement	51,638	16,200	35,438	40,423	22,867	17,557	1,357
	Sub Total	51,638	16,200	35,438	40,423	22,867	17,557	1,357
Transport	_							
Replace Plant Trailer - DB6232	Replacement	9,973	0	9,973	0	0	0	0
Replace Plant Trailer - DB6066	Replacement	3,113	506	2,607	0	0	0	(506)
Replace Vibrating Roller - DB2114	Replacement	156,938	21,020	135,918	50,000	35,838	14,162	(6,858)
Replace Ute - DB419 (P&G)	Replacement	27,337	13,669	13,668	22,905	11,951	10,955	(2,715)
Replace Ride on Mower - DB193 (Dbk)	Replacement	47,588	10,125	37,463	30,051	19,869	10,182	57
Plant # P6008 - DB 6008 - Trailer	Replacement	3,139	506	2,633	0	0	0	(506)
Plant # P5830 - DB 5830 - Car Trailer	Replacement	3,240	0	3,240	0	0	0	0
Plant # New 2 - New - Ute - Construction / P&G	New	26,244	0	26,244	0	0	0	0
Plant # P4647B - DB 4647 - Parks & Gardens (Dbk)	Replacement	27,679	13,839	13,840	24,599	12,236	12,363	(1,476)
Plant # P606B - DB 606 - Ride on Mower 60" - Balingup	Replacement	47,588	10,125	37,463	46,717	8,050	38,667	28,542
Plant # P754B - DB 754 - Backhoe	Replacement	190,000	51,257	138,743	113,500	73,261	40,239	(11,018)
Plant # P4050B - DB 4050 - Prime Mover	Replacement	213,233	82,013	131,220	170,000	98,164	71,836	(10,177)
	Sub Total	756,072	203,060	553,012	457,772	259,369	198,403	(4,657)
Public Works Overheads	-	ı			I			
Plant # P2222G - DB 2222 - Manager Works & Services	Replacement	41,006	33,000	8,006	41,167	18,219	22,949	(10,051)
Plant # P8250 - DB 8250 - Executive Manager								
Operations	Replacement	50,625	35,000	15,625	40,774	19,999	20,775	(14,225)
	Sub Total	91,631	68,000	23,631	81,942	38,218	43,724	(24,276)
	Grand Totals	899,341	287,260	612,081	580,138	320,454	259,684	(27,576)

Funding

Proceeds From Sale	(287,260)
Reserves	(612,081)
Funding Required from Municipal Budget	0
	(899,341)

Profit on Sale of Assets	(57,532)
Loss on Sale of Assets	29,955
Net Profit on Sale of Assets	(27,576)



SHIRE OF DONNYBROOK BALINGUP

STATEMENT OF INVESTMENTS

31/10/2022

BANK	ТҮРЕ	AMOUNT	RATE	DAYS	FROM	MATURING	ESTIMATED INTEREST
MUNICIPAL FUND							
32186/353029w	At Call - WA Treasury Corp	14,623.01	2.55%	30	31/10/2022	30/11/2022	30.65
Bendigo 4157333	Investments	3,000,000.00	3.00%	63	10/10/2022	12/12/2022	15,534.25
NAB 26-857-1680	Investments	1,500,000.00	2.00%	31	12/10/2022	12/11/2022	2,547.95
		4,514,623.01				_	18,112.84
TRUST FUND		0.00	0.00%	0		_	0.00
DECEDATE FLIND		0.00				=	0.00
RESERVE FUND NAB 26-909-4310	Term Deposit	2,700,000.00	2.00%	31	10/10/2022	10/11/2022	4,586.30
Bendigo 3791918	Term Deposit	2,565,323.62	3.40%	92	17/10/2022	17/01/2023	21,984.47
De.iaigo 3731310	reim seposit	5,265,323.62	3.4070	32	17, 10, 2022	=	26,570.77



	Donnybrook Balingup Cash Backed Reserves	Opening Balance	2022/2023 Orginal Budget	2022/2023 Budget	2022/2023 Current Budget	2022/2023 YTD Budget	2022/2023 YTD Actual
9704	RESERVE - WASTE MANAGEMENT	\$1,300,132	\$1,300,132	Amendments \$0	\$1,300,132	\$1,300,132	\$1,300,132
4721	Transfer from Waste Management Reserve	\$0	\$55,000	\$ 0	-\$55,000	\$0	\$0
4720	Transfer To Waste Management Reserve	\$0 \$1,300,132	\$0 \$1,355,132	\$0 \$0	\$0 \$1,245,132	\$0 \$1,300,132	\$0 \$1,300,132
		\$1,300,132	\$1,355,152	, 50	\$1,245,152	\$1,300,132	\$1,300,132
9703	RESERVE - EMPLOYEE ENTITLEMENTS	\$17,500	\$17,500	\$0	\$17,500	\$17,500	\$17,500
4731	Transfer from Employee Entitlements Reserve	\$0	\$0	\$0 \$0	\$0	\$0 \$0	\$0 \$0
4730	Transfer To Employee Entitlements Reserve	\$0 \$17,500	\$0 \$17,500	\$0 \$0	\$0 \$17,500	\$0 \$17,500	\$0 \$17,500
					· ,	<u> </u>	· · ·
9708	RESERVE - ARBUTHNOTT MEMORIAL	\$2,985	\$2,985	\$0	\$2,985	\$2,985	\$2,985
4781 4780	Transfer from Arbuthnott Reserve Transfer To Arbuthnott Memorial Scholarship	\$0 \$0	\$0 \$0	\$0 \$0	\$0 \$0	\$0 \$0	\$0 \$0
4780	Transfer to Arbutimott Memorial Scholarship	\$2,985	\$2 , 985	\$0 \$0	\$2,985	\$2 , 985	\$2,985
0700	DECEDITE CEDATECIC DI ANNUNIO CELIDIES	<u> </u>	¢20, 204	¢0	620.204	¢20, 204	¢20, 201
9709 4751	RESERVE - STRATEGIC PLANNING STUDIES Transfer From Strategic Planning Studies	\$39,301 \$0	\$39,301 \$25,000	\$0 \$0	\$39,301 -\$25,000	\$39,301 \$0	\$39,301 \$0
4750	Transfer To Strategic Planning Studies Reserve	\$0 \$0	\$23,000	\$0 \$0	\$0	\$0 \$0	\$0 \$0
	g g	\$39,301	\$64,301	\$0	\$14,301	\$39,301	\$39,301
9710	RESERVE - LAND DEVELOPMENT	\$350,271	\$350,271	\$0	\$350,271	\$350,271	\$350,271
4831	Transfer from Land Development Reserve	\$0	\$250,000	\$0	-\$250,000	\$0	\$0
4830	Transfer To Land Development Reserve Fund	\$0	\$0	\$0	\$0	\$0	\$0
		\$350,271	\$600,271	\$0	\$100,271	\$350,271	\$350,271
9711	RESERVE - VEHICLES	\$602,902	\$602,902	\$0	\$602,902	\$602,902	\$602,902
4761	Transfer from Vehicle Reserve	\$0	\$612,081	\$0	-\$612,081	\$0	\$0
4760	TRANSFER TO VEHICLE RESERVE	\$0	-\$310,000	\$0	\$310,000	\$0 6603.003	\$0 6603.003
		\$602,902	\$904,983	\$0	\$300,821	\$602,902	\$602,902
9713	RESERVE - ROADWORKS	\$560,684	\$560,684	\$0	\$560,684	\$560,684	\$560,684
4741	Transfer from Roadworks Reserve	\$0	\$271,054	\$0	-\$271,054	\$0	\$0
4740	Transfer To Roadworks Reserve	\$0 \$560,684	\$0 \$831,738	\$0 \$0	\$0 \$289,630	\$0 \$560,684	\$0 \$560,684
		\$300,084	3 031,/3δ	<u> </u>	پرومرد مارده	3300,084 ————————————————————————————————————	3300,004



	Obline al		2021/2022	Budget	2022/2023	2022/2023	2022/2023 YTD
	Cash Backed Reserves	Opening Balance	Orginal Budget		Current Budget	YTD Budget	Actual
9714	RESERVE - REVALUATION	\$33,300	\$33,300	\$0	\$33,300	\$33,300	\$33,300
4811	Transfer from Revaluation Reserve	\$0	\$73,000	\$0	-\$73,000	\$0	\$0
4810	Transfer To Revaluation Reserve	\$0	-\$40,000	\$0	\$40,000	\$0	\$0
.020		\$33,300	\$66,300	\$0	\$300	\$33,300	\$33,300
				<u> </u>	<u> </u>	· ,	<u>' '</u>
9715	RESERVE - CENTRAL BUSINESS DISTRICT	\$0	\$0	\$0	\$0	\$0	\$0
4821	Transfer from CBD Development Reserve	\$0	, \$0	, \$0	, \$0	, \$0	\$ 0
4820	Transfer To CBD Reserve	\$0	\$0	\$0	\$0	\$0	\$0
		\$0	\$0	\$0	\$0	\$0	\$0
9716	RESERVE - BUILDINGS	\$474,567	\$474,567	\$0	\$474,567	\$474,567	\$474,567
4791	Transfer from Buildings Reserve	\$0	\$835,976	-\$190,436	\$645,540	\$0	\$0
4790	Transfer To Buildings Reserve	\$0	-\$410,000	\$0	\$410,000	\$0	\$0
		\$474,567	\$900,543	-\$190,436	\$1,530,107	\$474,567	\$474,567
0747	DECEDITE ADDITE FUNDADIA	¢0	¢0	ćo	ćo	ćo	ćo
9717	RESERVE - APPLE FUNPARK	\$0	\$0	\$0	\$0	\$0	\$0
4841	Transfer from Apple Funpark Reserve	\$0 \$0	\$0	\$0	\$0	\$0 \$0	\$0
4840	Transfer To Apple Funpark Reserve	\$0 \$0	\$0 \$0	\$0 \$0	\$0 \$0	\$0 \$0	\$0 \$0
			, , , , , , , , , , , , , , , , , , , 	, , , , , , , , , , , , , , , , , , , 	, , , , , , , , , , , , , , , , , , , 	, , , , , , , , , , , , , , , , , , , 	, , , , , , , , , , , , , , , , , , ,
9718	RESERVE - INFORMATION TECHNOLOGY	\$128,734	\$128,734	\$0	\$128,734	\$128,734	\$128,734
4801	Transfer from Information Technology Reserve	\$0	\$93,000	\$0	-\$93,000	\$0	\$0
4800	Transfer To Information Technology Reserve	\$0	-\$10,000	, \$0	\$10,000	\$0	\$0
	3 ,	\$128,734	\$211,734	\$0		\$128,734	\$128,734
9739	RESERVE COUNCIL ELECTIONS	\$13,650	\$13,650	\$0	\$13,650	\$13,650	\$13,650
7131	Transfer from Council Elections Reserve	\$0	\$0	\$0	\$0	\$0	\$0
7130	Transfer To Council Elections Reserve	\$0	\$0	\$0	\$0	\$0	\$0
		\$13,650	\$13,650	\$0	\$13,650	\$13,650	\$13,650
0721	RESERVE - PARKS & RESERVES	¢265 554	¢265 554	ćo	¢265 554	¢265 554	¢265 554
9721 4871	Transfer from Parks & Reserves Reserve	\$365,551	\$365,551	\$0 \$0	\$365,551	\$365,551	\$365,551
4871 4870	TRANSFER TO PARKS & RESERVES RESERVE	\$0 \$0	\$109,489	\$0 \$0	-\$109,489	\$0 \$0	\$0 \$0
4870	INAINSPER TO PARKS & RESERVES RESERVE	\$365,551	\$0 \$475,040	\$0 \$0	\$0 \$256,062	\$365,551	\$0 \$365,551
		7303,331	7773,040	ال	7230,002	7303,331	7303,331



	Obice of		2021/2022	Budget	2022/2023	2022/2023	2022/2023 YTD
	Cash Backed Reserves	Opening Balance	Orginal Budget		Current Budget	YTD Budget	Actual
9723	RESERVE - CARRIED FORWARD PROJECTS	\$55,451	\$55,451	\$0	\$55,451	\$55,451	\$55,451
4671	Transfer from Carried Forward Projects	\$0	\$0	\$0	\$0	\$0	\$0
4670	ANSFER TO CARRIED FORWARD PROJECTS RESER	\$0	\$0	\$0	\$0	\$0	\$0
		\$55,451	\$55, 4 51	\$0	\$55,451	\$55,451	\$55,451
9707	RESERVE - COVID 19	\$95,058	\$95,058	\$0	\$95,058	\$95,058	\$95,058
7111	Transfer from Covid 19 Reserve	\$0	\$95,059	\$0	-\$95,058	\$95,059	-\$95,058
7110	Transfer To Covid 19 Reserve	\$0	\$0	\$0	\$0	\$0	\$0
		\$95,058	\$190,117	\$0	\$0	\$190,117	\$0
9727	RESERVE - PRESTON VILLAGE DEFERRED	\$201,370	\$201,370	\$0	\$201,370	\$201,370	\$201,370
7221	Transfer Fom Preston Village Deferred Reserve	\$0	\$0	\$0	\$0	\$0	\$0
7220	Transfer To Preston Village Deferred Reserve	\$0	\$0	\$0		\$0	\$12,034
		\$201,370	\$201,370	\$0		\$201,370	\$213,404
			1				
9728	RESERVE - PRESTON VILLAGE RESERVE FUND	\$60,610	\$60,610	\$0	\$60,610	\$60,610	\$60,610
7231	Transfer From Preston Village Reserve	\$0	\$40,065	\$0	-\$40,065	\$0	\$0
7230	Transfer To Preston Village Reserve	\$0	\$0	\$0		\$0	\$27,409
		\$60,610	\$100,675	\$0	\$20,545	\$60,610	\$88,019
9729	RESERVE - MINNINUP COTTAGES 1-4 SURPLUS	\$63,579	\$63,579	\$0	\$63,579	\$63,579	\$63,579
7241	Transfer From Minninup Cottages 1-4 Reserve	\$0	\$8,550	\$0	-\$8,550	\$0	\$0
7240	Transfer To Minninup Cottages 1-4 Reserve	\$0	\$0	\$0		\$0	\$0
		\$63,579	\$72,129	\$0	\$55,029	\$63,579	\$63,579
0700	DECEDIAL MAINIMINE COTTA CEC E O CURRILIC	602.420	402.420	40	don 400	602.420	602.420
9730	RESERVE - MINNINUP COTTAGES 5-8 SURPLUS	\$93,130	\$93,130	\$0	\$93,130	\$93,130	\$93,130
7141	Transfer from Minninup Cottages 5-8 Surplus	\$0	\$9,853	\$0	-\$9,853	\$0	\$0
7140	Transfer To Minn Cotts 5-8 Surplus Reserve	\$0	\$0 6103 083	\$0 \$0	\$0	\$0 603.130	\$0 603.130
		\$93,130	\$102,983	ŞU	\$83,277	\$93,130	\$93,130
9731	RESERVE - MINNINUP COTTAGES 9-12	\$256,138	\$256,138	\$0	\$256,138	\$256,138	\$256,138
7161	Transfer from Minninup Cottages 9-12 Surplus	\$0	\$73,807	\$0	-\$73,807	\$0	\$0
7160	Transfer To Minn Cotts 9-12 Surplus Reserve	, \$0	\$0	, \$0		\$0	\$ 0
	•	\$256,138	\$329,945	\$0		\$256,138	\$256,138



9733 7181 7180	Cash Backed Reserves RESERVE - LANGLEY VILLAS 1-6 SURPLUS Transfer from Langley Villas 1-6 Surplus Transfer To Langley Villas U1-6 Surplus Reserve RESERVE - LANGLEY VILLAS 7-9 SURPLUS	\$351,028 \$0 \$0 \$351,028	2021/2022 Orginal Budget \$351,028 \$78,121 \$0 \$429,149	Budget Amendments \$0 \$0 \$0 \$0	-\$78,121 \$0	2022/2023 YTD Budget \$351,028 \$0 \$0 \$351,028	2022/2023 YTD Actual \$351,028 \$0 \$0 \$351,028 \$221,724
7201 7200	Transfer from Langley Villas 7-9 Surplus Transfer To Langley Villas U7-9 Surplus Reserve	\$0 \$0 \$0 \$221,724	\$49,930 \$0 \$271,654	\$0 \$0 \$0	-\$49,930 \$0	\$0 \$0 \$0 \$221,724	\$0 \$0
9735 7151 7150	RESERVE - MINNINUP COTTAGES 5-8 LONG TERM MAINTENANCE Transfer from Minninup Cottages 5-8 LT Transfer To Minn Cotts 5-8 Lt Maintenance	\$7,669 \$0 \$0 \$7,669	\$7,669 \$0 - <mark>\$2,000</mark> \$ 5,669	\$0 \$0 \$0 \$0	\$0 \$2,000	\$7,669 \$0 \$0 \$7,669	\$7,669 \$0 \$0 \$7,669
9736 7171 7170	RESERVE - MINNINUP COTTAGES 9-12 LONG Transfer from Minninup Cottages 9-12 LT Transfer To Minn Cotts 9-12 Lt Maintenance	\$6,628 \$0 \$0 \$6,628	\$6,628 \$0 -\$2,000 \$4,628	\$0 \$0 \$0 \$0	\$0 \$2,000	\$6,628 \$0 \$0 \$6,628	\$6,628 \$0 \$0 \$6,628
9737 7191 7190	RESERVE - LANGLEY VILLAS 1-6 LONG TERM Transfer from Langley Villas 1-6 LT Transfer To Langley Villas U1-6 Lt Maintenance	\$13,823 \$0 \$0 \$13,823	\$13,823 \$0 -\$3,600 \$10,223	\$0 \$0 \$0 \$0	\$0 \$3,600	\$13,823 \$0 \$0 \$13,823	\$13,823 \$0 \$0 \$13,823
9738 7211 7210	RESERVE - LANGLEY VILLAS 7-9 LONG TERM Transfer from Langley Villas 7-9 LT Transfer To Langley Villas U7-9 Lt Maintenance	\$3,600 \$0 \$0 \$3,600	\$3,600 \$0 -\$1,800 \$1,800	\$0 \$0 \$0 \$0	\$0 \$1,800	\$3,600 \$0 \$0 \$3,600	\$3,600 \$0 \$0 \$3,600
	Grand Totals	\$5,118,011	\$7,219,966	-\$190,436	\$4,900,313	\$5,213,070	\$5,263,766



Transfers To/From Municipal Fund

Total Transfers To Reserve	\$0	-\$779,400	\$0	\$779,400	\$0	\$39,443
Total Transfers From Reserve	\$0	\$2,679,985	-\$190,436	-\$1,198,468	\$95,059	-\$95,058

Reserve Name	Reserve Purpose
Waste Management Reserve	To receive funds collected from the Shire's Waste Management levy for the purpose of providing waste management facilities.
Bushfire Control & Management Reserve	To receive funds collected from the Shire's Fire Protection Levy for the purpose of providing fire fighting equipment to meet the needs of the district.
Aged Housing Reserve	Established to manage funds from aged housing schemes for the upgrade of Council managed aged
Employee Entitlements Reserve	Established to provide for the payment of annual leave, long service leave, personal leave, and grandfathered gratuity scheme entitlements.
Arbuthnott Memorial Scholarship Reserve	To fund the payment of the Arbuthnott Scholarship.
Strategic Planning Studies Reserve	Established to accumulate funds for engaging strategic studies / reports.
Land Development Reserve Fund	To fund the purchase of land for future community purposes.
Vehicle Reserve	To accumulate funds for the acquisition and replacement of Council's vehicle fleet.
Roadworks Reserve	Established to accumulate funds for the construction, renewal and major maintenance of road infrastructure.
Revaluation Reserve	Established to accumulate funds for asset revaluations and rates gross rental valuation - General revaluation.
Central Business District Reserve	To fund future Central Business District projects.
Buildings Reserve	To accumulate funds for the construction, renewal and major maintenance of Council buildings.
Apple Funpark Reserve	To receive donations and to provide for the future capital upgrade and maintenance of equipment and facilities at the Apple Funpark in Collins Street, Donnybrook.
Information Technology Reserve	To accumulate funds for the acquisition and replacement of information technology equipment and software.
Council Election Reserve	Established to accumulate funds for Council postal elections
Park and Reserves Reserve	Established to accumulate funds for the construction, renewal and major maintenance of parks & reserves infrastructure.
Carried Forward Project Reserve	Established to accumulate funds from projects carried into future financial years.



COVID 19 Reserve	To fund initiatives and activities associated with the Shire's response and recovery from the COVID-19 pandemic.
Preston Village Exit Deferred Management Fee Reserve	
Preston Village Reserve Fund Contribution Reserve	To accumulate the Preston Village Reserve Contribution for purposes prescribed within the Residence Contracts.
Minninup Cottages 1-4 Surplus Reserve	To accumulate surplus income of units 1-4 for the purposes of unit maintenance, renewal and upgrades.
Minninup Cottages 5-8 Surplus Reserve	To accumulate surplus income of units 5-8 for purposes prescribed in the Joint Venture Agreement.
Minninup Cottages 9-12 Surplus Reserve	To accumulate surplus income of units 9-12 for purposes prescribed in the Joint Venture Agreement.
Langley Villas 1-6 Surplus Reserve	To accumulate surplus income of units 1-6 for purposes prescribed in the Joint Venture Agreement.
Langley Villas 7-9 Surplus Reserve	To accumulate surplus income of units 7-9 for purposes prescribed in the Joint Venture Agreement.
Minninup Cottages 5-8 Long Term Maintenance Reserve	To accumulate funds for units 5-8 prescribed under the Joint Venture Agreement for the purposes of property maintenance.
Minninup Cottages 9-12 Long Term Maintenance Reserve	To accumulate funds for units 9-12 prescribed under the Joint Venture Agreement for the purposes of property maintenance.
Langley Villas 1-6 Long Term Maintenance Reserve	To accumulate funds for units 1-6 prescribed under the Joint Venture Agreement for the purposes of property maintenance.
Langley Villas 7-9 Long Term Maintenance Reserve	To accumulate funds for units 7-9 prescribed under the Joint Venture Agreement for the purposes of property maintenance.

6	SHIRE OF DONNYBROOK BALINGUP Grant Income												
Donn	- Ora of - O	2022/23	2022/23	Capital Grants	Operating Grant								
COA	Description S1/10/2022	Original	YTD	YTD	YTD								
		Budget	Budget	Actual	Actual								
	General Purpose Funding												
	GRANTS - LGGC FINANCIAL ASSISTANCE GRANTS	-\$332,660	-\$83,165	\$0	-\$98,163								
1031	GRANTS - LGGC LOCAL ROAD GRANT	-\$179,263	-\$44,815	\$0	-\$44,942								
	Subtotal	-\$511,923	-\$127,980	\$0	-\$143,105								
	Law, Order, Public Safety												
1153	GRANTS AWARE PROGRAMME	-\$5,760	-\$1,917	\$0	\$0								
1163	GRANT - SES ESL OPERATING GRANT	-\$19,780	-\$4,945	\$0	-\$4,357								
5123	GRANTS - VBFB ESL OPERATING GRANT	-\$222,255	-\$55,563	\$0	-\$106,023								
6963	GRANTS - BUSHFIRE MITIGATION	-\$162,923	-\$40,730	\$0	\$0								
0765	GRANTS (CAPITAL) - VBFB ESL ASSETS	-\$1,146,785	\$0	\$0	\$0								
	Subtotal	-\$1,557,503	-\$103,155	\$0	-\$110,380								
	Education & Welfare	•											
1693	CARE INCOME - ACFI SUBSIDIES	-\$10,075	-\$3,357	\$0	-\$10,075								
	SOCIALHOUSING ECONOMIC RECOVERY PACKAGE												
	(SHERP) GRANTS PROGRAM WORKSTREAM 2 -												
1223	REFURBISHMENTS	-\$1,433,413	\$0	\$0	\$0								
1220	Subtotal	-\$1,443,488	-\$3.35 7	\$0	-\$10.075								
	Recreation And Culture	<i>+=,</i> ,	70,000		720,000								
0665	GRANT - HERITAGE PROGRAM	-\$9,506	-\$3,165	-\$10,457	\$0								
	GOVT GRANTS - COMMUNITY FACILITIES	-\$5,750,000	\$0	\$0	\$0								
	GRANTS (CAPITAL) LRCI	-\$41,506	-\$13,832	\$0	\$0								
7113	Subtotal	-\$5,801,012	-\$16,997	-\$10,457	\$0								
	Transport	43,001,012	Ģ10,337	710,437	70								
0022	GRANTS - MRD DIRECT GRANTS	-\$172,075	-\$172,074	\$0	-\$187,604								
	GRANTS - BLACK SPOTS	-\$408,923	-\$172,074	-\$189,333	\$0								
	GRANTS - BLACK SPOTS GRANTS - SUNDRY TRANSPORT CONSTRUCTION	-\$408,923	-\$136,293 -\$92,936	-\$189,333 -\$110,000	\$0								
	GRANTS - SONDKY THANSFORT CONSTRUCTION GRANTS - LGGC SPECIAL PROJECTS (BRIDGES)	-\$1,932,686	\$0	\$0	\$0								
	GRANT REVENUE - LRCI	-\$442,200	-\$147,384	\$0	\$0								
	GRANT REVENUE - ERCI	-\$662,777	-\$147,384	-\$264,000	\$0								
3331	GRANTS - REGIONAL ROAD GROUP GRANTS - ROADS TO RECOVERY	-\$370,049	-\$220,902	-\$54,955	\$0								
3331	Subtotal	-\$4,26 7,549	-\$125,557 - \$892,926	-\$54,955 - \$618,288	-\$187,604								
		-34,207,545	-3032,320	-3010,200	-3107,004								
	Economic Services												
0075	GRANTS DROUGHT COMMUNITY FUNDING (CAPITAL) -		ا عام	1-									
0975		\$0	\$0	\$0	\$0								
3413	GRANTS - PROGRAMS	\$0	\$0	\$0	\$0								
	Subtotal =	\$0	\$0	\$0	\$0								
	Grand Totals	-\$13,581,475	-\$1,144,415	-\$628,745	-\$451,163								
	-												
	Total Operating Grants	-\$1,104,790	-\$406,566	\$0	-\$451,163								
	Total Non Operating Grants	-\$12,476,684	-\$737,849	-\$628,745	\$0								
L			,										



SHIRE OF DONNYBROOK BALINGUP INFORMATION ON BORROWINGS 2022/2023 31/10/2022

	Information on Borrowings				Principal	New	Principal	Principal	Interest	Principal	Principal	Interest
					1-Jul-22	Loans	Repayments	Outstanding	Repayments	Repayments	Outstanding	Repayments
							2022/23	2022/23	2022/23	2022/23	2022/23	2022/23
		Loan		Interest			Budget	Budget	Budget	Actual	Actual	Actual
	Purpose/Program	Number	Institution	Rate	\$	\$	\$	\$	\$	\$	\$	\$
	Health											
	Dental Surgery Extensions	74	WATC	5.83%	41,725	0	(13,117)	28,608	(2,244)	(6,464)	35,261	(985)
	Education and welfare											
	Tuia Lodge Fire Suppression System	93	WATC	1.58%	236,405	0	(27,949)	208,456	(3,625)	(13,919)	222,486	(1,174)
	Recreation and culture											
*	Donnybrook Country Club	90	WATC	2.74%	45,596	0	(9,655)	35,941	(1,184)	(4,795)	40,801	(393)
	VC Mitchell Park (Stage 1)	TBA	WATC	TBA	0	3,000,000	(43,919)	2,956,081	(76,380)	0	0	0
	Economic services											
	Collins Street	80	WATC	6.73%	15,262	0	(15,262)	0	(775)	(7,505)	7,757	(62)
				Total	338,988	3,000,000	(109,902)	3,229,086	(84,208)	(32,683)	306,305	(2,614)

All debenture repayments are to be financed by general purpose revenue, with the exception of Self-Supporting Loans which are reimbursed to Council by the relevant community group.

Income - Self Supporting Loans

* Donnybrook Country Club

YTD Actual											
Principal	Interest	Total									
-\$4,795	-\$625	-\$5,420									

SHIRE OF DONNYBROOK BALINGUP

Statement of Financial Activity

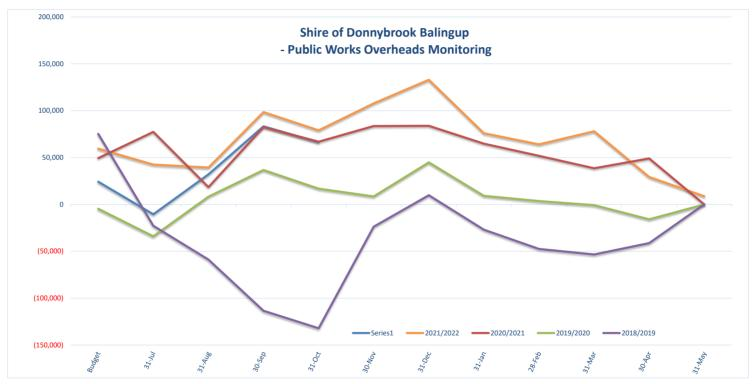
TRUST FUNDS

Funds held at balance date over which the District has no control and which are not included in the financial statements are as follows:

Detail	Balance 1/07/2022 \$	Amounts Received \$	Amounts Paid (\$)	Balance 31/10/2022 \$	
Public Open Space Funds	56,967	0	0	56,967	
	56,967	0	0	56,967	

SHIRE OF DONNYBROOK BALINGUP Public Works Overheads Monitoring 31/10/2022

	51/10/2022													
		Budget	31-Jul	31-Aug	30-Sep	31-Oct	30-Nov	31-Dec	31-Jan	28-Feb	31-Mar	30-Apr	31-May	30-Jun
Account Number	Description	2022/2023 Current Budget \$	YTD Actual	\$	\$	\$	\$	\$	\$	\$	\$	\$	\$	\$
Other Property & Services - Schedule 14														
Public Works Overheads - Expenditure														
То	otal Public Works Overheads - Expenditure	24,276	(10,504)	32,171	83,303	66,348	0	0	0	0	0	0	0	0



SHIRE OF DONNYBROOK BALINGUP

Plant Operation Costs 31/10/2022

		Budget	31-Jul	31-Aug	30-Sep	31-Oct	30-Nov	31-Dec	31-Jan	28-Feb	31-Mar	30-Apr	31-May	30-Jun
Account Number	Description	2022/2023 Current Budget \$	YTD Actual	\$	\$	*	*	\$	\$	\$	\$	\$	\$	\$
Other Property & Services - Schedule 14														
Plant Operation Costs														
То	otal Public Works Overheads - Expenditure	(0)	17,666	(1,269)	12,794	3,909	0	0	0	0	0	0	0	0

